

Environment and Climate Change Scrutiny Committee

Date: Thursday, 8 September 2022

Time: 10.00 am

Venue: Council Antechamber, Level 2, Town Hall Extension

This is a **Revised Agenda** containing revised documents. (Item 5. Manchester Climate Change Partnership Framework 2022 Update and Item 6. Manchester City Council Climate Change Action Plan Annual Report)

Access to the Council Antechamber

Public access to the Council Antechamber is on Level 2 of the Town Hall Extension, using the lift or stairs in the lobby of the Mount Street entrance to the Extension. That lobby can also be reached from the St. Peter's Square entrance and from Library Walk. There is no public access from the Lloyd Street entrances of the Extension.

Filming and broadcast of the meeting

Meetings of the Environment and Climate Change Scrutiny Committee are 'webcast'. These meetings are filmed and broadcast live on the Internet. If you attend this meeting you should be aware that you might be filmed and included in that transmission.

Membership of the Environment and Climate Change Scrutiny Committee

Councillors - Chohan, Doswell, Holt, Hughes, Ilyas, Jeavons, Lyons, Nunney, Razaq, Sheikh, Shilton Godwin (Chair) and Wright

Revised Agenda

5. Manchester Climate Change Partnership Framework 2022 5 - 88 Update

Report of the Manchester Climate Change Agency

A revised copy of the Manchester Climate Change Framework 2022 Update is enclosed

6. Manchester City Council Climate Change Action Plan: Refreshed Climate Change Action Plan 2020-2025 and Annual Report 2021-22

Report of the Deputy Chief Executive and City Treasurer

A revised copy of the Manchester City Council Climate Change Action Plan Annual Report is enclosed.

89 - 124



Lee Walker, Scrutiny Support Officer Tel: 0161 234 3376

Email: lee.walker@manchester.gov.uk

This revised agenda was issued on **Monday 5 September 2022** by the Governance and Scrutiny Support Unit, Manchester City Council, Level 2, Town Hall Extension (Library Walk Elevation), Manchester M60 2LA



MANCHESTER CLIMATE CHANGE FRAMEWORK

(2020-25) | 2022 UPDATE



MANCHESTER CLIMATE CHANGE PARTNERSHIP Produced by MANCHESTER CLIMATE CHANGE AGENCY

Contents

Foreword

Executive Summary

Introduction

Staying within our Carbon Budgets

Buildings

Transport

Renewable energy

Consumption-based emissions

Aviation

Adaptation and Resilience

Health and Wellbeing

Inclusive, zero carbon and climate resilient economy

Ensuring a Just Transition

Financing the Transition

The role of local action

Actions for Residents and Business

Stakeholder Engagement

Next steps

Acknowledgements

FOREWORD

In 2020, the Manchester Climate Change Partnership developed a high-level strategy for the city to focus action that would help deliver on its climate change ambitions.

The Manchester Climate Change Framework 2020-2025 envisioned a green city with walkable neighbourhoods, clean air, good jobs in successful businesses, warm homes and affordable energy, safe cycling routes and a public transport system that works for everyone.

This is the city we are working to create. As a Partnership, we've been part of this work since 2018. As a city we've been doing it for well over a decade and more. Working together to create the green and healthy city that we all want.

Manchester needs to play its full part in limiting the impacts of climate change. It is just as important to ensure our communities can thrive, our businesses can prosper, and we continue to draw people and businesses to the city to share in our success.

After the real challenges of the COVID-19 pandemic and the current 'cost of living' crisis, it is essential that climate action supports measures to make our homes warmer, improve our health and wellbeing, and enable a 'just transition' that supports fairness as we move from a high carbon to a zero carbon economy.

As we reach the mid-point of the Framework's timeline, we have developed an Update to outline the granular actions needed to achieve the city's first milestone of a 50% cut in its direct energy-related emissions. It focuses that work around several action areas – buildings, transport, and renewable energy generation.

The Update has also provided the opportunity for the Partnership to outline new research and initiatives against the other core objectives of the Framework – reducing our indirect emissions, progressing climate adaptation and resilience, improving health and wellbeing, and supporting an inclusive, zero carbon and climate resilient economy.

We know that many members of the Partnership are on track to meet their own climate targets. However, the data outlined in this Update tells us that *Manchester, as a city, is* behind where we need to be. Scientific evidence tells us that the climate is already changing, and we are feeling the effects of increased rainfall and hotter summers locally. The Update gives us different pathways of emissions reduction to stay on track to meet zero carbon by 2038 and the actions we need to take to act now.

Acting now is the right and responsible thing to do. It will also strengthen the appeal of our buildings, investment properties and public spaces as attractive places to work, live, study and visit, both now and in the future. We do not need to compromise the economy to fix the environment. Climate action will drive growth and jobs. In order to remain relevant and commercially viable, we need to be responsible and resilient.

The Update shows that we cannot simply pick one or two key issues for effective climate action. To get back on track we need to address *all the areas of action identified*.

Manchester Climate Change Agency will continue to report on the city's progress towards our zero carbon target date of 2038 and its carbon budget for the Partnership and Manchester, as it has done for a number for years, and we will identify those further actions as are required by the evidence.

This is not the end of this process - it's a call for wider and deeper collaborative action to do things differently, to do it faster and to move forward on climate action together.

This Update sets out how we will work in partnership with our stakeholders to accelerate action and develop new solutions to tackle climate change. We must build back better and fairer, making sure no one is left behind. We invite you to work with us as we adapt so that our society can flourish for decades to come.

Mike Wilton, Chair of the Manchester Climate Change Partnership and the members of the Manchester Climate Change Partnership:

- Age Friendly Manchester
- Arup
- Bruntwood
- Creative Concern
- Deloitte
- Electricity North West Ltd
- Greater Manchester Arts Sustainability Team
- Manchester Airports Group
- Manchester City Council
- Manchester Metropolitan University
- Manchester Health and Wellbeing Board
- Manchester Climate Change Youth Board
- Manchester Housing Providers Partnership
- Manchester City Football Club
- Our Faith Our Planet
- The Carbon Literacy Trust
- The Hut Group (THG)
- The University of Manchester
- Wates Construction Group Ltd



EXECUTIVE SUMMARY

The aim of Manchester's Climate Change Framework 2020-25 (the Framework¹) is that:

Manchester will play its full part in limiting the impacts of climate change and create a healthy, green, socially just city where everyone can thrive

Its vision is for:

A green city with walkable neighbourhoods, clean air, good jobs in successful businesses, warm homes and affordable energy, safe cycling routes and a public transport system that works for everyone.

The Framework used a science-based targets approach to set a **zero carbon date** of 2038 and a **carbon budget** of 15m tCO2 for the period 2018-2100 for the city.

It set **four headline objectives**: staying within our carbon budgets; climate adaptation and resilience; health and wellbeing; and inclusive, zero carbon and climate resilient economy; and identified **six priority areas for action**: buildings (existing and new); renewable energy; transport and flying; food; the things we buy and throw away; and green infrastructure and nature-based solutions.

The purpose of this 2022 Update to the Framework is to:

- Present the findings of detailed modelling done to identify granular targets for reducing the city's direct emissions by 50%, to help the city stay within its carbon budget.
- Provide an overview of ongoing work carried out in support of the Framework's other headline objectives, notably on adaptation to climate change.
- Recommend specific actions for delivery at local, regional, and national level by government and the wider public sector, private companies and third sector organisations, and communities and individuals, that will support our transition to a zero carbon and climate resilient city.

The city's direct emissions

Our carbon budget relates to our direct emissions. These are defined by the Tyndall Centre as carbon dioxide emissions from our energy system, i.e., the gas, electricity and liquid fuels used to power and heat our homes and businesses and to transport us around the city.

Manchester has not been reducing its direct emissions by the targeted 13% per year and so we are not currently on track to stay within our carbon budget and are at risk of missing our first milestone: to reduce the city's direct emissions by 50% by 2025.

This Update unpacks the sources of our current direct emissions to clarify where we need to focus our efforts to get back on track. It shows that buildings (including industrial processes) are responsible for 76% of our direct emissions and ground transport for 24%.

It then sets out in granular detail the scale of action needed to reduce our direct emissions from buildings and transport by 50%, and the scale of increase in renewable energy generation needed to support this, using an evidence base² provided by the Anthesis SCATTER³ model.

_

¹ 2022 Update to Manchester's Climate Change Framework | Manchester Climate Change

² 2022 Update to Manchester's Climate Change Framework | Manchester Climate Change

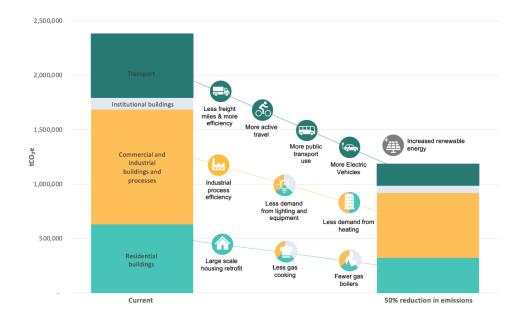
³ SCATTER: Emissions Reporting Tool for Local Authorities - Anthesis Group

Scale of action needed to reduce direct emissions by 50%:

Modelling by SCATTER indicates the following scale of action is needed to halve the city's direct emissions:

- Over 84,000 homes to be retrofitted
- 21% reduction in energy demand from domestic heating and hot water
- 31% reduction in energy demand from domestic appliances and lighting
- 39% of homes to switch off gas heating to electric heat pumps
- 61% reduction in overall energy demand from commercial premises
- 45% reduction in overall energy demand from institutional buildings
- 58% reduction in overall energy demand from industrial buildings and processes
- 100% of new houses must meet best practice zero carbon standards
- 30% reduction in overall distance travelled
- 20% of journeys to be made by active travel walking / wheeling or cycling
- 20% of journeys to be made by public transport
- 80% of remaining passenger miles that are by cars, vans and motorbikes need to be in electric or hybrid electric vehicles
- 9% reduction in freight mileage and 71% increase in freight fuel efficiency
- Access to 1,500 MW of energy from renewable sources:
 - 590 MW from small-scale solar photovoltaics
 - 600 MW from large solar photovoltaics
 - 310 MW from large-scale offshore wind
 - 15 MW from local onshore wind
 - 9 MW from large-scale onshore wind

Graph 1 summarises these targets in a simple graphic.



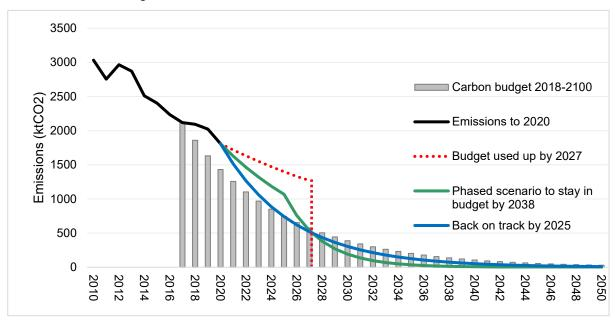
CO2e savings

On meeting all the above targets, SCATTER estimates that our annual direct emissions will reduce by ~900k tCO2, equating to a 50% reduction from the city's 2020 baseline.

SCATTER estimates the cumulative CO2e savings, based on a delivery timeline to 2030, which Manchester can accelerate, will be **4.7m tCO2e**.

Staying within our carbon budget

Given the divergence from our original pathway, graph 2 sets out two scenarios for the city to remain within its carbon budget and reach zero carbon by 2038. It does not identify a preferred scenario, rather, illustrates that an increased scale and urgency of action is needed to meet our goals.



Consumption-based emissions

The city's indirect, or consumption-based, emissions are those that occur from the services and goods we buy, use, and ultimately dispose of. Whilst they are not included within our carbon budget, indirect emissions are important as they are commonly 60% larger than direct emissions and so contribute to the city's overall climate impact.

Chapter 3.4 provides an overview of research by the University of Manchester to help the city understand its indirect emissions – it estimates the city's footprint was over 3m tCO2e in 2019; and identifies sectoral hotspots for us to focus on for maximum impact, including construction, food and drink, waste, and wastewater.

Chapter 3.5 presents a new agreement reached by members of Manchester's Climate Change Partnership (MCCP), with support from its Zero Carbon Advisory Group, which notes the importance of tackling aviation emissions through national policy to avoid displacement of emissions from one UK airport to another, and of international industrial collaboration to deliver the technologies and processes needed for zero emission flights.

Adaptation and resilience

While bold action on climate change mitigation (reducing our emissions) is vital, the global and local climate is already changing, and many climate impacts are already 'locked in'⁴ and deemed irreversible even under the most ambitious emissions reduction scenarios.

Chapter 4 provides an overview of work by Manchester Metropolitan University and MCCP's Adaptation and Resilience Advisory Group to help the city assess its vulnerability to climate risk, define the characteristics of a climate resilient city, and establish principles to guide both ambition and practical action, including how green infrastructure and nature-based solutions can support these efforts.

_

⁴ https://gca.org/wp-content/uploads/2021/09/Communique High-Level-Dialogue.pdf

Health and wellbeing

The actions we need to take to reduce our emissions and adapt the city to climate change also have the potential to improve the health and wellbeing of Manchester's residents. Conversely, actions that improve our health and wellbeing can also help to tackle the climate crisis.

Chapter 5 presents a summary of work by MCCP's new Health and Wellbeing Advisory Group and Manchester's Marmot Taskforce on the link between health inequalities and climate change, including creation of a tailored action plan, and the need for indicators to track climate and health.

Inclusive, zero carbon and climate resilient economy

Meeting our goals on climate action can also help Manchester to establish a more inclusive economy where everyone can benefit from playing an active role in decarbonising and adapting the city to the changing climate.

Chapter 6 provides an overview of activity underway to build demand for, and increase supply of, green skills into make sure that local businesses and residents can make the most of the new opportunities that the shift to a zero carbon city offers.

Co-benefits of climate action

The systemic transitions required to tackle the climate crisis within cities are complex and interlinking. This creates significant challenges in delivery but also means that action to tackle the climate crisis can help us address other priority issues including fuel poverty, food poverty, health inequalities, skills development, and jobs growth.

Throughout this Update, the co-benefits of climate action are highlighted and categorised by their potential to help us reduce our carbon emissions; boost our adaptive capacity; improve the health and wellbeing our communities; and increase the inclusivity, productivity, and sustainability of our economy.

Challenges, enablers and examples of good practice

The transition to a zero carbon, climate resilient city presents significant economic, technical, institutional, societal, and regulatory challenges. This Update highlights a selection of these to provide context to the topics covered and the actions being recommended.

It also highlights where policies at local, regional, and national level are incentivising and enabling actions of a similar type and magnitude to reinforce the feasibility and credibility of the actions being recommended.

Finally, to illustrate that climate action is possible, the Update signposts examples of good practice from within Manchester, the wider city region and across the UK.

Ensuring a just transition

Ensuring that all of Manchester's residents are protected from the impact of climate change, that actions to help the transition to a zero carbon and climate resilient city do not have a negative impact on the most vulnerable people, and that the costs of change do not fall unevenly on those that are least able to afford them, is a constant theme throughout this Update.

The recommended actions have been developed with this in mind and the cost of living crisis is recognised as a key challenge in chapter 7.

Financing the transition

The cost of the transition to a zero carbon and climate-resilient city, is significant. The Local Area Energy Plan for Manchester⁵ estimates the cost to decarbonise the city's energy system is over £13bn (£4 billion by 2030).

This level of capital investment is beyond the reach of public finances and so private finance is critical to our success. The scale of private funds available is sufficient to support substantial activity, however, new approaches must be developed to unlock this resource.

Chapter 8 summarises the challenges and developing climate measures at sufficient scale, volume, and predictability to attract the patient capital investment needed to accelerate progress and achieve the ambitious climate change targets that Manchester has set.

Recommended Actions

To achieve our climate goals, action needs to be taken urgently and by everyone – by government at local and national level, by institutions and organisations in the public, private and voluntary sector, and by residents and communities across the city.

This Update has co-designed over **175 recommended actions** organised into four categories according to where there is agency to act; that is, where there is direct control to deliver, affect or influence the required change or outcome:

- To be delivered locally, where direct control lies in Manchester
- To work on at city-region level, with Greater Manchester partners
- To advocate for national government to do
- To do differently, where there are opportunities to innovate

These actions can be summarised as follows:

We need to **retrofit existing buildings** – our homes, institutions, industrial and commercial premises – to make them more energy efficient; they need to be better insulated, rely less on gas for heating, and use more efficient appliances and equipment.

We need to construct **new buildings** to high and rising standards of low carbon performance, covering operational and embodied energy, which ensures we do not add to the future cost of decarbonisation.

We need to **travel less** and **change the way we travel**, ensuring we chose the right mix of transport for each journey, prioritising active travel and public transport, particularly for short trips.

We need to rapidly reduce our dependency on fossil fuels and **deploy electric vehicles** at scale for both public and private transport.

We need to see a **rapid shift away from fossil fuels** to electricity for heating, transport, and industry. To support this, we need to **increase renewable energy generation**, both locally and at national level.

This needs to be coupled with a **step change in energy efficiency** across all sectors, and increased adoption of **smart grid** technologies and **local storage** to balance energy supply and demand for maximum efficiency.

We need to continue to explore the **role of hydrogen in our future energy mix**, including to support decarbonisation of industry, transport, and heating.

We need to **produce goods and services more sustainably**, moving to a circular economy, alongside becoming more **sustainable consumers**.

⁵ https://gmgreencity.com/resource library/manchester-local-area-energy-plan/

We need to halve our **consumption-based emissions by 2030**, before halving them once again by 2036.

We need to **reduce waste**, including unnecessary **food waste**, and manage unavoidable waste as sustainably as possible, maximising reusing and recycling.

We need to work collaboratively across the aviation industry, with other core cities, national government, and international partners to ensure **aviation emissions** are reduced in line with the Paris Agreement.

We need to **understand our exposure to climate change risk** and make detailed plans that support all our residents, and all parts of our city, its economy and natural environment to adapt.

This includes prioritising action to ensure our **critical infrastructure is resilient** to climate change and ensuring our **most vulnerable communities are protected**.

We need to monitor the **impact of climate change on health and wellbeing** and target policies and measures that improve outcomes for both.

We need to **create demand for green skills** and provide the right training and qualifications to enable employers and residents to capture the new opportunities of the green economy.

We need to ensure all the investments we make are low carbon and resilient to climate change and we need to **develop innovative models to unlock private investment** into both climate mitigation and adaptation.

Key messages

Urgent action is needed to **reduce direct emissions** from our buildings and ground transport, and to increase renewable energy generation, if Manchester is to stay within its carbon budget.

Decisive action is needed to assess the city's vulnerability to climate change and to ensure we are adapting our infrastructure, buildings, economy, and residents to **be resilient to a changing climate**.

Everyone has a role to play – individuals, organisations, local and national government – and there is a great deal we have the power to achieve locally, if we **work collaboratively**.

The cost of transitioning to a zero carbon, climate resilient city cannot be borne solely by the public purse, so we need to find innovative ways to **unlock private finance investment**.

Tackling the climate crisis brings opportunities to **deliver wider strategic ambitions**, including improving people's health, reducing fuel and food poverty, creating new jobs and economic growth, and delivering a greener city for everyone.

Next steps

This Update is a call to action for everyone in Manchester. MCCP will champion delivery of the recommendations set out, but everyone needs to increase the pace and scale of their own activity, and reach out to support and collaborate with others, if we are to succeed in achieving the city's ambitions.

To support the prioritisation of effort, in particular for reducing direct emissions, MCCP has asked Manchester Climate Change Agency (MCCA) to assess the comparative impact of the recommended actions, building on the insights already provided by the detailed emissions baseline and 50% reduction targets in this Update.

MCCP has also asked MCCA to develop options for tracking the city's progress towards its zero carbon and climate resilient goals, in a way that enhances the existing Annual Reports. MCCP members and its independent Advisory Groups will support all these activities.

INTRODUCTION

Manchester's Climate Change Framework 2020-25 (the Framework)

The aim of the Framework⁶ is that:

Manchester will play its full part in limiting the impacts of climate change and create a healthy, green, socially just city where everyone can thrive

Its vision is for:

A green city with walkable neighbourhoods, clean air, good jobs in successful businesses, warm homes and affordable energy, safe cycling routes and a public transport system that works for everyone.

The Framework used a science-based targets approach to set a zero carbon date of 2038 and a carbon budget for direct emissions of 15m tCO2 for the period 2018-2100 for the city.

The definition of zero carbon used in the Framework is based on the Tyndall Centre's recommendation and is the point beyond which Manchester's average annual carbon emissions are 97% lower than 1990 levels⁷. This includes carbon dioxide emissions from the energy system only, i.e., the gas, electricity and liquid fuels used to power and heat our homes and businesses and to transport us around the city, described as direct emissions.

The Framework set four headline objectives:

- Staying within our carbon budgets this includes taking action to reduce our direct emissions, but also recognises the need to tackle our indirect emissions (from the things we consume, and which generate greenhouse gases through their production, transportation, and disposal) and aviation emissions.
- Climate adaptation and resilience adapting the city's buildings, infrastructure and natural environment to the changing climate and increasing the climate resilience of our residents and organisations.
- **Health and wellbeing** improving the health and wellbeing of everyone in Manchester through actions that also contribute to our objectives for emissions reduction and climate adaptation.
- Inclusive, zero carbon and climate resilient economy ensuring we have an economy where everyone can play an active role in decarbonising and adapting the city to the changing climate.

It also identified six priority areas for action:

- Buildings (existing and new)
- Renewable energy
- Transport and flying
- Food
- The things we buy and throw away
- Green infrastructure and nature-based solutions

Manchester Climate Change Partnership (MCCP)

MCCP was established in 2018 and brings together organisations from across the city's public, private, community, faith, health, culture, and academic sectors that share the

⁶ Manchester Climate Change Framework 2020-25 | Manchester Climate Change

⁷ https://www.manchesterclimate.com/sites/default/files/POFP%20Proposal%20to%20MCC%2016.10.2018 0.pdf

common goal of helping Manchester to limit its greenhouse gas emissions and build resilience to a changing climate.

Its aim is to work with the Manchester Climate Change Agency (MCCA), Manchester communities and other relevant partners to ensure the city develops and successfully implements a climate change strategy aligned with the latest science and built on the views of city stakeholders.

Its objectives are to work with MCCA and other partners to: ensure the city maintains climate targets aligned to the Paris Agreement; has a robust strategy and implementation plan to meet those targets; champions the delivery of effective climate action across sectors; engages and influences stakeholders and communities to act; provides evidence based reporting on the city's progress towards its climate targets and objectives; and helps to establish Manchester as a world class city for action on climate change.

In line with these objectives, Manchester's Climate Change Framework (and this 2022 Update) comes from Manchester's Climate Change Partnership, as produced by Manchester Climate Change Agency, and provides an independent, science-based plan with targets for the city to play its full part in tackling the climate crisis in a just and equitable way.

Purpose of the 2022 Update

The purpose of this Update is to:

- Provide an overview of work carried out since publication of the Framework in 2020 on the objectives for Adaption and Resilience, Health and Wellbeing, and Inclusive Economy.
- Set granular targets for reducing our direct emissions to help the city stay within its agreed carbon budget.
- Identify detailed and specific actions for all of us to deliver in order that we may successfully achieve our ambition to become a thriving, resilient, zero carbon city.

The Update is not changing the zero carbon date of 2038, the carbon budget of 15m tCO2, or the Framework's headline objectives and priority areas.

Manchester is not currently on track to stay within its carbon budget. We have not been reducing our direct emissions by 13% per year as targeted and are at risk of missing the city's first milestone: to reduce our direct emissions by 50% by 2025.

This Update sets out in more granular detail the **scale of action needed to reduce our direct emissions by 50%** using an evidence base⁸ provided by the SCATTER⁹ model developed by Anthesis.

Alongside these targets, the Update presents **detailed, specific recommended actions**, co-created with a wide range of stakeholders, that focus on where there is agency to act; that is, where there is direct control to deliver, affect or influence the required level of emissions reductions.

Four categories have been identified for the recommended actions:

- To be delivered locally, where direct control lies in Manchester
- To work on at city-region level, with Greater Manchester partners
- To advocate for national government to do
- To do differently, where there are opportunities to innovate

The Update also shows the impact that our performance to date is having, and could have, on our overall carbon budget. It sets out a series of scenarios for the city – **different**

٥

⁸ 2022 Update to Manchester's Climate Change Framework | Manchester Climate Change

⁹ SCATTER: Emissions Reporting Tool for Local Authorities - Anthesis Group

pathways of emissions reductions – to show what needs to be done to stay within our carbon budget by 2038.

All of this is in line with commitments made in the original Framework, and with the objectives of the MCCP – to ensure the city has a robust strategy, targets, and plan, aligned to the latest science, policy, and technology development, to enable us to play our full part in tackling the climate crisis.

Across this Update, we have highlighted:

- **Policy drivers and enablers** where other local or national policy and initiatives are pushing for a similar type and scale of action.
- Challenges of implementation based on research in the relevant sector and local consultations to ensure common barriers are understood.
- **Co-benefits of climate action** highlighting the wider positive impacts that reducing our emissions and building resilience to climate change can deliver.
- **Examples of good practice** illustrating some of the positive action being taken across the city to tackle the climate crisis.
- Recommended actions specific steps that have been developed in collaboration
 with a range of stakeholders and that can be taken locally, at city region level, and
 nationally to help achieve the targets.

Key messages

Urgent action is needed to **reduce direct emissions** from our buildings and ground transport, and to increase renewable energy generation, if Manchester is to stay within its carbon budget.

Decisive action is needed to assess the city's vulnerability to climate change and to ensure we are adapting our infrastructure, buildings, economy, and residents to **be resilient to a changing climate**.

Everyone has a role to play – individuals, organisations, local and national government – and there is a great deal we have the power to achieve locally, if we **work collaboratively**.

The cost of transitioning to zero carbon cannot be borne solely by the public purse, so we need to find innovative ways to **unlock private finance investment**.

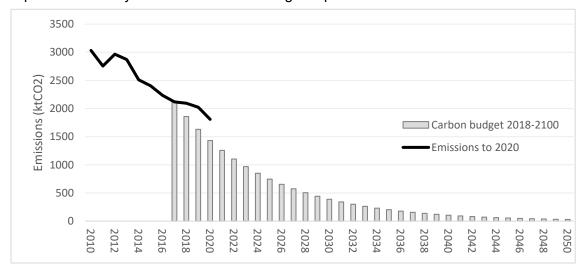
Moving to a low carbon and climate resilient city brings opportunities to **deliver wider strategic ambitions**, including improving people's health, reducing fuel and food poverty, creating new jobs and economic growth, and delivering a greener city for everyone.

STAYING WITHIN OUR CARBON BUDGETS

Manchester's Climate Change Framework (2020-2025) sets a science-based target for the city to reach zero carbon by 2038 and a carbon budget for direct emissions of 15m tCO2 for the period 2018-2100. The first milestone in the Framework is for the city to reduce its direct emissions by 50% by 2025.

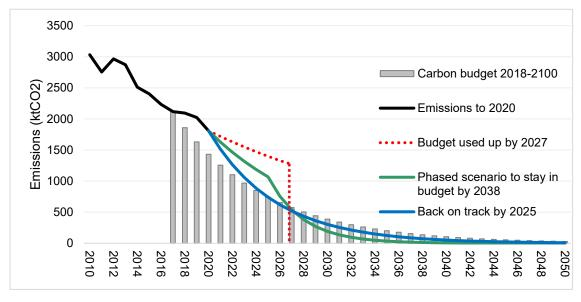
Direct emissions are sometimes described as territorial emissions and include emissions from our buildings and from ground transport inside the city.

Graph 3 shows Manchester's carbon budget (vertical bars) and our actual emissions to 2020 (descending line). The gap between the line and the bars indicates we are not on track to hit our first milestone which puts staying within our carbon budget to 2038 at risk. This has been reported in the city's Annual Climate Change Reports¹⁰.



Scenarios for staying within our carbon budget

Graph 4 sets out two scenarios for the city to remain within its carbon budget. It does not identify a preferred scenario, rather, it illustrates the urgency with which we need to act, and the scale of action needed to stay within our carbon budget between now and 2038. It also illustrates what happens to our carbon budget if we fail to take urgent action at scale.



¹⁰ How are we doing? | Manchester Climate Change

_

The smoothly descending **blue line** gets the city back on track to meet the 50% reduction target for direct emissions by 2025.

It requires immediate, large-scale action and investment to deliver a 16% per annum (pa) reduction in direct emissions every year until 2038. It also requires that we make up the expected shortfall to this target during 2020 and 2021 which will be confirmed in future Annual Reports once data is released by UK government. This is a higher annual reduction rate than originally proposed (13%) and much higher than the average achieved prepandemic (under 5% pa).

The staggered green line ensures the city stays within its carbon budget to 2038 via a phased approach to emissions reductions.

It recognises the challenges associated with immediately and retroactively upscaling action to the high level required in the blue line scenario, and so identifies a first phase to 2025 that requires a 10% pa reduction in direct emissions - still a high expectation compared to prepandemic averages - to provide time for the city to intensify its efforts to develop the projects, financial investment and delivery systems needed in phase two. Phase two requires a much steeper reduction in direct emissions of 29% pa, every year to 2038.

The dotted red line shows we will use up our carbon budget by 2027 if we continue to reduce our direct emissions at just above the average rate the city was achieving pre pandemic (5% pa).

This Update is not advocating for the city to adopt either the blue or green trajectory, it is highlighting the risk to the carbon budget if we continue to decarbonise at our current average rate and illustrating that there are multiple ways for the city to remain within its carbon budget to 2038 - all of which require significant, urgent action from all sectors at a scale we have not achieved before.

Scale of action required to reduce direct emissions by 50%

Chapters 3.1, 3.2, and 3.3 of this Update identify the scale of action needed to achieve a 50% reduction in our direct emissions.

These granular targets have been defined by the SCATTER¹¹ model using an emissions baseline equivalent to that reported in the city's 2020 Annual Report¹² and identify actions that will deliver 900k tCO2 of annual savings when achieved, i.e., a 50% reduction in direct emissions.

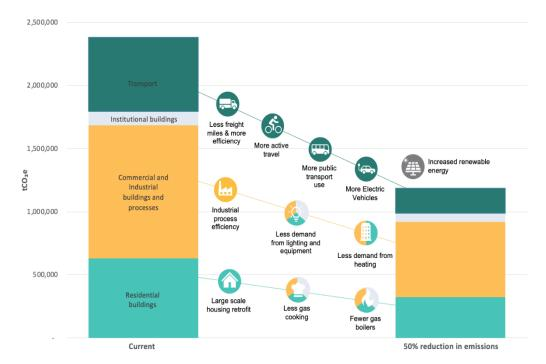
They apply to new and existing buildings and ground transport¹³, as these are the sources of our direct emissions, and to renewable energy generation as this will be needed to support electrification of our buildings and ground transport. They are accompanied by an estimation of the CO2e savings that will be delivered if the targets are met - showing how each action contributes to the overall emissions reductions required.

Graph 5 summarises this visually.

¹¹ SCATTER (scattercities.com)

¹² Mcr Climate Change Annual Report 2020 Single Pages.pdf (manchesterclimate.com)

¹³ Ground transport includes cars, HGV's, buses, coaches, vans, motorbikes, trams, and trains



The left-hand column shows our current direct emissions and how they are split between ground transport and buildings.

Buildings are disaggregated into institutional¹⁴, commercial and industrial¹⁵, and domestic buildings.

The right-hand column shows how each of these categories needs to shrink so that collectively the city's direct emissions reduce by 50%.

The 'zip wires' between the two columns highlight the key actions needed to achieve the required reduction in direct emissions.

-

¹⁴ Institutional buildings include schools, hospitals, government offices, street lighting, and other public facilities

¹⁵ Commercial and industrial buildings include direct emissions from industrial processes

Buildings

Current emissions

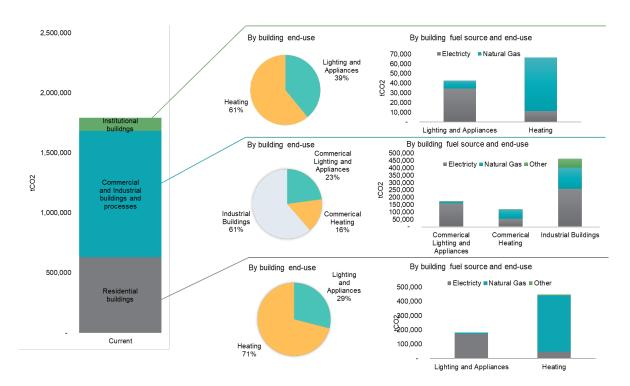
Modelling by SCATTER shows the built environment is responsible for 76% of Manchester's direct emissions. Graph 6 below shows how these emissions are broken down.

On the left, the graph shows emissions by building type – split into institutional, commercial/industrial, and residential buildings.

Each of these building types is then broken down to show emissions by end-use in the building: pie charts show, for example, whether emissions come from lighting and appliances or from heating.

Finally, the data is broken down further to show emissions by the mix of fuel used: bar charts show, for example, where emissions from heating come from gas or electricity.

A key observation from this graph is that we are too reliant on gas for heating, across all of our building types.



Institutional buildings

Institutional buildings are public buildings such as schools, hospitals, government offices, highway street lighting, and other public facilities.

- 4% of Manchester's total carbon emissions are from institutional buildings
 - 61% of institutional emissions are from space heating and hot water
 - o 89% of heating is powered by gas and 11% by electricity
 - o 39% of emissions are from lighting and appliances

Commercial buildings

Commercial premises are buildings that serve the public including restaurants, offices, hotels, retail stores.

• 12% of Manchester's total carbon emissions are from commercial buildings

- 48% of commercial emissions are from space heating and hot water
- 67% of heating powered by gas and 32% by electricity
- o 52% of emissions are from lighting and appliances

Industrial buildings

Industrial buildings include all types of manufacturing, processing, and logistics operations and also the industrial process contained within them. It also includes the energy used to transport and treat waste and waste water.

- 34% of Manchester's total carbon emissions are from industrial buildings (19% from industrial buildings and facilities and 15% from industrial processes including the energy used in waste and wastewater treatment)
 - o 61% of industrial emissions are associated with the buildings
 - 41% powered by gas, 42% electric and 17% petroleum products
 - 39% of industrial emissions come from industrial processes
 - 79% of that is from general manufacturing operations

Domestic buildings

As of 31st March 2020, Manchester has over 234,000 domestic properties ¹⁶, housing more than 586,000 residents ¹⁷. The mix of buildings is 39% flats, 34% terraced houses, 24% semi-detached, and 3% other.

- 26% of Manchester's total carbon emissions are from domestic buildings
 - o 71% of domestic carbon emissions are from space heating and hot water
 - 92% of domestic heating is powered by gas, 6% by electricity and the remaining by other sources (coal and petroleum)
 - o 29% of domestic carbon emissions are from electric lighting and appliances

The ownership of Manchester homes can be split into three categories: 33% owned by their occupants, 39% privately rented and 28% socially rented (7% above national average).

The UK Green Building Council (UKGBC) says that 80% of the homes we will occupy in 2050 are already built¹⁸. Over half (58%) of Manchester's homes are energy inefficient with an Energy Performance Rating (EPC) of D – G¹⁹ and so are costly to heat, will need to be retrofitted, and are failing to deliver health and comfort to inhabitants²⁰.

In 2019, 20% of Manchester's households were fuel poor, more than the English average²¹. Each year, these residents would have to spend £223 more on their energy to keep warm than a household that is not in fuel poverty²².

As Manchester grows, it is set to build over 56,000 new homes between 2021-2037²³; a significant increase that needs to be done in a way that does not add to our building emissions or to the cost of housing retrofit.

¹⁶ Housing data | Housing data | Manchester City Council

¹⁷ Manchester's population, ethnicity and migration | Population | Manchester City Council

¹⁸ Climate change - UKGBC - UK Green Building Council

¹⁹ Energy Performance of Buildings Certificates (EPC) in England and Wales 2008 to March 2022

²⁰ https://www.theade.co.uk/assets/docs/resources/Energising Greater Manchester 050718v2.pdf

https://www.gov.uk/government/statistics/sub-regional-fuel-poverty-2021

²²https://assets.publishing.service.gov.uk/government/uploads/system/uploads/attachment_data/file/1056777/ann_ual-fuel-poverty-statistics-lilee-report-2022-2020-data.pdf

https://www.greatermanchester-ca.gov.uk/what-we-do/planning-and-housing/places-for-everyone/

In order to reach zero carbon

We need to **retrofit existing buildings** – our homes, institutions, industrial and commercial premises – to make them more energy efficient; they need to be better insulated, rely less on gas for heating, and use more efficient appliances and equipment.

We need to construct **new buildings** to high and rising standards of low carbon performance, covering operational and embodied energy, which ensures we do not add to the future cost of decarbonisation.

Scale of action needed to reduce emissions by 50%:

Modelling by SCATTER indicates the following scale of action is needed.

Domestic buildings

- Over 84,000 homes to be retrofitted
 - 21% reduction in energy demand from domestic heating and hot water
 - 31% reduction in energy demand from domestic appliances and lighting
 - 39% of homes to switch off gas heating and install electric heat pumps

Commercial buildings

- 61% reduction in overall energy demand from commercial premises, including:
 - 17% reduction for heating, cooling and hot water
 - 33% reduction in gas use for space heating, cooling, and hot water
 - 74% reduction for lighting, appliances, equipment and catering

Institutional buildings

- 45% reduction in overall energy demand from institutional buildings
 - 37% reduction for heating, cooling and hot water
 - 63% reduction for lighting, appliances, equipment and catering

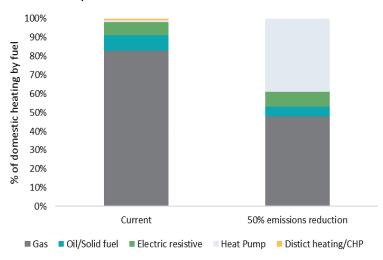
Industrial buildings

- 58% reduction in overall energy demand from industrial buildings and processes
 - 55% reduction for buildings and facilities including heating, cooling, hot water, lighting, and appliances
 - 63% reduction from industrial processes²⁴

New buildings

• 100% of new houses must meet best practice zero carbon standards.

Graph 7 shows how the heating of our homes needs to change to deliver a 50% reduction in direct emissions; the key message being we need to shift off gas to electrified heating, primarily via adoption of air source or ground source heat pumps. In addition, 20% of nondomestic heating systems need to be district heating.



²⁴ Fugitive emissions are excluded from this data

_

CO2e savings and costs

SCATTER estimates the cumulative CO2e savings from delivering all the above targets is **3.4m tCO2e** compared to a 'business as usual' case.

The timeframe applied by SCATTER in this calculation is to 2030, but Manchester can choose to act faster than this.

Other policy drivers and enablers

Whilst this Update is setting ambitious targets for action, there are a range of related policies at local, regional, and national level that are driving and enabling change of a similar magnitude and pace, including:

- Manchester's Local Area Energy Plan²⁵ echoes the need for building retrofit at scale, targeting 100,000 homes and 180,000 heat pumps to be deployed by 2038.
- Manchester's Housing Strategy 2022-32 commits that 50% of affordable homes built by 2025 will be low or zero carbon and a retrofit programme will be developed for all housing in the city.²⁶
- Greater Manchester Combined Authority's (GMCA) 'retrofit GM'²⁷ headline objective is to retrofit 61,000 domestic properties a year, and for all non-domestic buildings to reach an average of Energy Performance Certificate rating of C or Display Energy Certificate B by 2030.
- From April 2018, homes that are privately rented are subject to minimum energy efficiency standards and those with F and G ratings will have to improve²⁸.
- The Committee on Climate Change (CCC) says that 19 million heat pumps need to be installed by 2050²⁹.
- Manchester's Climate Change Partnership's (MCCP) Roadmap to Net Zero Carbon New Buildings³⁰ sets targets for operational and embodied carbon emissions, in line with the objective to shift all new builds to zero carbon from 2023 onwards, as articulated in the original Framework.
- GMCA have a goal for all new developments to be net zero carbon by 2028³¹.
- The UKGBC have set out a pathway to net zero for the UK built environment³² which includes a budget for operational and embodied carbon relating to the construction, operation, and demolition of buildings and infrastructure.
- The increased cost of building to zero carbon standards is calculated to be 6.2% for offices and 3.5% for residential properties³³ and, if considered over the whole life of

²⁵ Manchester Local Area Energy Plan - GM Green City

https://www.manchester.gov.uk/downloads/download/7463/manchester housing strategy 2022-2032

https://www.greatermanchester-ca.gov.uk/media/6018/retrofitgm.pdf

²⁸ https://www.gov.uk/guidance/domestic-private-rented-property-minimum-energy-efficiency-standard-landlord-guidance

https://www.theccc.org.uk/wp-content/uploads/2019/05/Net-Zero-Technical-report-CCC.pdf

³⁰ Manchester Climate Change Partnership adopts and endorses a Roadmap to Net Zero Carbon New Buildings in Manchester | Manchester Climate Change

 $[\]frac{\text{31 https://www.greatermanchester-ca.gov.uk/news/greater-manchester-calls-on-government-not-to-cap-climate-ambition-for-new-homes/}{}$

³² https://www.ukgbc.org/wp-content/uploads/2021/11/UKGBC-Whole-Life-Carbon-Roadmap-A-Pathway-to-Net-Zero.pdf

³³ https://ukgbc.s3.eu-west-2.amazonaws.com/wp-content/uploads/2020/09/05144623/Executive-Summary - Building-the-Case-for-Net-Zero.pdf

- the building, can likely be offset by increased rental premiums, lower tenancy void periods, lower offsetting costs, and lower operating/ lifecycle costs³⁴.
- The cost of retrofitting a new build is 3-5 times higher³⁵ than ensuring it meets stretching zero carbon standards at the point of design and construction.
- The UKGBC³⁶ show the importance of including offset payments within the capital cost appraisal for new buildings. Carbon prices will only increase over the next decade, and this will impact the absolute values of buildings.

Challenges

There are significant economic, technical, institutional, societal, and regulatory challenges in decarbonising our buildings, including:

- National and local policy is not currently driving change at the pace and scale required, either in retrofit or new build standards.
- There are competing priorities for policy makers, for example balancing the demand for more housing with the need to increase zero carbon standards in new builds.
- The capital cost of retrofit, lack of grant funding and an under-developed supply chain are discouraging property owners to retrofit.
- For air source heat pumps to be a viable alternative to gas for domestic heating, insulation levels must be improved first.
- The hassle costs, whether perceived or actual, of carrying out major building works like insulation and heating upgrades can discourage and delay action.
- There are limited market signals to stimulate supply chain growth and the provision of skills development, further restricting capacity for action at scale.
- The absence of standardised energy efficiency disclosure makes it difficult to track progress at city scale.
- The UK has one of the highest ratios of gas to electricity across Europe, sometimes known as a 'spark gap', with the price of electricity being close to four times that of gas per kWh³⁷. This is due in a large part to the taxation on electricity and, according to OFGEM, the environmental and social obligation costs are over 20% of an electricity bill, ³⁸ compared to less than 2% for gas.³⁹

Co-benefits of action

The systemic transitions required within cities to tackle the climate crisis are complex and interlinking. This creates challenges but also means that action to reduce our carbon emissions can deliver additional benefits to the adaptive capacity of our cities, the health and wellbeing our communities, and the inclusivity and sustainability of our economy.

Adaptation and resilience

³⁴ https://www.jll.co.uk/content/dam/jll-

com/documents/pdf/research/Sustainability%20and%20Value%20in%20the%20Regions%20-%20Final%20Report.pdf

³⁵ https://www.theccc.org.uk/wp-content/uploads/2019/07/The-costs-and-benefits-of-tighter-standards-for-new-buildings-Currie-Brown-and-AECOM.pdf

³⁶ https://ukgbc.s3.eu-west-2.amazonaws.com/wp-content/uploads/2020/09/05144621/Building-the-Case-for-Net-Zero UKGBC.pdf

³⁷https://www.ehpa.org/fileadmin/red/09. Events/2019 Events/Market and Statistic Webinar 2019/20190624 - EHPA Webinar outlook 2019 - Thomas Nowak.pdf

³⁸ https://www.ofgem.gov.uk/data-portal/breakdown-electricity-bill

³⁹ https://www.ofgem.gov.uk/data-portal/breakdown-gas-bill

- Retrofitting homes helps to ensure residents are better placed to withstand heat waves and excessively cold spells.
- Increasing the energy efficiency of housing stock can help build local energy resilience and reduce concerns over energy security.
- Energy efficient appliances, including dishwashers and washing machines, can also minimise water use therefore help mitigate against water scarcity.
- Low carbon new builds often incorporate nature-based solutions to climate adaptation in their surrounding areas and so build resilience to a changing climate.

Health and wellbeing

- Housing retrofit can address fuel poverty; increasing the energy efficiency of a home to EPC C can save an average of £223 per year on fuel costs⁴⁰.
- High energy bills can create financial stress and so reducing energy costs can help the prevention of mental disorders (e.g., anxiety or depression).
- Retrofitting measures create warmer, drier homes and thus impact positively on the health and wellbeing of their residents.
- Investing £1 in keeping homes warm is estimated to reduce direct health costs by £0.42⁴¹.

Inclusive, zero carbon and climate resilient economy

- Upgrading the energy efficiency of Manchester's buildings presents a huge opportunity to boost the local economy⁴².
- Growing the market for green products and services creates opportunities for local companies and local people to diversify and develop new skills and new businesses.
- 9,800 jobs could be supported in the Northwest⁴³ by an energy efficiency programme in the UK.
- Ambitious retrofit programmes in the public sector and social housing sector, build demand for skills and supply chain growth by providing a stable pipeline to enable rapid expansion of market delivery capability.

Examples of good practice

Although the challenges are great in transitioning to a zero carbon, climate resilient city, there are many examples of good practice within Manchester, the wider city-region and across the UK, including:

- Manchester City Council (MCC), the city's universities and its health sector, have committed to achieve zero carbon by 2038 and have action plans in place⁴⁴.
- Since 2009, the percentage of Manchester's non-domestic buildings with an EPC rating between A-C has increased from 34% to 60%.
- Manchester has one of the highest proportions of existing BREEAM 'Good to Outstanding' office stock⁴⁵.

⁴⁰https://assets.publishing.service.gov.uk/government/uploads/system/uploads/attachment_data/file/1056777/ann ual-fuel-poverty-statistics-lilee-report-2022-2020-data.pdf

41 https://www.nea.org.uk/wp-content/uploads/2021/11/0000 NEA Fuel-Poverty-Report-and-Exec-

Summary v2.pdf

42 https://www.theade.co.uk/assets/docs/resources/Energising Greater Manchester 050718v2.pdf

⁴³ https://friendsoftheearth.uk/sites/default/files/downloads/making-better-job-it-full-report-75291.pdf

⁴⁴ https://www.manchesterclimate.com/sites/default/files/MCCA%20Annual%20Report%202021%20Final.pdf

⁴⁵ https://www.greenbooklive.com/index.jsp

- Over 150 public buildings across Greater Manchester are investing £78m of retrofit funding from UK government to install heat pumps, solar panels, insulation, and energy monitoring systems⁴⁶.
- The Carbon Literacy Project has created a toolkit specifically for the social housing sector which is being used by over 70 providers.
- 'Your Home, Better⁴⁷' has been launched in Greater Manchester to support homeowners that are able and willing to pay for retrofit.

Recommended Actions

To achieve our climate goals, action needs to be taken urgently and by everyone – by government at local and national level, by institutions and organisations in the public, private and voluntary sector, and by residents and communities across the city.

These recommended actions have been co-designed with stakeholders across the city to provide clear guidance to all sectors on how they can play their full part in tackling the climate crisis. They should all be read in the context of the need for urgent action at scale.

To be delivered locally, where direct control lies in Manchester: (New build)

- Buildings 1. **Property developers**, and those who commission new buildings in the public and private sector, to apply the highest zero carbon standards to new developments from 2023.
- Buildings 2. Manchester Climate Change Partnership (MCCP) to engage the developer community in progressing the sector's understanding of the **financial viability** considerations of stretching whole-life carbon standards.
- Buildings 3. Manchester City Council (MCC) to make full use of its existing planning powers, including the Local Plan, to regulate for **whole-life carbon emissions standards** in all new buildings, covering operational and embodied carbon in line with Manchester's Roadmap⁴⁸, the UKGBC whole life carbon roadmap ⁴⁹, and the emerging Future Buildings Standard, from 2023 (going faster than UK) and increasing over time.
- Buildings 4. MCC to require a percentage of energy used on site by new builds to be from **renewable energy** or low carbon sources in the locality.
- Buildings 5. MCC to use planning policies to include **carbon offset levies** for developments that do not meet specified zero-carbon requirements.

(Retrofit)

- Buildings 6. **Public sector** organisations to have retrofit programmes in place to reduce the operational emissions from their buildings in line with Manchester's carbon budget, and to disclose energy efficiency performance data.
- Buildings 7. **Private sector** organisations to retrofit their commercial or industrial premises in line with Manchester's carbon budget, and to disclose energy efficiency performance data.

_

⁴⁶ Green upgrades for Greater Manchester public buildings with £78m decarbonisation fund - Greater Manchester Combined Authority (greatermanchester-ca.gov.uk)

⁴⁷ YOUR HOME BETTER

⁴⁸ Manchester Climate Change Partnership adopts and endorses a Roadmap to Net Zero Carbon New Buildings in Manchester | Manchester Climate Change

^{49 &}lt;u>www.ukgbc.org/wp-content/uploads/2021/11/UKGBC-Whole-Life-Carbon-Roadmap-A-Pathway-to-Net-Zero.pdf</u>

- Buildings 8. MCC to lead development of a **Housing Retrofit Strategy by 2023** that covers all domestic housing whether owner occupied, private rented or social housing.
- Buildings 9. **Social housing providers** to retrofit their 68,000 homes to a minimum standard of EPC C by 2030.
- Buildings 10. **Private rented sector (PRS) landlords** to allocate funds to assess the energy efficiency of their properties and develop an improvement plan to implement minimum energy efficiency standards (MEES) regulations across all tenures, ensuring all Manchester's homes meet EPC C at a minimum.
- Buildings 11. MCC to **increase capacity for enforcement** of MEES in the private rented sector and explore introduction of a landlord licensing scheme.
- Buildings 12. MCCP members and Manchester Climate Change Agency (MCCA) to support **engagement with Manchester residents** to maximise uptake of home energy efficiency and retrofit actions.
- Buildings 13. MCC to ensure planning and environmental health teams are fully conversant with low carbon retrofit measures, including air source heat pumps and external wall insulation, to **minimise barriers to their uptake**.
- Buildings 14. **Commercial landlords** to work transparently with tenants to minimise energy use, with requirements clearly set out in green leases.

To work on at city-region level, with Greater Manchester partners: (Retrofit)

- Buildings 15. Electricity North West Ltd (ENWL) to work with local partners including MCCP and MCCA to drive **uptake of solar PV** in domestic and non-domestic properties.
- Buildings 16. Greater Manchester Combined Authority (GMCA) to fund dedicated support to the **green technology sector** to maximise economic benefits and job growth to Manchester.
- Buildings 17. Skills providers to develop and roll out **regional upskilling** programmes for retrofit to ensure Manchester residents can benefit from the growth of this emerging market.
- Buildings 18. Private sector organisations to incentivise and support green **apprenticeships**, building local skills for zero carbon.
- Buildings 19. Social housing providers to work together via the Manchester Housing Providers Partnership Zero Carbon Group and Greater Manchester Housing Providers Decarbonisation and Low Carbon Asset Management Groups to accelerate retrofit through sharing best practice and collaborative procurement.

To advocate for national government to do: (New build)

- Buildings 20. Use national planning policy to better support the transition to zero carbon by adopting **whole life carbon standards for all new developments**, by 2030 at the latest, ensuring a level playing field for all locations.
- Buildings 21. Adopt recommendations set out in the UKGBC Roadmap to ensure national regulations require new buildings to adequately **predict or represent the actual performance** of operational carbon.
- Buildings 22. Update the National Calculation Methodology (NCM), as underpinned by SAP and the EPC methodology, to create a fit-for-purpose **predictive**

methodology for energy performance of dwellings, that better reflects inuse energy.50

Buildings 23. Introduce a phased approach to mandatory energy efficiency data disclosure through performance-based rating schemes for existing nondomestic buildings in the public and private sector.

(Retrofit)

- Adopt a **National Retrofit Strategy**⁵¹ and coordinate through a Retrofit Buildings 24. Delivery Authority⁵² to set out and deliver a national homes upgrade programme, fully coordinated with local government, industry, and relevant stakeholders.
- Buildings 25. Introduce a requirement for **MEES on all tenures** at point of sale, which includes production of a retrofit assessment, with incremental increases over time from 2025, including funding to support enforcement.
- Buildings 26. More effectively distribute the environmental levies placed on gas and electricity to incentive the electrification of heat and encourage low carbon heating uptake⁵³ and reduce carbon intensity of the energy mix.
- Reform EPC to ensure the data on which it is built remains up to date and Buildings 27. reflects the energy mix in the grid at the time of production.
- Buildings 28. Tighten building regulations so that works to existing dwellings give clear triggers for energy improvement requirements.
- Buildings 29. Explore ways to bring forward the **cut-off date** of 2035 for the sale of gas boilers in existing homes to align more closely with the 2025 date for new homes.
- Buildings 30. **Develop a 'skills card'**⁵⁴ as a quality assurance scheme for heat pump installers, like the Gas Safe scheme.
- Buildings 31. Deliver **upskilling campaigns** for relevant industry sectors (e.g., gas heating engineers) to remove barriers to the uptake of electrified and low carbon space heating, including heat pumps.
- Buildings 32. Introduce variable stamp duty rates that are adjusted in line with the energy performance of buildings.
- Remove VAT on refurbishment work where energy performance targets Buildings 33. are met.
- Buildings 34. Introduce direct grants and other financial products, e.g., equity release or property based loan, for low-income households to support retrofit.
- Buildings 35. **Banking sector** to develop attractive financial offers for homeowners to overcome the high up-front capital costs of deep retrofit, e.g., low interest mortgage extensions and loans where performance targets are met.
- Buildings 36. **Institutional investors** based in the UK to disclose the operational energy and carbon performance of their property portfolios (at asset level) in annual reporting.

⁵⁰ https://www.ukgbc.org/wp-content/uploads/2021/11/UKGBC-Whole-Life-Carbon-Roadmap-A-Pathway-to-Net-Zero.pdf
51 www.ukgbc.org/wp-content/uploads/2021/11/UKGBC-Whole-Life-Carbon-Roadmap-A-Pathway-to-Net-

Zero.pdf

52 https://www.constructionleadershipcouncil.co.uk/wp-content/uploads/2020/12/CLC-National-Retrofit-Strategy-

final-for-consultation.pdf

⁵³ https://www.heatpumps.org.uk/wp-content/uploads/2019/11/A-Roadmap-for-the-Role-of-Heat-Pumps.pdf

https://www.skillcard.org.uk/types-of-skillcard/

To do differently, where there are opportunities to innovate:

- Buildings 37. Property developers to deploy **digital twin technology** to increase understanding of the financial viability of applying zero carbon standards to new builds.
- Buildings 38. MCC to explore ways to enable **accelerated planning approval** for early adopters of future energy efficiency levels (with disclosure of performance on completion).
- Buildings 39. Local areas to develop a **place-based approach** to domestic housing decarbonisation that bundles multiple low carbon measures together, e.g., insulation, solar PV, and battery storage, with innovative financial models to attract private finance in to provide the upfront capital investment required.
- Buildings 40. Financial institutions and lenders to increase the availability of **green mortgages** with reduced rates for the most efficient homes to incentivise housing retrofit.
- Buildings 41. Domestic landlords to develop and test the use of **warm rental agreements** which include energy costs within the rent to incentivise and reward increasing the energy efficiency of properties.
- Buildings 42. Electrical product manufacturers to increase engagement with the Internet of Things (IoT), to enable greater uptake of **smart controls in homes**, helping to balance the grid and lower consumer fuel bills.
- Buildings 43. Commercial building owners/managers to use **digital modelling tools** to simulate and evaluate retrofit options for Heating, Ventilation and Air Conditioning (HVAC) systems; supporting the mainstreaming of these skills across the building services industry⁵⁵.
- Buildings 44. Commercial property owners to **disclose energy efficiency performance data** to fixed standards such as NABERS, UKGBC, or BREEAM to enable benchmarking of building performance and drive retrofit across the sector.

_

⁵⁵ https://www.hvnplus.co.uk/news/much-more-to-do-to-upskill-sector-for-heat-pumps-experts-warn-28-05-2021/

Transport

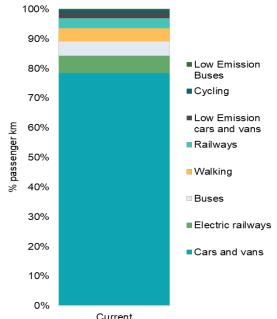
Current emissions

Modelling by SCATTER shows that transport is responsible for 24% of Manchester's direct emissions. Within that, 95% of emissions are from on-road vehicles: cars, buses, vans, and motorbikes, predominantly running on petrol and diesel.

Graph 8 below shows the percentage of passenger kilometres (km) travelled in 2018 by mode of transport. This tells us how we travel. The spread of carbon emissions will differ from this graph as some of the km will travelled be via low-carbon modes of transport such as electric cars.

Over the last 30 years, transport emissions have not reduced at the same rate as other sources of greenhouse gas emissions. There are several reasons for this, including:

- Increased length of journeys
- Falling relative cost of motoring –
 15% down in real terms over the last twenty years
- Increased cost of rail fares up by over 20% in twenty years
- Increased bus and coach fares up by over 40% in twenty years⁵⁶
- Shift towards large vehicles 31% of new car sales are classed as large vehicles compared to 21% in 2010⁵⁷



In Manchester:

- At the end of 2021, there were only 1,450 ultra-low emissions vehicles registered, which is below the national average⁵⁸.
- Most buses are still running on diesel⁵⁹.
- 36% of all trips that start in Manchester are neighbourhood trips under 2kms and could be walked in around 20 minutes or less⁶⁰ in many situations.
- There remains a paucity of public transport options to tackle Manchester's growing night-time economy in comparison with larger cities like London.

In Greater Manchester:

- Too many short trips are made by car: 88% of trips are shorter than five miles, and more than half of these are made by car⁶¹.
- We are behind both the UK and the North West per capita average for installing electric vehicle charging infrastructure⁶².

⁵⁶https://assets.publishing.service.gov.uk/government/uploads/system/uploads/attachment_data/file/1009448/dec_arbonising-transport-a-better-greener-britain.pdf

⁵⁷ https://www.theccc.org.uk/publication/reducing-uk-emissions-2019-progress-report-to-parliament/

⁵⁸ Vehicle licensing statistics data tables - GOV.UK (www.gov.uk)

⁵⁹ https://www.businessgrowthhub.com/green-technologies-and-services/green-intelligence/resource-library/greater-manchester-set-for-europe-leading-e-bus-fleet

⁶⁰ https://tfgm.com/our-five-year-transport-delivery-plan

⁶¹ State of the City Report

⁶² Electric Vehicle Charging Infrastructure Strategy (ctfassets.net)

However, there are some positive trends:

- In 2019, 78% of peak morning travel (over 108,000 journeys) into Manchester city centre was made by public transport (63%) or active travel (15%)63.
- In the decade leading up to 2019, there was a 19% reduction in the number of cars entering the city centre at peak morning travel time (reducing from over 27,000 to under 23,000)⁶⁴.
- As a result of changes caused by the COVID-19 pandemic, there has been an increase in hybrid working which is predicted to cause commuting to fall by 1 in 10 journeys as we move away from the 5-day commuting week⁶⁵.
- Between 2010 and 2020, the size of the Metrolink network was tripled, converting many city-centre bound journeys from car to public transport. In 2019 Metrolink accounted for 16% of peak morning journeys⁶⁶.

In order to reach zero carbon

We need to travel less and change the way we travel, ensuring we chose the right mix of transport for each journey, prioritising active travel (walking / wheeling⁶⁷ and cycling) and public transport, particularly for short trips.

We also need to rapidly reduce our dependency on fossil fuels and deploy electric **vehicles** at scale for both public and private transport.

Scale of action needed to reduce emissions by 50%:

Modelling by SCATTER indicates the following scale of action is needed:

- 30% reduction in overall distance travelled we need to travel less by, for example, accessing services remotely and making more use of use of local facilities and services.
- 20% of journeys need to be made by active travel walking / wheeling or cycling.
- 20% of journeys needs to be made by public transport.
- 80% of remaining passenger miles that are by cars, vans and motorbikes need to be in electric or hybrid electric vehicles.
- 9% reduction in freight mileage and 71% increase in freight fuel efficiency.

Graph 9 shows the modal shift in passenger miles needed to meet a 50% reduction in direct emissions. In addition to the targets set out above, the graph shows we need to electrify our buses and trains.

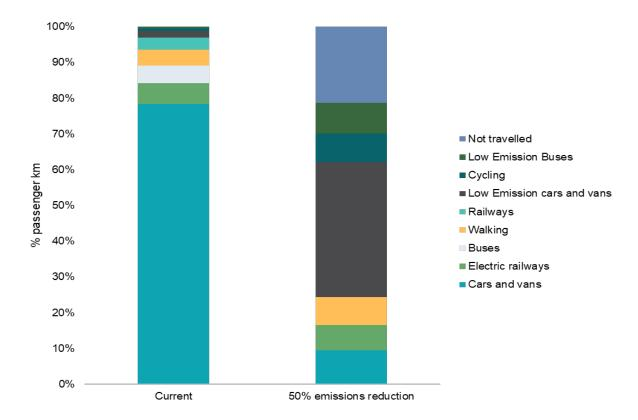
 ^{63 &}lt;u>City Centre Transport Strategy to 2040</u>
 64 <u>City Centre Transport Strategy to 2040</u>

⁶⁵ https://democracy.greatermanchester-

ca.gov.uk/documents/s8356/GMTC%2020200710%20Transport%20Recovery%20Report.pdf

⁶⁶ City Centre Transport Strategy to 2040

⁶⁷ Campaigning for inclusive cycling, Wheels for Wellbeing



CO2e savings

SCATTER estimates the cumulative CO2e savings from delivering all the above targets to achieve a 50% reduction in direct emissions is 1.3m tCO₂e.

The timeframe applied in this calculation is to 2030, but Manchester can choose to act faster than this.

Other policy drivers and enablers

Whilst this Update is setting ambitious targets for action, there are a range of related policies at local, regional, and national level that are driving and enabling change of a similar magnitude and pace, including:

- The City Centre Transport Strategy⁶⁸ which is focused on delivering a net-zero carbon transport system and includes the following targets (from a 2019 baseline):
 - Reduce car journeys from 21% to 10% by 2040.
 - Increase public transport trips into the city centre by around 50% for Metrolink, over 50% for bus travel, and around 90% by rail by 2040.
 - Increase walking and cycling trips by around 70%.
- The Manchester Local Area Energy Plan⁶⁹ calls for 72,000 electric vehicle charging points to be installed by 2038 at an estimated cost of £40 million.
- The Greater Manchester Transport Strategy 2040⁷⁰ sets ambition for:
 - 50% of all journeys to be by public transport or active travel by 2040.
 - 1 million more active travel and public transport journeys per day by 2040.
 - No net increase in motor vehicle traffic and 200,000 more EVs by 2040.

⁶⁸https://assets.ctfassets.net/nv7y93idf4jq/6HANAC6XKWnyvZ508tbVfq/f661cc31bad890a4f388de49e79c1826/C CTS Full Document Final 170321.pdf

⁶⁹ https://gmgreencity.com/resource library/manchester-local-area-energy-plan/

⁷⁰ https://tfgm.com/2040-transport-strategy

- The Greater Manchester Streets for All Strategy⁷¹ sets out a vision to ensure that our streets are welcoming, green, and safe spaces for all people that enable more travel by walking, cycling and using public transport and create thriving places that support local communities and businesses⁷²
- Nationally there are commitments for:
 - 50% of all journeys in towns and cities to be walked or cycled by 2030⁷³.
 - Sales of cars and vans with only a petrol or diesel engine to cease after 2030 and no sales of new fossil fuel vehicles (including hybrids) after 2040⁷⁴.

Challenges

There are significant economic, technical, institutional, societal, and regulatory challenges in decarbonising our transport system, including:

- To make walking / wheeling the natural choice, people need safe, inclusive, and attractive routes.
- To enable more people to cycle, there needs to be high quality, connected and safe cycling infrastructure, broad access to bikes and sufficient places to safely park and store them.
- To encourage people to access more services and activities online, instead of travelling, we need to ensure digital skills and technologies are widely available.
- The space needed to deliver more priority for active travel and public transport infrastructure may be constrained in the city centre and some built-up residential areas, and will, in some cases, require road space to be reallocated away from general traffic towards the most space-efficient and sustainable modes⁷⁵.
- There are some systemic barriers to using public transport, such as safety and security to lone passengers, particularly women, which need to be addressed to enable modal shift.
- As we switch away from fossil fuels to electric vehicles, the demand for electricity needs to be met by sufficient increased supply.
- Electric vehicles have a higher upfront cost than most petrol or diesel vehicles.
- Switching large numbers of cars to electric reduces direct emissions in operation but results in an increase in embodied carbon through mass production of vehicles and batteries.
- Delivering the infrastructure needed to support behaviour change requires a significant scale and pace of change, which presents challenges in terms of capacity of local government and delivery authorities and will require significant engagement with communities and businesses.
- Revenue funding is needed to maintain integrated transport systems, including
 maintaining cycle infrastructure and footpaths and operating public and shared
 transport services, not just the upfront capital cost of infrastructure.

⁷¹ Streets for All | Transport for Greater Manchester (tfgm.com)

⁷² https://downloads.ctfassets.net/nv7y93idf4jq/7FiejTsJ68eaa8wQw8MiWw/bc4f3a45f6685148eba2acb618c2424 f/03. GM 2040 TS Full.pdf

⁷³ https://assets.publishing.service.gov.uk/government/uploads/system/uploads/attachment data/file/1009448/dec arbonising-transport-a-better-greener-britain.pdf

⁷⁴ https://www.gov.uk/government/publications/transport-decarbonisation-plan

⁷⁵ https://bettertransport.org.uk/sites/default/files/research-files/Sustainable-Transport-and-the-NPPF.pdf and Streets for All | Transport for Greater Manchester (tfgm.com)

Co-benefits of action

The systemic transitions required within cities are complex and interlinking. This creates challenges but also means that action to reduce our carbon emissions from transport can deliver additional benefits to the adaptive capacity of our cities, the health and wellbeing our communities, and the inclusivity and sustainability of our economies.

Adaptation and resilience

Creating new transport infrastructure for active travel and public transport brings the opportunity to increase tree planting and embed sustainable urban drainage systems, building resilience to climate risk within our critical infrastructure.

Health and wellbeing

- Increased active travel improves health and could save the NHS £17bn within 20 years by reducing prevalence of type 2 diabetes, dementia, heart disease and cancer⁷⁶.
- A more integrated and affordable public transport system can save households money on owning and running a car, which will be even more significant as the cost of living rises⁷⁷.
- Reduced use of internal combustion engine cars, vans and motorbikes, through modal shift and the switch to electric vehicles, improves air quality and reduces the negative health effects of air pollution.

Inclusive, zero carbon and climate resilient economy

- The need to create new infrastructure for sustainable travel and electric vehicles is a new opportunity for jobs and growth – for example, a report by Transition Economics for the TUC suggests investing in the electrification of transport could help deliver 59,000 new jobs in the UK⁷⁸.
- An integrated public transport system and active travel network can reduce the undesirable impacts of congestion on business and help drive economic growth⁷⁹.
- By changing how we move goods around the city, particularly in 'last mile' delivery, we can create opportunities for new business - a report by Accenture notes that, creating local fulfilment centres to support the 'last-mile' supply chain could create jobs and lower last-mile emissions between 17-26% by 202580.
- Electric vehicles are cheaper to run and usually cheaper to service and maintain⁸¹.

Examples of good practice

Although the challenges are great in transitioning to a zero carbon, climate resilient city, there are many examples of good practice within Manchester, the wider city-region and across the UK, including:

The Bee Network aims to provide a fully integrated active travel and public transport system joining together cycling, buses, trams and walking by 2024, with rail incorporated by 2030, to transform how people travel in Greater Manchester⁸².

⁷⁶ https://www.sustrans.org.uk/media/4471/4471.pdf

⁷⁷https://assets.publishing.service.gov.uk/government/uploads/system/uploads/attachment data/file/953951/Tran sport_and_inequality_report_document.pdf
 https://www.tuc.org.uk/research-analysis/reports/rebuilding-after-recession-plan-jobs

⁷⁹ Streets for All | Transport for Greater Manchester (tfgm.com)

⁸⁰ https://www.accenture.com/ acnmedia/PDF-148/Accenture-Sustainable-Mile-POV.pdf

⁸¹ https://www.buyacar.co.uk/cars/economical-cars/electric-cars/650/cost-of-running-an-electric-car

⁸² https://tfgm.com/destination-bee-network

- A cycle hire scheme⁸³ with over 1,200 pedal bikes and 300 e-bikes is available across Manchester, Salford, and Trafford.
- Greater Manchester has been successful in securing over £1bn from the Government's City Region Sustainable Transport Settlement⁸⁴ which will help to deliver the Bee Network's ambitions for an integrated and sustainable transport system providing seamless end-to-end journeys⁸⁵
- The Carbon Literacy Project and Auto Trader have developed a bespoke training toolkit for the automotive sector⁸⁶ which is being rolled out nationally with over 70 organisations involved.

Recommended Actions

To achieve our climate goals, action needs to be taken urgently and by everyone – by government at local and national level, by institutions and organisations in the public, private and voluntary sector, and by residents and communities across the city.

These recommended actions have been co-designed with stakeholders across the city to provide clear guidance to all sectors on how they can play their full part in tackling the climate crisis. They should all be read in the context of the need for urgent action at scale.

To be delivered locally, where direct control lies in Manchester:

- Transport 1. Organisations to adopt policies that encourage **business travel** to be done via sustainable transport options and enable virtual working.
- Transport 2. Organisations to encourage and incentivise employees to commute via sustainable modes of travel (including walking / wheeling, cycling, public transport, and car sharing).
- Transport 3. Organisations to **shift their fleet to electric vehicles** / **e-cargo bikes** and install electric vehicle charging points as appropriate to their location, ensuring they avoid encouraging unnecessary car travel into local centres.
- Transport 4. **Logistics companies** to reduce fuel use, increase fuel efficiency, and explore alternative vehicles including e-cargo bikes for last mile delivery.
- Transport 5. **Schools to encourage walking / wheeling and cycling** to school via road safety education campaigns and school street schemes.
- Transport 6. Public sector organisations to work collaboratively to adopt **sustainable travel polices** for business travel, employee commuting, logistics, and the electrification of fleet.
- Transport 7. **Residents to change the way we travel**, ensuring we chose the right type of transport for each journey, prioritising active travel (walking / wheeling and cycling) and public transport, particularly for short trips.
- Transport 8. **Culture, leisure, and tourist destinations** to work together with Manchester City Council (MCC) and Transport for Greater Manchester (TfGM) to deliver more sustainable travel outcomes for major events in the city, and to provide readily accessible information as standard on how visitors can reach them by public transport or active travel, exploring incentives to discourage car travel.

⁸³ Cycle Hire | TfGM Bee Active

⁸⁴ https://www.gov.uk/government/publications/city-region-sustainable-transport-settlements-confirmed-allocations

⁸⁵ https://tfgm.com/destination-bee-network

⁸⁶ Automotive - The Carbon Literacy Project

- Transport 9. Manchester Climate Change Partnership (MCCP) to deliver collaborative **behaviour change campaigns** to encourage its networks to increase use of active travel, public transport, and shared modes of transport, such as car clubs and cycle hire schemes.
- Transport 10. MCC to deliver more active travel infrastructure and develop new schemes that integrate sustainable transport choices, including e-mobility, and smart logistics into neighbourhoods like the Ancoats Mobility Hub.
- Transport 11. MCC to adopt the principles of the **15**⁸⁷-**20**⁸⁸-**30**⁸⁹-minute neighbourhood within planning policy to ensure residents can access essential services without the need for a car.
- Transport 12. MCC to **reallocate road space** on appropriate parts of the network to support the delivery of infrastructure for more sustainable modes of transport, including buses, walking/wheeling, and cycling.
- Transport 13. MCC to gradually **remove inner city centre parking supply** as sustainable travel options are improved and to explore introduction of a workplace parking levy across the city to further encourage modal shift.
- Transport 14. MCC to implement **reductions in speed limits** across the city to help reduce emissions and support delivery of road safety programmes.
- Transport 15. MCC to target reductions in the **carbon impact of construction and maintenance** of highways, adopting PAS2080 carbon management standards.
- Transport 16. MCC to develop and implement a strategy for electric vehicle charging infrastructure, including within car parks and existing residential areas, and set requirements for **electric vehicle charging infrastructure to be**integrated within new residential, workplace and commercial developments.

To work on at city-region level, with Greater Manchester partners:

- Transport 17. Deliver the **Streets for All** Strategy and **Bee Network** ambition for an integrated, affordable, and sustainable transport system which will join up buses, trams, cycling and walking by 2024 and rail by 2030.
- Transport 18. Investigate and implement cutting edge **smart transport solutions**, getting the most out of digital technology to improve our understanding of travel patterns, and improve physical and digital integration of low-carbon modes⁹⁰.
- Transport 19. Increase the number of **zero emissions buses** and transition to an electric bus fleet.
- Transport 20. Deliver the **GM Clean Air Plan** to improve air quality.
- Transport 21. **Minimise embodied carbon in new transport infrastructure** and vehicles, under best practice guidance like the PAS2080 carbon management standard, and ensure it is designed to be **resilient to climate change**.
- Transport 22. **Incentivise sustainable travel** behaviour change and deliver public transport and active travel schemes into and within the city centre, targeting 90% of all morning peak trips to the city centre by public transport or active travel.⁹¹

^{87 15-}Minute City (15minutecity.com)

⁸⁸ The 20-minute neighbourhood - Town and Country Planning Association (tcpa.org.uk)

⁸⁹ Mapping the 30-minute city | Centre for Cities

⁹⁰ https://tfgm.com/city-centre-transport-strategy and

⁹¹https://democracy.manchester.gov.uk/documents/s31521/City%20Centre%20Transport%20Strategy%20Update.pdf

- Transport 23. Work with local authorities to explore introduction of **workplace parking levies** across the city region to encourage modal shift.
- Transport 24. Support improvements to distribution, delivery, service, and logistics activities that **reduce heavy goods vehicle emissions** using traffic powers, restricting vehicle type, weight, and delivery times in specific areas, as outlined in the Greater Manchester Freight and Logistics Strategy.⁹²
- Transport 25. Deliver **awareness raising campaigns** and initiatives in collaboration with local partners to enable all businesses and residents to take tangible actions to reduce transport emissions.

To advocate for national government to do:

- Transport 26. Provide **long-term**, **multi-year devolved capital funding** to allow Greater Manchester to invest in smart and sustainable transport solutions, including active and public transport and fleet transition.
- Transport 27. Provide **additional revenue funding for capacity and capability** at the local level to enable planning and delivery of local sustainable transport strategies.
- Transport 28. Provide **integrated funding for decarbonised transport** as recommended in the National Audit Office report.⁹³
- Transport 29. Review the most effective range of **tax measures**, including VAT, to incentivise active travel and drive uptake of zero emission vehicles.
- Transport 30. **Reallocate** the national road building budget to road safety and sustainable travel schemes.
- Transport 31. Work collaboratively with local partners on **reducing emissions across the** strategic and local roads networks⁹⁴.
- Transport 32. Introduce legislation to **phase out new sales of diesel buses** and coaches by 2035 at the latest, as has been done with cars (2030)⁹⁵.
- Transport 33. Publish the **Local Authority Transport Toolkits** to support identification and assessment of local transport decarbonisation strategies.
- Transport 34. Reinforce active travel and travel decarbonisation messages in **national behaviour change campaigns** and provide funding for local campaigns to support this work⁹⁶.
- Transport 35. Introduce grants for second hand electric vehicle purchases, **helping lower income households** and small businesses.

To do differently, where there are opportunities to innovate:

- Transport 36. To enable more flexible and hybrid working patterns, introduce **new flexible travel initiatives** like the Metrolink Clipper Card.
- Transport 37. Local businesses to work collaboratively to **integrate sustainable last mile logistics** in the city, e.g., through shared local logistics hubs.
- Transport 38. Expand options for **electric shared mobility schemes**, including car clubs, bikes, scooters, and e-cargo bikes.

93 https://www.nao.org.uk/report/local-government-and-net-zero-in-england/

⁹² https://tfgm.com/freight

⁹⁴ https://nationalhighways.co.uk/netzerohighways/

⁹⁵ https://www.gov.uk/government/consultations/ending-the-sale-of-new-diesel-buses/ending-of-the-sale-of-new-diesel-buses

⁹⁶ https://news.tfgm.com/news/half-of-respondents-to-greater-manchester-survey-open-to-walking-and-cycling-more-post-pandemic

Renewable energy

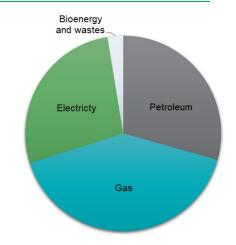
Current energy mix

Graph 10 shows Manchester's energy mix for 2019. It is based on data from the UK government's Department for Business, Energy, and Industrial Strategy (BEIS) and covers all activities that use energy: transport, buildings, and industry.

It shows we remain heavily reliant on gas, primarily for heating, and on petrol/diesel for road transport.

As we shift away from fossil fuels to a low carbon future, our demand for electricity will increase. In Manchester it is projected to almost double in the next 15 years⁹⁷.

To support this, we need to create a step-change in the scale of renewable energy that we generate.



Renewable energy generation

Over 39% of UK electricity is now generated by renewable sources⁹⁸ (Manchester contributes less than 1% of this). Generation of electricity by solar photovoltaics (PV) in the UK has grown rapidly since 2010, increasing capacity from 95 MW to 13,900 MW by the end of 2021⁹⁹.

The production of renewable energy within Manchester's boundaries in 2019 was below the national average, delivering less than 3% of local demand. According to BEIS, the 32 MW generated in Manchester¹⁰⁰ was broken down by technology type as follows:

- 22 MW from 6,800 solar PV installations
- 4.5 MW from 2 x anaerobic digestors
- 5.1 MW from 3 x plant biomass

Data from Electricity North West Ltd (ENWL) shows local production has increased to 115 MW by 2021 ¹⁰¹ for all types of distributed energy (solar PV, wind, hydro, combined heat and power, biomass, biogas and waste). Their detailed forecasting of future renewable energy generation emphasises the need for a significant acceleration in deployment of renewables to meet the targets proposed in this Update for our buildings and ground transport.

In order to reach zero carbon

We need to see a **rapid shift away from fossil fuels to electricity** for heating, transport, and industry. To support this, we need to **increase renewable energy generation**, both locally and at national level.

This needs to be coupled with a **step change in energy efficiency** across all sectors, and increased adoption of **smart grid** technologies and **local storage** to balance energy supply and demand for maximum efficiency.

Page 35 of 83

⁹⁷ https://www.nationalgrideso.com/document/246851/download

⁹⁸https://assets.publishing.service.gov.uk/government/uploads/system/uploads/attachment_data/file/1064765/En ergy Trends March 2022.pdf

ergy Trends March 2022.pdf

99https://assets.publishing.service.gov.uk/government/uploads/system/uploads/attachment data/file/1093638/Re
newables JUL 22.ods

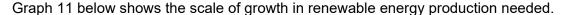
¹⁰⁰ https://assets.publishing.service.gov.uk/government/uploads/system/uploads/attachment data/file/1030065/Renewable electricity by local authority 2014 to 2020 rev.xlsx

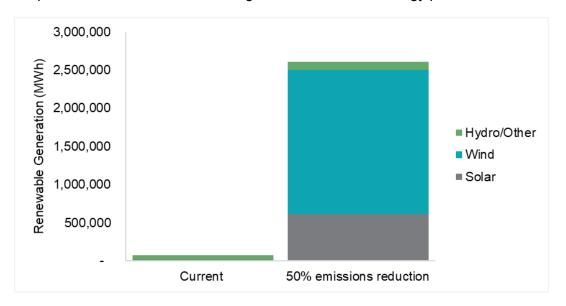
¹⁰¹ http://www.enwl.co.uk/dfes

We need to continue to explore the **role of hydrogen in our future energy mix**, including to support decarbonisation of industry, transport, and heating.

Scale of action needed to reduce emissions by 50%:

Modelling by SCATTER looks at the future renewable energy mix needed at national level to deliver a 50% reduction in direct emissions and allocates Manchester a share of this. Some of the renewable energy needed by the city will be generated outside the city, hence the references to, for example, offshore wind, in the targets.





Manchester needs access to over 1,500 MW of energy from renewable sources, broken down as follows:

- 590 MW from local, small-scale PV
- 600 MW from large PV
- 310 MW from large-scale offshore wind
- 15 MW from local, onshore wind
- 9 MW from large-scale onshore wind

Other renewable technologies provide a nominal contribution to Manchester's future renewable energy mix; for example: 0.3 MW from small-scale hydroelectric.

CO2e savings

SCATTER estimates the cumulative CO2e savings from delivering all the above targets to achieve a 50% reduction in direct emissions is **1.1m tCO**₂**e**.

The timeframe applied in this calculation is to 2030, but Manchester can choose to act faster than this.

Carbon savings from supply-side measures (such as renewable energy installation) should not be directly compared with demand-side measures (such as retrofitting or installing heat pumps) since this can lead to some double counting of savings. The carbon savings garnered from each type of measure are often interlinked and should be considered separately.

Other policy drivers and enablers

Whilst this Update is setting ambitious targets for action, there are a range of related policies at local, regional, and national level that are driving and enabling change of a similar magnitude and pace, including:

- Manchester's Local Area Energy Plan¹⁰² identifies that 35% of the renewable energy needed by the city can be produced within Manchester, predominantly from smallscale solar PV.
- ENWL's report "Leading the North West to Net Zero" sets out their plans to invest £63.5 million between 2019-2023 to drive down their own emissions and help businesses, customers and colleagues to do the same.
- The UK government's National Energy Security Strategy¹⁰⁴ sets out a plan for secure, clean, and affordable energy for the long term.
- Ofgem are consulting on local energy systems¹⁰⁵ to ensure the country is geared up
 to support the transition to zero carbon at the lowest cost to the customer, which will
 require a huge increase in renewable energy generation.

Challenges

There are significant economic, technical, institutional, societal, and regulatory challenges in increasing renewable energy generation, including:

- The electrification of heat and transport will create a significant increase in the demand for electricity that will need to be serviced by renewable energy generation.
- There is a lack of space for large-scale solar or onshore wind in Manchester which focuses options for in-boundary generation on small-scale solar PV.
- Technical capacity is needed to develop investable energy projects, and this is not readily available in most public or private sector organisations.
- An increase in the decentralised supply of electricity from many local renewable energy generators and batteries of all sizes requires the grid to be modernised.
- The development of smart, local energy markets needs collaborative innovation and investment.
- Steady market and policy signals are needed to grow the supply chain and skills force for renewable technologies to meet demand.

Co-benefits of action

The systemic transitions required within cities to tackle the climate crisis are complex and interlinking. This creates challenges but also means that action to increase our renewable energy generation can deliver additional benefits to the adaptive capacity of our cities, the health and wellbeing our communities, and the inclusivity and sustainability of our economy.

Adaptation and resilience

 Increasing local renewable energy supply provides energy security and resilience against future fossil fuel price increases.

¹⁰² https://gmgreencity.com/resource library/manchester-local-area-energy-plan/

¹⁰³ https://www.enwl.co.uk/go-net-zero/our-plans-to-go-net-zero/leading-the-north-west-to-net-zero/#:~:text=Our%20'Leading%20the%20North%20West,colleagues%20to%20do%20the%20same

¹⁰⁴ https://www.gov.uk/government/publications/british-energy-security-strategy/british-energy-security-strategy

https://www.ofgem.gov.uk/publications/ofgem-launches-review-local-energy-system-operation

As the production of renewable energy (solar and wind power) requires negligible amounts of water, it does not contribute to water scarcity concerns.

Health and wellbeing

- Improved energy affordability can deliver health benefits by reducing the risks of illness due to living in inadequately heated homes.
- Renewable energy helps to reduce air pollution and the associated health impacts.

Inclusive, zero carbon and climate resilient economy

In the UK, low carbon and renewable energy activities generated £46.7bn¹⁰⁶ turnover in 2018, directly employing 224,800 people (full-time equivalents).

Examples of good practice

Whilst this Update is setting ambitious targets for action, there are a range of related policies at local, regional, and national level that are driving and enabling change of a similar magnitude and pace, including:

- ENWL's Powering Our Communities Fund¹⁰⁷ provides seed funding to support the development of community and local energy.
- Manchester City Council (MCC) is targeting a carbon reduction of 7,000 tonnes a year through investment in large-scale renewable energy generation 108.
- Greater Manchester Combined Authority's Go Neutral Smart Energy¹⁰⁹ programme aims to accelerate delivery of up to 85MW of solar power generation with battery storage and electric vehicle charging infrastructure through establishment of a call-off framework to streamline the procurement process for public sector organisations.
- The smart energy cities concept¹¹⁰ links energy systems to data and digital technologies to collect and analyse data in real time and manage city services more efficiently by reduce emissions, improve energy efficiency, and enhance resilience.
- The Government have brought forward green relief rates¹¹¹ to incentivise uptake and deployment of small-scale solar PV on commercial properties.
- Manchester Metropolitan University's Fuel Cell Innovation Centre is leading the way in harnessing hydrogen as a productive form of renewable energy. The Centre is engaging with industry on a local, national, and international scale to understand the potential of fuel cell technology. 112

Recommended Actions

To achieve our climate goals, action needs to be taken urgently and by everyone – by government at local and national level, by institutions and organisations in the public, private and voluntary sector, and by residents and communities across the city.

Page 38 of 83

¹⁰⁶ https://www.ons.gov.uk/economy/environmentalaccounts/bulletins/finalestimates/2018

https://www.enwl.co.uk/go-net-zero/community-and-local-energy/case-studies/

¹⁰⁸https://www.manchester.gov.uk/news/article/8927/solar farm plan to cut council greenhouse gas emission s advances 109 Blog - Go Neutral Smart Energy Programme | GM Green City

https://www.iea.org/reports/empowering-cities-for-a-net-zero-future

https://www.gov.uk/government/publications/32022-bringing-forward-implementation-of-green-rate-reliefs-byone-year-and-the-delta-data-collection-exercise

¹¹² https://www.mmu.ac.uk/fuel-cell/

These recommended actions have been co-designed with stakeholders across the city to provide clear guidance to all sectors on how they can play their full part in tackling the climate crisis. They should all be read in the context of the need for urgent action at scale.

To be delivered locally, where direct control lies in Manchester:

- Energy 1. ENWL to work alongside Manchester's public and private sectors to **maximise investment** in the city's electricity network enabling an increase in renewable energy generation and a rapid electrification of heating and transport.
- Energy 2. Manchester City Council (MCC) to **set stretching requirements through the Local Plan** to increase renewable energy generation, for example:
 - a. Require a percentage of energy used on site by new builds to be from renewable energy or low carbon sources in the locality.
 - Prioritise low carbon district heating in population-dense areas and encourage large developments to require heat planning alongside master planning.
 - c. Allocate land for onshore wind where this is technically feasible.
 - d. Ensure policies for housing, transport and energy are considered together, for example through the Local Area Energy Plan.
- Energy 3. Organisations in the **public and private sectors** (covering commercial, industrial, and institutional buildings) to **maximise renewable energy generation on site** and explore off-site generation either through asset ownership or arrangements like power purchase agreements (PPA), with the aim to achieve 100% renewable electricity.
- Energy 4. Social housing providers, owner-occupiers, and private landlords in the **domestic housing sector** to maximise renewable energy generation on site, including through community energy initiatives¹¹³.
- Energy 5. Manchester Climate Change Partnership (MCCP) to **work collaboratively** to increase renewable energy generation capacity across members' portfolios.
- Energy 6. Industrial sites to explore opportunities for **re-use of heat** that is a by-product of industry.
- Energy 7. MCC to develop a **green skills action plan** to upskill and expand the green economy workforce, as outlined in the Work and Skills Strategy¹¹⁴, ensuring residents can benefit from jobs growth in the renewable energy sector.

To work on at city-region level, with Greater Manchester partners:

- Energy 8. ENWL to work with partners across the city region to deliver a **smart**, **flexible**, **low carbon**, **energy grid** in Manchester.
- Energy 9. ENWL to continue to work with BEIS, Ofgem and other District Network Operators to **ensure local electricity networks are resilient** to the changing climate and respond to local need.
- Energy 10. Greater Manchester Combined Authority (GMCA) to work with ENWL to support **resource and strategic planning for network capacity applications** across the ten districts.
- Energy 11. GMCA to support the development of **local energy markets** that coordinate the generation, supply, storage, transport, and consumption of energy from

¹¹³ What is community energy? | Community Energy England

¹¹⁴ https://www.manchester.gov.uk/download/downloads/id/28279/draft new work and skills strategy.pdf

¹¹⁵ https://www.greatermanchester-ca.gov.uk/what-we-do/environment/energy-supply/

- decentralised energy resources, involving network utilities and energy companies.
- Energy 12. GMCA to support the development of a pipeline of renewable energy projects as set out in Manchester's Local Area Energy Plan, ensuring coordination across the city region 116
- GMCA to promote the 'Go Neutral Smart Energy' 117 framework to all public Energy 13. sector bodies in Manchester and to explore opportunities for the expansion of similar initiatives to other sectors.
- Energy 14. GMCA to support **owner occupiers** who are 'able to pay' to incorporate renewable energy projects into domestic retrofit through 'Your Home, Better'118.
- Energy 15. GMCA to work with MCC, MCCP, Manchester Climate Change Agency (MCCA) and others on delivering campaigns to residents and businesses to encourage installation of renewable energy generation.
- Energy 16. ENWL to fund cooperative and **community energy** schemes for renewable energy generation 119 with support from public sector organisations.
- Energy 17. Bee Net Zero¹²⁰ partners and the Energy Innovation Agency¹²¹ to support Manchester businesses to install renewable energy capacity and diversify or grow in the renewable energy and low carbon sector.
- Energy 18. Higher education sector to develop and roll out a regional upskilling programme for renewable energy generation and local energy markets.

To advocate for national government to do:

- Energy 19. Increase the availability of **development finance and capacity** to local areas to accelerate creation of renewable energy projects suitable for green funding (e.g., through UKIB)¹²².
- Energy 20. Bring forward subsidy schemes to support local energy generation and battery storage.
- Change the environmental levies on energy bills into a levy based on carbon Energy 21. impact, in line with the recommendation from the Climate Change Committee 123.
- Energy 22. Continue to explore the role of hydrogen in our future energy mix, including to support decarbonisation of industry, transport, and heating.
- Clarify or include energy projects as a suitable category in future lending Energy 23. terms for PWLB¹²⁴ to enable local authorities to access low-cost investment finance for energy projects.
- Increase powers and resources for local authorities to deliver systems-Energy 24. based, area-wide planning for zero carbon, including the infrastructure and incentives needed to increase renewable energy generation.

122 https://www.ukib.org.uk/strategic-plan

¹¹⁶ https://democracy.greatermanchester-ca.gov.uk/documents/s19633/GM%20LAEPs.pdf

https://democracy.greatermanchester-ca.gov.uk/documents/s18852/07a%20Go%20Neutral%20Update.pdf

¹¹⁸ YOUR HOME BETTER

https://www.enwl.co.uk/go-net-zero/community-and-local-energy/
 Bee Net Zero | The journey to becoming Net Zero

¹²¹ Energy Innovation Agency

¹²³ www.theccc.org.uk/wp-content/uploads/2020/12/Local-Authorities-and-the-Sixth-Carbon-Budget.pdf

Local Authority Lending (dmo.gov.uk)

To do differently, where there are opportunities to innovate:

- Energy 31. Use open access digital technology to enable residents and businesses to assess the suitability of their property for renewable energy generation to help increase deployment.
- Energy 32. Launch a local climate bond 125, based around the UK Green Taxonomy criteria, that raises finance for local renewable energy projects.
- Energy 33. Innovate and advocate for research into small-scale wind generation that could be deployed across the city.

¹²⁵ https://www.greenfinanceinstitute.co.uk/news-and-insights/local-climate-bonds-a-cost-effective-way-to-raisebillions-for-councils-green-plans-says-new-campaign/

Consumption-based emissions

Sub-objective:

To better understand the broader climate change impact of the city's consumption of goods and services and take action to develop more sustainable consumption practices for the city's residents and organisations.

Introduction

Our consumption-based emissions are sometimes called indirect emissions. They occur from the services we consume and the goods that we buy and ultimately dispose of.

The Framework addresses three main categories of consumption-based emissions: food, the things we buy and throw away, and aviation.

They are significant as they can be 60% greater¹²⁶ than our direct emissions but are more difficult to assess accurately, particularly at city-scale, and so target-setting and granular monitoring is not yet possible.

As part of building a thriving and sustainable city, we need to promote sustainability within our food systems, and resource productivity within our businesses. We need to encourage more circular business models and the use of more sustainable materials in all sectors, and the elimination of waste by designing it out at source¹²⁷.

We also need to become more sustainable consumers of food, goods, and services as we recognise the impact that our behaviours have on the city's goals to address climate change.

Update on research and initiatives

Since publication of the Framework, Manchester Climate Change Agency (MCCA) and members of Manchester Climate Change Partnership's (MCCP) Zero Carbon Advisory Group¹²⁸ have collaborated with city partners on the following research and initiatives, all of which have fed into the Recommended Actions which follow at the end of this section:

Incorporating food into Manchester's climate change response

The University of Manchester have addressed the inclusion of food systems in Manchester's sustainability policymaking¹²⁹ in two reports.

The first report¹³⁰ states that, historically, food systems have been absent from sustainability policymaking at both national and local levels, and they continue to be absent in strategies such as the UK government's "10-point Plan for a Green Industrial Revolution¹³¹". This is despite the food system's crucial role within the UK economy, and its extensive contributions to climate change, equivalent to 35% ¹³² of the UK's greenhouse gas emissions.

It notes that the food system impacts directly on public health, with the current nature of food provisioning acting as a driver of chronic disease and food poverty. As such, food system interventions that address these issues can produce multiple co-benefits to our health and wellbeing, the local economy, and global climate.

^{126 2270} C40 CBE MainReport 250719.original.pdf

https://gmgreencity.com/wp-content/uploads/2022/07/GM-SCP-Plan-2022-25.pdf

¹²⁸ Manchester Climate Adaptation and Resilience Advisory Group | Manchester Climate Change

https://www.manchesterclimate.com/content/incorporating-food-manchester%E2%80%99s-climate-change-response

¹³⁰ Sustainable Food Mission Part 1 Final.docx (manchesterclimate.com)

¹³¹ https://assets.publishing.service.gov.uk/government/uploads/system/uploads/attachment_data/file/936567/10 POINT_PLAN_BOOKLET.pdf

https://wrap.org.uk/resources/report/uk-food-system-ghg-emissions

It argues that, although Manchester produces relatively little food, its position as a major urban centre means that it plays a significant role in generating demand for food and shaping food consumption practices. By engaging with the activities and infrastructures associated with food consumption, such as the provision of meals in public contexts, food processing in our retail and hospitality sectors, and food delivery and distribution services, Manchester can leverage its position to catalyse food system transformation.

The second report¹³³ makes ten recommendations, based on six case studies, aimed at supporting the implementation of a more equitable, zero-carbon food system in Manchester, and concludes that further work is needed to specify coherent pathways for food system reform, particularly to support Manchester's climate change goals.

Manchester Food Board Strategy

Manchester Food Board¹³⁴ is an independent membership group with representatives from across Manchester's economic, health, environment, housing, farming, and social sectors. One of their strategic priorities is to "Reduce the carbon impact of the food system by elimination of avoidable food waste, excess packaging and ineffective utilisation of natural resources."

The research undertaken by the University of Manchester described above was supported by, and has been fed into, the refresh of the Manchester Food Board (MFB) Strategy. This work is identifying actions for the public, private, and voluntary sectors; for communities and individuals; for Manchester Food Board; and for regional and national partners, that will reduce the climate impacts of our food system, organised under the following priorities:

- · Reduce food waste
- Consume more sustainable diets
- Increase the number and improve the quality of food-growing spaces
- Increase the diversity and sustainability of food and drink operations
- Develop shorter food supply chains
- Reduce unnecessary product packaging and single-use plastics
- Support agroecological food production and management practices
- Promote responsible advertising and the promotion of healthy, sustainable food

These actions will align with those for the wider objectives of MFB's Strategy which include improving food security, promoting a vibrant food economy, and facilitating collaboration, research, and innovation.

Decarbonising consumption

The University of Manchester has examined how decarbonising consumption could support Manchester's COVID-19 recovery¹³⁵. Their work brought together academic and grey literature alongside insights generated from two workshops with academics, organisations and citizens held in October 2020 to delve deeper into each of these topics.

The report highlights that cities tend to focus their zero carbon efforts on production-based emissions: those that occur within their boundaries or those associated with their energy supply. This approach leaves a large gap, if it is the sole focus, as it ignores the emissions arising from the consumption of goods and services within the city when these emissions are generated elsewhere. Cities such as Manchester, with an import-based economy, effectively outsource a large amount of their carbon emissions to areas where goods and services are produced if they do not also address these consumption-based emissions.

The work estimates that the carbon footprint of Manchester's consumption-based emissions is at least 1.5 times larger than its production-based footprint, standing at 3.3m tCO2e in

.

¹³³ Manchester Food Mission Part 2 Final.pdf (manchesterclimate.com)

https://www.manchesterfoodboard.co.uk/

^{135 2022} Update to Manchester's Climate Change Framework | Manchester Climate Change

2017 (an update of this calculation by the University of Manchester shows it to be 3.12m tCO2e in 2019; with an average per capita footprint of 5.6 tCO2e).

The work identifies several hotspots¹³⁶ for direct emissions where action should be focused to deliver the greatest impact; these include food and drink, construction, manufactured goods, waste and wastewater, and transport beyond the city. It then outlines specific areas for action against each of these hotspots – some immediate 'low-hanging fruit' and some more comprehensive and ambitious changes.

The actions are not exhaustive, rather they signpost a direction and set out an agenda for further detailed work for policy makers, academics, and the wider Manchester community.

In order to reach zero carbon

We need to **half the city's consumption-based emissions by 2030**, before halving once again by 2036.

We need to **produce goods and services more sustainably**, moving to a circular economy, alongside becoming more **sustainable consumers**.

We need to **reduce waste** production, including unnecessary **food waste**, and manage unavoidable waste as sustainably as possible, maximising reuse and recycling.

Other policy drivers and enablers

Whilst this Update is setting ambitious targets for action, there are a range of related policies at local, regional, and national level that are driving and enabling change of a similar magnitude and pace, including:

- Greater Manchester's Sustainable Consumption and Production Plan¹³⁷ adds detail to the 5-year Environment Plan with four priority areas and target indicators:
 - Moving to a circular economy 38% reduction in industrial emissions by 2025 and a 50% - 77% reduction by 2038.
 - Managing waste as sustainably as possible 65% recycling rate for municipal solid waste and no more than 10% to landfill by 2035.
 - Reducing avoidable food waste working towards the Government's Resources and Waste Strategy ambition of eliminating avoidable waste of all kinds by 2050.
 - Moving to a sustainable lifestyle reduction in residual waste sent to landfill and incineration.
- DEFRA's Resources and Waste Strategy¹³⁸ has been designed to accelerate the transition to a circular economy, to support an effective domestic recycling infrastructure and to tackle the challenges of plastic pollution and food waste. It targets:
 - o Introduction of a deposit return scheme by 2023.
 - Legislation for mandatory separate food waste collections by 2023
 - 75% recycling rate of packaging by 2030
 - o 65% recycling rate for municipal solid waste by 2035
 - Municipal waste to landfill 10% or less by 2035.
- DEFRA's 25 Year Environment Plan¹³⁹ also targets a doubling of resource productivity by 2050.

¹³⁶ 2022 Update to Manchester's Climate Change Framework | Manchester Climate Change

¹³⁷ Sustainable Consumption & Production Plan 2021-2025 (gmgreencity.com)

Resources and waste strategy: at a glance - GOV.UK (www.gov.uk)

At a glance: summary of targets in our 25 year environment plan - GOV.UK (www.gov.uk)

- The Environment Bill¹⁴⁰ includes recommendations to improve waste and resource efficiency, requiring all businesses and non-domestic premises to arrange for the collection of glass, metal, plastic, paper and card and food waste for recycling or composting¹⁴¹.
- The Future of Urban Consumption in a 1.5°C World¹⁴² by C40 Cities states that the consumption-based emissions of cities need to half by 2030, before halving again by 2036, and finally stabilising at 0.7t CO2e per capital by 2050. It identifies a range of interventions to help reduce indirect emissions from key sectors including:
 - Clothing and textiles reduce the number of new clothing items bought each year and reduce supply chain waste
 - o Technology optimise lifetimes of IT equipment
 - Food and beverage reduce household waste, lower meat and dairy consumption, reduce supply chain waste
- A recent Food Strategy policy paper¹⁴³ sets the objective to reduce greenhouse gas
 emissions and the environmental impacts of the food system, in line with the UK's net
 zero commitments and biodiversity targets and preparing for the risks from a
 changing climate.

Challenges

There are significant economic, technical, institutional, societal, and regulatory challenges in transitioning to a zero carbon, climate resilient city, including:

- Shifting the farming system from large scale land and crop productivity, and high
 dependence on pesticides, towards more sustainable practices and more diverse
 food production can pose technological, financial, and skills challenges¹⁴⁴.
- Plant-based foods are often perceived to be more expensive 145 than their non-vegan or vegetarian counterparts.
- 81% of citizens are concerned about climate change, however only 37% realise the connection with wasting food.¹⁴⁶
- Cities often have little direct influence over indirect emissions¹⁴⁷; for example, it is not possible to control the carbon intensity of power used in the manufacturing process of an imported product, or how that product is transported.
- Manufacturing businesses within a value chain often have limited power to change a product's design or packaging; the shift to more circular economies requires collaboration across parties¹⁴⁸ within these chains.
- Indirect emissions are more difficult to estimate and monitor¹⁴⁹, for cities and individuals, meaning that identifying actions and tracking progress is not as accessible as for direct emissions.

¹⁴⁰ https://www.gov.uk/government/publications/environment-bill-2020/10-march-2020-waste-and-resource-efficiency-factsheet-part-3

https://consult.defra.gov.uk/waste-and-recycling/consistency-in-household-and-business-recycling/supporting_documents/Recycling%20Consistency%20Final%20Consultation_May%202021.pdf

https://resourcecentre.c40.org/resources/consumption-based-ghg-emissions
Government food strategy - GOV.UK (www.gov.uk)

¹⁴⁴ dttl cb Food Value Chain Global POV.pdf (deloitte.com)

https://www.vegansociety.com/news/blog/why-does-veganism-have-expensive-reputation

https://wrap.org.uk/taking-action/citizen-behaviour-change/love-food-hate-waste

¹⁴⁷ https://resourcecentre.c40.org/resources/consumption-based-ghg-emissions

¹⁴⁸ https://www.oecd.org/environment/waste/policy-highlights-business-models-for-the-circular-economy.pdf

https://ghgprotocol.org/standards/scope-3-standard

- Individual consumers cannot change the way the global economy operates on their own, however, they can exercise some choice¹⁵⁰ over what they buy.
- The pandemic and online shopping has led to an increase in consumption¹⁵¹
- Meeting circular economy goals requires simultaneous innovations in business models, manufacturing and digital technologies, and changes to the way we interact socially¹⁵².

Co-benefits of action

Adaptation and resilience

- Increasing local food production helps build the city's resilience to disruptive events in the global supply chain 153 often caused by climate change, increasing food security.
- Agroecological farming practices¹⁵⁴ protect our soil, restore biodiversity, reduce water stress, and produce more nutritious food.
- Adaptation measures can help to reduce negative impacts of climate change on the food system and ecosystems¹⁵⁵
- Businesses moving towards more circular business models will reduce their exposure to market volatility and supply chain disruption often caused by climate change.

Health and wellbeing

- The move to a more sustainable food system¹⁵⁶ can aid in tackling food poverty by providing equal access to healthy, affordable, and appropriate meals for all.
- Community participation in local food growing can facilitate physical activity as well as healthier food options. Participation can also reduce stress, improve mood, and increase confidence¹⁵⁷.
- Eating local, seasonably produced food, consuming more vegetables, and choosing more sustainable meat and fish, can help to reduce the risk of death associated with heart disease, diabetes, and stroke, and tackle obesity.

Inclusive, zero carbon and climate resilient economy

- The Our Manchester Industrial Strategy¹⁵⁸ positions the development of our low carbon technology sector and clean growth across all sectors as a priority; these actions will help to reduce both direct and indirect emissions and create local job opportunities.
- Supporting local SMEs not only reduces emissions associated with logistics but also helps to circulate wealth in the local economy¹⁵⁹.

¹⁵⁰ https://www2.deloitte.com/uk/en/pages/consumer-business/articles/the-covid-19-pandemic-may-accelerate-the-climate-change-transition.html

¹⁵¹ https://www2.deloitte.com/uk/en/pages/consumer-business/articles/the-covid-19-pandemic-may-accelerate-the-climate-change-transition.html

https://www.eea.europa.eu/publications/a-framework-for-enabling-circular

https://cityco.com/cms/wp-content/uploads/2021/02/MFB-Policy-Statement.pdf

¹⁵⁴ https://www.soilassociation.org/causes-campaigns/a-ten-year-transition-to-agroecology/what-is-agroecology/

¹⁵⁵ https://www.ipcc.ch/srccl/chapter/chapter-5/

https://foodfoundation.org.uk/

¹⁵⁷ https://www.mind.org.uk/information-support/tips-for-everyday-living/nature-and-mental-health/how-nature-benefits-mental-health/

¹⁵⁸ https://www.manchester.gov.uk/downloads/download/7156/our manchester industrial strategy

https://www.theguardian.com/money/2013/dec/06/shop-locally-small-business-saturday-seven-reasons

• Increasing recycling rates has the potential to create more jobs. If a target of a 70% recycling rate is reached in the UK, 50,000 new jobs 160 could be created.

Examples of good practice

Although the challenges are great in transitioning to a zero carbon, climate resilient city, there are many examples of good practice from within Manchester and the wider city region, including:

- Manchester Healthy Schools¹⁶¹ and Growing Manchester¹⁶² are among the many local projects supporting residents and communities to grow their own food and cook healthy, sustainable meals, helping to reduce food waste.
- Manchester City Council's procurement practices include a 10% weighting for environmental performance to help reduce emissions through the supply chain.
- Plastic Free GM is a campaign to ask businesses, organisations, and individuals to pledge to eliminate avoidable single use plastics¹⁶³
- Three Renew Shops have been opened across Greater Manchester in a partnership between GMCA and Suez. They sell pre-loved household items that have been donated by residents at their local waste recycling centre¹⁶⁴.
- Bee Net Zero¹⁶⁵ connects businesses in Manchester to expert advice and support on sustainable product and packaging design, material efficiency in operations, and business model and value chain innovation to support the circular economy.
- Tools such as Corporate Value Chain Standard¹⁶⁶ help businesses to better measure and manage indirect emissions through supply chains.

Recommended Actions

To achieve our climate goals, action needs to be taken urgently and by everyone – by government at local and national level, by institutions and organisations in the public, private and voluntary sector, and by residents and communities across the city.

These recommended actions have been co-designed with stakeholders across the city to provide clear guidance to all sectors on how they can play their full part in tackling the climate crisis. They should all be read in the context of the need for urgent action at scale.

To be delivered locally, where direct control lies in Manchester:

- Indirect emissions 1. Public, private and third sector organisations to **implement**sustainable food policies and procurement practices to encourage more sustainable diets, and to reduce food miles and unnecessary food waste.
- Indirect emissions 2. Food and drink businesses to implement **food waste reduction plans** and increase the amount of surplus consumed via food technology redistribution services such as Olio.
- Indirect emissions 3. Manchester City Council (MCC) to **increase access to food growing spaces** at local level for individuals, communities, and businesses, for example through the Local Plan.

Plastic Free GM - GM Green City

¹⁶⁰ https://friendsoftheearth.uk/sustainable-living/7-benefits-recycling

Healthy Schools (manchesterhealthyschools.nhs.uk)

¹⁶² growing Manchester (sowthecity.org)

¹⁶⁴ Renew Shops are open - Recycle for Greater Manchester: Recycle for Greater Manchester

¹⁶⁵ Bee Net Zero | The journey to becoming Net Zero

https://ghgprotocol.org/standards/scope-3-standard

- Indirect emissions 4. MCC to lead delivery of commitments made in the **Glasgow Food and Climate declaration**.
- Indirect emissions 5. MFB to complete an exploratory study into **shortening the supply chains** of food used by people of ethnic minority backgrounds in Manchester and to investigate the improvement of sustainable sourcing for ethnically diverse foods ¹⁶⁷.
- Indirect emissions 6. Manchester's **hospitality and food service** sector to reduce food waste, with support from campaigns like WRAP's Guardians of Grub¹⁶⁸.
- Indirect emissions 7. Manchester residents to reduce food waste and stretch budgets, with support from campaigns like WRAP's **Love Food Hate Waste** ¹⁶⁹.
- Indirect emissions 8. Businesses to apply **sustainable design to products and packaging** and improve the **resource efficiency** of their operations and value chains, to minimise indirect emissions and eliminate waste at source.

 This is particularly relevant to the manufacturing, textiles, construction and food and drink sectors.
- Indirect emissions 9. Manchester Climate Change Partnership (MCCP) to work collaboratively on the adoption of **sustainable procurement** practices, with particular focus on supporting local SMEs to reduce their carbon footprints.
- Indirect emissions 10. Residents to become more **informed consumers**, reducing their purchases of new clothing, consumer electronics and other manufactured goods and services.
- Indirect emissions 11. All organisations and individuals to **minimise water use**, protecting this valuable resource and reducing the emissions associated with transporting and treating it.
- Indirect emissions 12. All organisations and individuals to **reduce waste production** and increase **reuse** and **recycling** rates.
- Indirect emissions 13. Retailers to help reduce plastic waste by supporting consumers with **reusable water bottles** through campaigns like Refill¹⁷⁰.
- Indirect emissions 14. MCCP members to work together to **promote sustainable lifestyles** through their employees, and outreach networks.
- Indirect emissions 15. Manchester Climate Change Agency to continue with academic partners to improve our understanding of the city's consumption-based emissions, including via the University of Leeds work using economic data.

To work on at city-region level, with Greater Manchester partners:

Indirect emissions 16. Manchester University **NHS Foundation Trust** (MFT) to lead by example through the healthy enhancement of food and drink provision for patients, staff, and visitors within canteens, vending and retail outlets on NHS sites.

https://democracy.manchester.gov.uk/documents/s34696/Climate%20Change%20-

^{%20}Food%20and%20Health.pdf

¹⁶⁸ https://guardiansofgrub.com/

https://www.lovefoodhatewaste.com/

¹⁷⁰ Retailers and brands | Refill | See which brands and retailers joined Refill

- Indirect emissions 17. Bee Net Zero partners to continue to **help local businesses go green**, with targeted support for small and medium-sized enterprises.
- Indirect emissions 18. Greater Manchester Combined Authority (GMCA) to help drive down overall rates of waste production and **drive-up rates of reuse and recycling**, including food waste.
- Indirect emissions 19. GMCA to deliver the commitments in the Sustainable Consumption and Production Plan encourage sign ups to **Plastic Free GM**¹⁷¹.

To advocate for national government to do:

- Indirect emissions 20. **Fund business support** programmes and initiatives that enable organisations of all sizes and in all sectors to take effective action to reduce their indirect emissions and shift to a circular economy.
- Indirect emissions 21. Develop a **standardised labelling system** to inform consumers about the environmental and climate impacts of goods, extending the electronics rating system to other products, including food.
- Indirect emissions 22. Deliver national **behaviour change campaigns** to encourage consumer behaviour change around goods and services associated with hotspots for consumption-based emissions.
- Indirect emissions 23. Support development of **more trackable and accurate data** on indirect emissions and increase requirements for them to be included in **financial disclosures**.
- Indirect emissions 24. Ensure the UK maintains high quality food standards which minimise climate impacts in **trade deals**.
- Indirect emissions 25. Ensure that **regulatory frameworks are coherent** and fit to support a move towards a more circular economy¹⁷²

To do differently, where there are opportunities to innovate:

- Indirect emissions 26. Deliver **materials innovation** for the circular economy, with particular focus on plastics (including food packaging) and textiles.
- Indirect emissions 27. Increase uptake of **data-enabled technology** to enable supply chain partners to share product information, optimise product life, trace raw materials, track and reduce waste.

Aviation

Sub-objective:

We want the emissions from all flights from Manchester Airport to be fully aligned with the Paris Agreement. We believe this means operating within a limited carbon budget for UK aviation, as part of a wider international budget.

Current emissions

Whilst aviation emissions, i.e., emissions from aircraft, are not part of Manchester's carbon budget, it is recognised that aviation emissions must be tackled as part of ensuring that the city, and the UK overall, play their full part in delivering the Paris Agreement.

¹⁷¹ https://gmgreencity.com/projects-and-campaigns/plastic-free-gm/

 $[\]frac{172}{\text{https://www.oecd.org/environment/waste/policy-highlights-business-models-for-the-circular-economy.pdf}}$

The 2021 Manchester Climate Change Annual Report 173 outlined the impact of the COVID-19 pandemic on aviation, with emissions from flights departing Manchester Airport reducing by 91% in 2020 compared to 2019, and emissions from flights departing from all UK airports falling by 75% over the same period.

Now that lockdowns and travel restrictions have lifted, we fully expect to see some upturn in aviation emissions to be reported in the 2022 Annual Report.

In order to reach zero carbon

We need to work collaboratively across the aviation industry, with other core cities, national government, and international partners to ensure aviation emissions are reduced in line with the Paris Agreement.

We need to enable and encourage residents and businesses to make informed **choices** about their travel behaviours, including an understanding of the climate impacts.

Other policy drivers and enablers

Whilst this Update is setting ambitious targets for action, there are a range of related policies at local, regional, and national level that are driving and enabling change of a similar magnitude and pace, including:

- Decarbonisation Roadmap: A Path to Net Zero¹⁷⁴ a report from Sustainable Aviation, a coalition of UK airlines, airports, and manufacturers, that outlines how the UK aviation industry can achieve net zero by 2050 including through sustainable aviation fuels, introduction of known and new more efficient aircraft, and better air traffic management and operating procedures. Interim targets were also published 175.
- Flightpath to the future: a strategic framework for the aviation sector 176 sets out the commitment to include international aviation and shipping emissions in the UK's sixth carbon budget (2033-2037) for the first time.
- The Sixth Carbon Budget 177 from the Climate Change Committee (CCC) recommended that aviation emissions in 2030 should be 20% below 2019 levels. without carbon offsetting or removal.
- The UK government's Jet Zero Strategy¹⁷⁸ sets a goal for net zero UK aviation emissions by 2050, acknowledging there are multiple pathways to achieve this: commits to five year delivery plans structured around three principles (international leadership, delivered in partnership, and maximising opportunities) and six measures (system efficiencies, sustainable aviation fuels, zero emission flight, markets and removals, influencing customers, and addressing non-CO2); introduces a CO2 emissions reduction trajectory to 2050; sets a target for all domestic flights to reach net zero by 2040 and for all airport operations to be zero emission by 2040; commits to have at least five UK sustainable aviation fuel (SAF) plants under construction by 2025 and a SAF mandate in place with a target of at least 10% SAF by 2030. Finally, it commits to monitor progress on an annual basis, followed by a major review every five years, and undertakes to maximise opportunities to deliver wider benefits in jobs, skills, and investments that these new technologies will bring.

¹⁷³ MCCA Annual Report 2021 Final.docx (manchesterclimate.com)

¹⁷⁴ SustainableAviation CarbonReport 20200203.pdf

https://www.sustainableaviation.co.uk/news/uk-aviation-industry-strengthens-commitment-to-achieving-netzero-and-launches-first-interim-decarbonisation-targets/

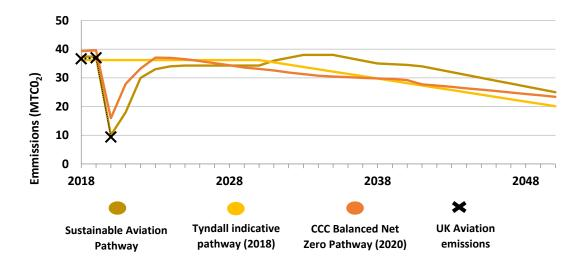
¹⁷⁶ Flightpath to the future: a strategic framework for the aviation sector - GOV.UK (www.gov.uk)

¹⁷⁷ https://www.theccc.org.uk/publication/sixth-carbon-budget/

¹⁷⁸ jet-zero-strategy.pdf (publishing.service.gov.uk)

The COP26 Declaration by the International Aviation Climate Ambition Coalition¹⁷⁹ emphasises that international action on tackling aviation emissions is essential given the global nature of the sector and that co-operation by states and aviation stakeholders is critical for reducing the aviation sector's contribution to climate change.

Graph 12 shows the emission reduction pathways proposed for UK aviation by the CCC and Sustainable Aviation, alongside the indicative pathway developed by the Tyndall Centre.



Challenges

There are significant economic, technical, institutional, societal, and regulatory challenges in decarbonising our aviation, including:

- Reconciling a city's climate change responsibilities with having a major international airport that brings significant employment, business, cultural and tourism benefits, within its boundaries.
- Regional policies that unilaterally impose costs in one region that are not shared
 nationally or internationally can distort the aviation market, resulting in emissions
 being displaced to another city, as travellers chose a different airport, rather than
 creating a reduction in aviation emissions. As such, decarbonising aviation must be
 tackled collectively at a holistic national and industry-wide level.

Examples of good practice

Although the challenges are great in transitioning to a zero carbon, climate resilient city, there are examples of good practice within Manchester, and across the UK, including:

- Jet Zero Council¹⁸⁰ a partnership between industry and government with the aim of achieving zero emission transatlantic flight within a generation and delivering new technologies and innovative ways to cut aviation emissions. Manchester Airport Group are a founding member of this Council and the Jet Zero Strategy¹⁸¹ was published in July 2022.
- The infrastructure to access the airport, and Airport City, has been made more accessible via public transport and walking and cycling, including a new pedestrian

¹⁷⁹ COP 26 declaration: International Aviation Climate Ambition Coalition - GOV.UK (www.gov.uk)

www.gov.uk/government/groups/jet-zero-council

¹⁸¹ jet-zero-strategy.pdf (publishing.service.gov.uk)

- and cycle bridge over the motorway link, enabling more sustainable transport choices to be made when travelling to/from the airport.
- In 2022, Manchester Airports Group (MAG)¹⁸² became the first airport operator to be named a Financial Times European Climate Leader two years in a row and was the only one to feature on the list. In 2021, MAG was named the highest performing transport organisation, ranking 37th out of 300. In response to the Jet Zero Strategy, MAG has announced a series of new pledges on education, research, technology, sustainable aviation fuel and airspace modernisation to help drive the industry towards net zero aviation.

MCCP Agreement

To support the common aim of establishing Manchester Airport, and the city of Manchester, as a national and international leader in sustainable aviation, Manchester Climate Change Partnership has worked together to develop and commit to the following agreement:

To work with the UK Government and other stakeholders to ensure that emissions from flights are kept within a carbon budget for UK aviation that is fully aligned with the Tyndall budget and the Paris Agreement (the "UK Aviation Budget"). This includes flights by Manchester citizens, businesses and other organisations, and all flights from airports in which the city has a stake.

As with the Manchester Climate Change Framework as a whole, the following principles underpin our approach to this sub-objective:

- The principle of urgency, to ensure that high impact actions are taken in the short term to minimise cumulative emissions and their climate effects.
- The precautionary principle, to ensure that we are confident of remaining within the UK Aviation Budget by only adopting proven measures, while also supporting research into innovative approaches.
- The principle of equity, to ensure fair access to transport and an equitable distribution of the remaining global carbon budget.

To meet this sub-objective, we will pursue the following actions:

- Empower citizens, businesses, and other organisations to understand the climate impact of their aviation practices and take action to reduce it
- Engage and collaborate with national government, regulatory agencies, other cities and the industry to ensure aviation emissions remain within the UK Aviation Budget
- Monitor progress through emissions reporting and budgeting, track the contribution of mitigation measures, and periodically review the underpinning science
- Recommend actions to ensure that the city plays its fair part in keeping aviation emissions within the UK Aviation Budget, while mitigating the risk of redistributing flights, emissions and associated social and economic benefits

In support of this agreement, Manchester Climate Change Agency will engage with members of the Core Cities network, especially those with an airport within their boundaries, to develop a common approach to aviation emissions.

. .

¹⁸² Manchester Airport supports Government's Jet Zero Strategy with new pledges for a more sustainable aviation sector

ADAPTATION & RESILIENCE

Headline objective:

To adapt the city's buildings, infrastructure, and natural environment to the changing climate and to increase the climate resilience of our residents and organisations.

Introduction

Bold action on climate change mitigation is vital, as described in the previous section of this Update; however, the global and local climate is already changing, with many climate impacts already 'locked in' 183 and deemed irreversible even under the most ambitious emissions reduction scenarios.

Climate change creates risks for our communities, buildings, critical infrastructure, wider economy, and natural environment; yet we do not fully understand the impacts we face at local level and so cannot plan and prioritise effective action.

The costs relating to climate disasters, such as flooding and wildfires, are unplanned and largely unaccounted for on most balance sheets in the public and private sector; we need to monetise the impact of climate change 184 to help incentivise action that builds resilience and avoids stranded assets.

To adapt well, a holistic approach must be taken, where measures that build resilience are integrated with actions that reduce emissions across all sectors, with particular focus on protecting the most vulnerable.

The climate is changing now

The latest evidence report¹⁸⁵ that feeds into the UK's Climate Change Risk Assessment¹⁸⁶ sets out the following observed changes to England's climate:

| Variable | Observed change in England |
|----------------------------|--|
| Average annual temperature | Increase of 0.9°C from mid-1970s to mid-2010s |
| Annual mean rainfall | Increase of 4.5% from mid-1970s to mid-2010s |
| Sunshine | Increase of 9.2% from mid-1970s to mid-2010s |
| Weather extremes | UK-wide increase in extreme heat events Little vidence yet on changes in extreme rainfall |
| Sea level rise | UK-wide increase of ~1.4mm per year since 1901 (16cm to date) |

In addition, the Climate Change Committee's (CCC) Independent Assessment of UK Climate Risk¹⁸⁷ identifies that:

- Global and UK average land temperatures have risen by around 1.2°C since the 1850-1900 period.
- Episodes of extreme heat are becoming more frequent, with the chance of a hot summer like 2018 now up to 25% per year, compared to less than 10% a few decades ago.
- 5.2 million homes and businesses are now at risk from flooding.

¹⁸³ https://gca.org/wp-content/uploads/2021/09/Communique_High-Level-Dialogue.pdf

https://www.lse.ac.uk/granthaminstitute/explainers/what-are-stranded-assets/

www.ukclimaterisk.org/wp-content/uploads/2021/06/CCRA-Evidence-Report-England-Summary-Final.pdf

¹⁸⁶ UK Climate Change Risk Assessment 2022 (publishing.service.gov.uk)

www.theccc.org.uk/wp-content/uploads/2021/07/Independent-Assessment-of-UK-Climate-Risk-Advice-to-Govt-for-CCRA3-CCC.pdf

Future projections for the UK's climate 188, as modelled by the UK Met Office, tell us to expect:

- Hotter, drier summers with +5.6°C summer mean daily temperature
- Warmer, wetter winters with +28% winter mean precipitation
- More frequent and intense weather events, including heatwaves and floods

The picture locally is the same, with climate changes being felt in Manchester and projected to increase and intensify:

- Flooding is Manchester's biggest climate risk:
 - Approximately 10,000 homes are at flood risk in Manchester¹⁸⁹
 - Storm Christoph in January 2021 led to 3,000 properties across Didsbury and Northenden being evacuated¹⁹⁰
 - In February 2022, the UK's Met Office named three major storms in one week for the first time
 - These events saw Manchester experience disruption to critical infrastructure services, including increased sewer flooding incidents¹⁹¹
- Rising temperatures are an increasing risk for the city:
 - July 2022 saw the highest maximum recorded temperature in Manchester at 38°C¹⁹², and the UK Met Office issued its first 'extreme heat' weather warning¹⁹³
- Periods of water scarcity are projected to become more prevalent:
 - During 2018, 2020 and 2021 the North West experienced extremely hot, dry weather coupled with significantly increased demand for water over the summer¹⁹⁴, leading to temporary use bans in Manchester

The evidence for the third UK Climate Change Risk Assessment (CCRA3) identified eight top risks for England ¹⁹⁵ based on the urgency of additional action, the gap in adaptation planning across the UK, imminent opportunities for integrating adaptation action into upcoming major policy commitments, and the opportunity to avoid lock in where major developments are taking place now. These are:

- Risks to the viability and diversity of terrestrial and freshwater habitats and species from multiple hazards.
- Risks to soil health from increased flooding and drought
- Risks to natural carbon stores and sequestration from multiple hazards, leading to increased emissions
- Risks to crops, livestock, and commercial trees from multiple climate hazards
- Risks to supply of food, goods, and vital services due to climate-related collapse of supply chains and distribution networks
- Risks to people and the economy from climate-related failure of the power system
- Risks to human health, wellbeing, and productivity from increased exposure to heat in homes and other buildings

Page 54 of 83

¹⁸⁸ https://www.metoffice.gov.uk/weather/climate-change/effects-of-climate-change

https://thefloodhub.co.uk/greater-manchester/#section-2

 ¹⁹⁰ https://democracy.manchester.gov.uk/documents/s30078/Approach%20to%20Flood%20Prevention%20and%
 20Management.pdf
 191 https://www.unitedutilities.com/corporate/responsibility/environment/climate-change/climate-change-

¹⁹¹ https://www.unitedutilities.com/corporate/responsibility/environment/climate-change/climate-change-adaptation/

¹⁹² https://www.manchesterworld.uk/news/weather/manchester-record-temperature-what-is-hottest-weather-ever-recorded-how-does-it-compare-to-uk-record-3774584

¹⁹³ https://www.manchestereveningnews.co.uk/news/greater-manchester-news/met-office-extends-extreme-weather-24474624?int source=mantis rec rhc&int medium=web&int campaign=more like this rhc

https://www.unitedutilities.com/globalassets/documents/pdf/summary-of-our-drought-plan-2022.pdf

https://www.ukclimaterisk.org/independent-assessment-ccra3/technical-report/

Multiple risks to the UK from climate change impacts overseas

The Climate Change Committee's progress report¹⁹⁶ to Parliament in 2022 also raised the increasing need for adaptation action across the UK economy and key sectors, and urges the Government to:

- Take urgent steps to ensure the UK is ready for our changing climate
- Demonstrate how the top eight priority risks are being addressed
- Set out how adaptation is being integrated into policy across all departments
- Develop a detailed monitoring and evaluation framework.

Green Infrastructure and Nature-based Solutions

Green infrastructure (GI) and nature-based solutions (NBS) are identified as one of six priority areas in Manchester's Climate Change Framework.

The city's green infrastructure includes our public green spaces, parks, gardens, trees and woodlands, rivers, canals, and lakes, growing spaces, green roofs and green walls, and sustainable urban drainage systems, for example: ponds, rain gardens, ditches and swales.

The term nature-based solutions refer to the sustainable management and use of natural features and processes to tackle challenges such as climate change, water pollution, biodiversity loss, and disaster risk management.

GI and NBS have an essential role to play in helping Manchester to meet its climate change objectives, both adapting the city to the changing climate (by helping to manage flood risk and heat stress) and helping to reduce our CO2 emissions (to stay within our carbon budget we need to become a net remover of carbon).

They are addressed within this section of the Update as they are a critical part of helping the city to adapt to climate change and build resilience to extreme weather events.

In order to adapt

We need to **understand our exposure to climate change risk** and make detailed plans that support all our residents, all parts of our city, its economy and natural environment to adapt.

This includes prioritising action to ensure our **critical infrastructure is resilient** to climate change and ensuring our most **vulnerable communities are protected**.

We need to ensure all the investments we make are resilient to climate change and we need to develop innovative models to **unlock new private investment** for adaptation.

Update on research and initiatives

Since publication of the Framework, Manchester Metropolitan University, Manchester Climate Change Agency (MCCA) and members of Manchester Climate Change Partnership's (MCCP) Adaptation and Resilience Advisory Group 197 have collaborated on the following research and initiatives:

Manchester's climate risk: a framework for understanding hazards & vulnerability 198

This work identifies the key weather-related hazards in Manchester and how these will be amplified by climate change.

¹⁹⁶ https://www.theccc.org.uk/publication/2022-progress-report-to-parliament/

Manchester Climate Adaptation and Resilience Advisory Group | Manchester Climate Change

^{198 2022} Update to Manchester's Climate Change Framework | Manchester Climate Change

It sets out the direct impacts these hazards are likely to have on the city's people, communities, health, energy consumption, water supply, buildings, economic activity, transport and other critical infrastructure, and natural environment.

In doing so, it establishes a structure to support a comprehensive assessment of the city's vulnerabilities to climate change and an evaluation of our capacity to respond to these threats.

It recognises that we must intensify our collective effort to understand the complex interactive implications of a changing climate, in order that we can prioritise where adaptation action will have the most benefit and calls for a comprehensive risk assessment to be carried out at city-scale.

Manchester Climate Ready: risk, resilience, and adaptation 199

This work outlines the global to local policy drivers on climate adaptation, proposes a broad vision for progressive climate resilience in Manchester, identifies the key characteristics of such a resilient city, and seven principles to guide both ambition and practical action.

It sets out the following vision for a climate resilient Manchester:

Our vision for a more climate resilient Manchester will enhance the capacity of the entire city - our buildings, infrastructure, green and blue space, businesses, and people - to adapt to future climate shocks and stresses.

Our pursuit of climate resilience will be aligned with other progressive agendas that aspire to create a healthier, happier, and a more socially just city, and to produce sustainable, inclusive, and green economic growth.

The work also details a series of characteristics of a climate resilient city, where action reduces the systemic causes of vulnerability, is pursued by the whole of society, is informed by a comprehensive assessment of climate risk, takes account of future risk, targets interventions toward those most in need, ensures a legacy of climate resilience, avoids unintended adverse consequences ('maladaptation') and 'lock-in' to decisions, delivers adaptation measures beyond the city's boundaries, and capitalises on the co-benefits of climate adaptation interventions.

It identifies seven principles to catalyse coherent action and to assess progress:

- 1. Enhance leadership and strategic capacity to pursue progressive resilience and adaptation action across the city
- 2. Develop detailed understanding of the implications of, and vulnerabilities to, exposure to climate change.
- 3. Embed progressive climate resilience ambition and action across the city, including governance, policy, and practice.
- 4. Enable individuals, communities, service providers and businesses to adopt and integrate adaptation measures.
- 5. Embed and enhance green and blue infrastructure to support climate resilience and adaptation.
- 6. Ensure our urban environment, including buildings and urban infrastructure, is climate resilient.
- 7. Encourage research, innovation, and reflective practice to support our progress in creating a more resilient Manchester.

The work also identifies specific actions against each of these principles for different stakeholders to follow.

^{199 2022} Update to Manchester's Climate Change Framework | Manchester Climate Change

Manchester Climate Ready (MCR) website²⁰⁰.

To help bring action to life, a range of examples of adaptation measures will be published from members of the Manchester Climate Change Partnership.

MCCA is also working with:

The Met Office on:

- A City Pack²⁰¹ to forecast climate projections at local level and to highlight the importance of addressing climate risk.
- A heat mapping tool to give the city a better understanding of its exposure and vulnerability to heat over time.

The University of Exeter on:

 A Local Climate Adaptation Tool²⁰² (LCAT) that is intended to recommend adaptation action that will support improvements in health and wellbeing.

Other policy drivers and enablers

Whilst this Update is setting ambitious targets for action, there are a range of related policies at local, regional, and national level that are driving and enabling change of a similar magnitude and pace, including:

- Manchester's Green and Blue infrastructure strategy refresh²⁰³ embeds the role of our natural environment in supporting climate resilience and adaptation.
- Greater Manchester's Strategic Flood Risk Assessment²⁰⁴ provides a framework for flood risk management across the city-region, including identification of key strategic flood risks plus existing and planned interventions.
- Greater Manchester Resilience Strategy 2020-30²⁰⁵ sets out the vision for a resilient Greater Manchester; the Greater Manchester 5-Year Environment Plan²⁰⁶ includes a priority to ensure 'our resilience and adaptation to climate change'; and Places for Everyone²⁰⁷ refers to climate resilience and adaptation throughout.
- The Climate Change Act (2008)²⁰⁸ provides a framework for mitigating and adapting to climate change. It requires the completion of a five-yearly Climate Change Risk Assessment (CCRA)²⁰⁹, with a National Adaptation Programme establishing how risks will be addressed. Additionally, the Act provides an 'Adaptation Reporting Power' requiring public bodies and infrastructure operators providing key services to report actions being taken to address climate impacts.
- The Glasgow Climate Pact emphasises the urgency of scaling up climate adaptation through local, regional, and national planning.²¹⁰

²⁰⁰ https://www.manchesterclimateready.com

²⁰¹ https://www.metoffice.gov.uk/binaries/content/assets/metofficegovuk/pdf/research/spf/manchester-city-pack_august-2022.pdf

https://thentrythis.org/projects/climate-and-health-tool/

²⁰³ https://www.manchester.gov.uk/downloads/download/7456/2022 green and blue infrastructure refresh

https://www.manchesterclimate.com/sites/default/files/Climate%20vulnerability%20framework.pdf

²⁰⁵ Greater Manchester Resilience Strategy 2020 - 2030 (greatermanchester-ca.gov.uk)

²⁰⁶ https://www.greatermanchester-ca.gov.uk/media/1986/5-year-plan-branded 3.pdf

https://www.greatermanchester-ca.gov.uk/what-we-do/planning-and-housing/places-for-everyone/

https://www.legislation.gov.uk/ukpga/2008/27/contents

www.theccc.org.uk/wp-content/uploads/2021/07/Independent-Assessment-of-UK-Climate-Risk-Advice-to-Govt-for-CCRA3-CCC.pdf

²¹⁰ https://unfccc.int/sites/default/files/resource/cop26_auv_2f_cover_decision.pdf

- The Environment Agency's Flood and Coastal Erosion Risk Management Strategy²¹¹ and Strategy Action Plan²¹² sets out how they will deliver a £5.2 billion capital investment programme allocated to flooding and coastal erosion by 2027²¹³.
- The UK Infrastructure Bank's Strategic Plan²¹⁴ sets out how it will explore projects that make the UK's infrastructure more resilient to climate change and better adapted to future risks - including the impact of climate change on financial assets.
- The Bank of England published its first climate stress tests in 2022²¹⁵, highlighting the need for UK banks and insurers to act on climate change to avoid climate-related losses.
- Greening Finance: A Roadmap to Sustainable Investing²¹⁶ is suggesting that mandatory requirements to the pensions and investment sectors to assess and disclose climate risk on portfolios, will help shift financial flows to align with a netzero, nature-positive economy.
- The Government's green taxonomy²¹⁷ will help to tackle greenwashing by providing a framework for sustainable financial disclosure.

Challenges

There are significant economic, technical, institutional, societal, and regulatory challenges in transitioning to a zero carbon, climate resilient city, including:

- There are limitations in information and awareness of climate risk and a lack of clarity on ownership of risk management and response.
- DEFRA's survey What does a well-adapted England look like?²¹⁸ found that people in Greater Manchester need more information on the risks associated with climate change and the type of actions they can take. This lack of awareness applies across sectors²¹⁹.
- Quantifying the risks and costs associated with climate change is in its infancy with gaps in standardised data and reporting; this makes it difficult to quantify the benefit of adaptation and resilience measures which would incentivise action.
- A future with a changing climate contains innate uncertainty and makes adaptation complex in terms of planning, setting targets for and catalysing action. This particularly impacts on private investment into adaptation, which are costly and resource intensive, and need confidence in climate risk modelling²²⁰ to unlock.

²¹¹ https://www.gov.uk/government/publications/national-flood-and-coastal-erosion-risk-management-strategy-forengland--2

²¹²https://assets.publishing.service.gov.uk/government/uploads/system/uploads/attachment_data/file/985128/FC ERM Strategy Action Plan 2021.pdf#:~:text=The%20Flood%20and%20Coastal%20Erosion%20Risk%20Mana gement%20%28FCERM%29,Coastal%20Erosion%20Risk%20Management%20Strategy%20for%20England%2 0%28the

²¹³ https://www.gov.uk/government/news/environment-agency-sets-out-roadmap-for-more-flood-and-climateresilient-nation

²¹⁴ https://www.ukib.org.uk/strategic-plan

https://www.bankofengland.co.uk/stress-testing/2022/results-of-the-2021-climate-biennial-exploratory-scenario

²¹⁶https://assets.publishing.service.gov.uk/government/uploads/system/uploads/attachment_data/file/1031805/C CS0821102722-006 Green Finance Paper 2021 v6 Web Accessible.pdf

217 UK Green Taxonomy – GTAG (greenfinanceinstitute.co.uk)

https://www.ukclimaterisk.org/wp-content/uploads/2020/10/2020-10-20-ls-the-UK-on-track-to-adapt-toclimate-change-Conference-Summary-1.pdf

²¹⁹ https://www.ukcip.org.uk/wp-content/PDFs/UKCIP Business.pdf

https://www.ipcc.ch/site/assets/uploads/2018/02/WGIIAR5-Chap17_FINAL.pdf

- Currently, the largest share of investment into resilience goes into the post eventemergency response and recovery, much of which is held by the public sector²²¹. This needs to be expanded to include de-risking investment to attract private finance.222
- Adaptation measures can take time to plan and implement, especially for infrastructure and nature-based solutions, which means change has to happen quickly to avoid 'lock-in' to high levels of risk in 2050 and beyond. 223
- Adaptation metrics are essential for tracking progress²²⁴ but current data and tools are partial and fragmented²²⁵ which makes benefits difficult to assess.
- Future Homes Standards and building regulations²²⁶ are not proposing to cover climate adaptation measures within new and existing buildings, focusing only on reducing greenhouse gas emissions.

Co-benefits of action

The systemic transitions required within cities are complex and interlinking. This creates challenges but also means that action to increase our resilience to climate change can deliver additional benefits to reducing our emissions, improving the health and wellbeing of our communities, and delivering an inclusive and sustainable economy.

Staying within our carbon budget

- Nature-based solutions that build resilience to climate change can also deliver zero carbon benefits in the form of carbon sequestration.
- Without consideration of the future weather and climate conditions, aspects of the UK's transition to zero carbon are at risk of failure²²⁷.

Health and wellbeing

- Adaptation and resilience that is targeted through a comprehensive risk assessment will deliver benefits to those communities most at risk, including from heat stress, flooding and extreme weather events.
- Nature-based solutions that build resilience can also provide access to good quality green space which supports health and wellbeing and enhances quality of life.
- Increased tree coverage in urban areas can help to mitigate extreme heat and therefore reduce the health impacts associated.

Inclusive, zero carbon and climate resilient economy

Action to build climate resilience helps to grow the green technology and services sector which brings growth and job opportunities for Manchester, especially in sectors such as construction, water, infrastructure, and nature conservation²²⁸.

²²¹ https://www.lse.ac.uk/granthaminstitute/publication/multiple-resilience-dividends-at-the-community-level-acomparative-study-on-disaster-risk-reduction-interventions-in-different-countries/
222 Unlocking Private Investment in Climate Adaptation and Resilience (worldbank.org)

https://www.theccc.org.uk/uk-action-on-climate-change/adapting-to-a-warmer-uk/

²²⁴ https://unepccc.org/wp-content/uploads/2019/09/adaptation-metrics-current-landscape-and-evolvingpractices.pdf
225 https://link.springer.com/article/10.1007/s11027-014-9627-7

https://www.gov.uk/government/consultations/the-future-homes-standard-changes-to-part-l-and-part-f-of-thebuilding-regulations-for-new-dwellings

²²⁷ www.theccc.org.uk/wp-content/uploads/2022/06/Progress-in-reducing-emissions-2022-Report-to-Parliament.pdf

https://www.theccc.org.uk/publication/uk-housing-fit-for-the-future/

- Businesses that have adapted to climate change and built resilience will be less likely to experience disruption and the costs associated with this.
- Investing in resilience is good for business²²⁹ with estimates indicating cost-benefit ratios up to 1:10. Recent research²³⁰ shows that this topic is high on the agendas of CEOs with 79% adjusting supply chains to reduce risk.

Examples of good practice

Although the challenges are great in transitioning to a zero carbon, climate resilient city, there are many examples of good practice within Manchester, the wider city-region and across the UK, including:

- Northern Gateway development²³¹: now called Victoria North²³², on the River Irk, is investing over £16m into flood mitigation and river works alongside major enhancements to the existing green spaces.
- Mayfield development²³³: will include a new multifunctional city park that provides recreation space, manages flood water, and increases biodiversity.
- Manchester City Council's Climate Change Action Plan²³⁴ has set a target of net 1,000 new trees, 1,000 new hedge trees and 4 community orchards a year on known schemes on public or partner land.
- Manchester City Council's Highways team are integrating Sustainable Urban Drainage (SuDS) into schemes such as 'Glade of Light' Manchester Memorial Gardens to treat and attenuate flows before discharging into the nearby River Irwell.
- The GrowGreen²³⁵ project has delivered a new community 'sponge park' in West Gorton which demonstrates how nature-based solutions such as swales, bioretention tree pits, rain gardens and permeable paving can be used to address climate issues like surface water flooding.
- Manchester is a signatory to the Edinburgh Declaration on post-2020 global biodiversity framework²³⁶ which tackles the twin challenges of climate change and biodiversity loss by integrating nature-based solutions into city planning.
- The Greater Manchester Environment Fund²³⁷ is bringing together public, private, and philanthropic funders to tackle urgent environmental challenges facing the city region.
- The IGNITION²³⁸ project is exploring innovative funding and delivery mechanisms to increase Greater Manchester's green infrastructure over the next two decades.
- Greater Manchester is part of both the Resilient Cities Network²³⁹ and the UNDRR's Making Cities Resilient 2030 (MCR2030) programme²⁴⁰. It has been

²²⁹ https://gca.org/why-investing-in-resilience-is-good-for-business/

https://www.ey.com/en_uk/ceo/will-bold-strategies-fuel-market-leading-growth

²³¹ http://northerngatewaymanchester.co.uk/

²³² Victoria North - Victoria North

²³³ https://mayfieldmanchester.co.uk/

²³⁴https://www.manchester.gov.uk/info/500002/council policies and strategies/8225/climate change action pla n 2020-25 appendix 1 actions/11

²³⁵ www.growgreenproject.eu

https://www.gov.scot/publications/edinburgh-declaration-on-post-2020-biodiversity-framework/pages/currentsignatories/ 237 https://gmenvfund.org/

²³⁸ https://www.greatermanchesterca.gov.uk/what-we-do/environment/ignition/

https://resilientcitiesnetwork.org/

²⁴⁰ https://mcr2030.undrr.org/

- recognised as a MCR2030 Resilience Hub²⁴¹and is working to enhance city-to-city collaboration and inspire other communities to reduce risk and build resilience.
- The Business of Resilience programme²⁴² is an industry-led taskforce working to identify current strengths and future international opportunities for the UK's resilience industry.
- The Coalition for Climate Resilient Investment²⁴³ develops and pilots practical tools, solutions, and financial instruments to support a more efficient integration of physical climate risks in investment decision-making.
- Financing Nature Recovery UK²⁴⁴ outlines a new roadmap to unlock barriers and deliver high-integrity environmental markets that drive private investment and nature recovery across the UK.
- The Race to resilience²⁴⁵, is a UN-backed global campaign to catalyse a step-change in ambition for climate resilience, putting people and nature first in pursuit of a resilient world where we don't just survive climate shocks and stresses, but thrive in spite of them.

Recommended Actions

To achieve our climate goals, action needs to be taken urgently and by everyone – by government at local and national level, by institutions and organisations in the public, private and voluntary sector, and by residents and communities across the city.

These recommended actions have been co-designed with stakeholders across the city to provide clear guidance to all sectors on how they can play their full part in tackling the climate crisis. They should all be read in the context of the need for urgent action at scale.

To be delivered locally, where direct control lies in Manchester:

- Adaptation 1. Manchester should set a high level ambition for adaptation to mirror the city's target to reach zero carbon by 2038.
- Adaptation 2. Manchester City Council (MCC) to lead a detailed climate risk and vulnerability assessment of the city and produce an adaptation plan, directing priority action towards increasing the resilience of our critical infrastructure and most vulnerable communities, and ensuring that naturebased solutions are given sufficient time to develop their adaptive services.
- Adaptation 3. MCC to ensure that its planning, housing, and infrastructure policies and project appraisal incorporate climate adaptation and resilience, in line with Green Book standards, including through deployment of nature-based solutions, to avoid increasing exposure to risk through capital expenditure and new developments.
- Adaptation 4. MCC and Greater Manchester Resilience Forum to assess the current and predicted future costs of damage caused by climate change and extreme weather events to the city's critical infrastructure, residents and local economy, to support the business case for increased investment in adaptation and resilience measures.

website.com/82b242bb/files/uploaded/FINAL%20Financing%20UK%20Nature%20Recovery%20Final%20Report %20ONLINE%20VERSION.pdf

²⁴¹ https://mcr2030.undrr.org/resilience-hub

²⁴² https://www.gov.uk/government/publications/the-business-of-resilience-summary-report-

^{2022#:~:}text=Details,for%20the%20UK's%20resilience%20industry.

243 https://resilientinvestment.org/

²⁴⁴ https://irp.cdn-

²⁴⁵ Resilience - Climate Champions (unfccc.int)

- Adaptation 5. MCC to ensure capital expenditure is made resilient to climate change and to help develop innovate ways to unlock private capital investment into adaptation and resilience.
- Adaptation 6. Public sector organisations to transparently report on what they are doing to mitigate the risks of climate change to their services and how these risks are being governed, in line with TCFD²⁴⁶ reporting standards.
- Adaptation 7. Manchester Climate Change Partnership (MCCP) to work collaboratively on assessing climate risks and building resilience, both at organisational level and through value chains, sharing learning with wider partners.
- Adaptation 8. Manchester Climate Change Agency (MCCA) to work with local partners to explore ways to raise awareness of climate risk to communities.

To work on at city-region level, with Greater Manchester partners:

- Adaptation 9. **Greater Manchester Pension Fund** to actively work towards a greater percentage of its investment portfolio being divested from fossil fuels and defined as environmentally sustainable and climate resilient, as set out in the UK Green Taxonomy²⁴⁷.
- Adaptation 10. Greater Manchester Combined Authority (GMCA) to engage with the National Infrastructure Commission to explore the early adoption of national resilience standards.

To advocate for national government to do:

- Adaptation 11. Set a high level ambition for adaptation to mirror the UK's target to reach net zero by 2050 as called for by the Climate Change Committee ²⁴⁸.
- Adaptation 12. Set out a National Resilience Strategy to focus on the UK's ability to anticipate, assess, prevent, mitigate, respond to, and recover from known, unknown, direct, indirect, and emerging climate risks²⁴⁹.
- Adaptation 13. Strengthen the ownership and accountability of the cross-Whitehall National Adaptation Strategy to drive adaptation principles across Government policy and strategy.
- Adaptation 14. Ensure climate resilience is factored into all public capital spending. including the National Infrastructure and Construction pipeline of £650 billion investment by 2030²⁵⁰.
- Adaptation 15. Develop national adaptation and resilience infrastructure standards as called for by the National Infrastructure Commissions report: 'Anticipate, React, Respond'251.
- Adaptation 16. Use the **Green Finance Strategy** to set the frameworks for more integration of investment into measures for resilience, emission reduction and nature restoration.
- Adaptation 17. Develop more localised climate risk and vulnerability data to guide investment and decision-making, as recommended by The World Bank report²⁵².

²⁴⁶ TCFD Knowledge Hub - TCFD Knowledge Hub (tcfdhub.org)

²⁴⁷ UK Green Taxonomy – GTAG (greenfinanceinstitute.co.uk)

https://www.theccc.org.uk/publication/2022-progress-report-to-parliament/#recommendations-to-government

²⁴⁹ https://assets.publishing.service.gov.uk/government/uploads/system/uploads/attachment_data/file/1001404/Re silience Strategy - Call for Evidence.pdf#page12

250 https://www.gov.uk/government/collections/national-infrastructure-plan

²⁵¹ https://nic.org.uk/studies-reports/resilience/

https://openknowledge.worldbank.org/handle/10986/35203

- Adaptation 18. Require infrastructure operators to develop and maintain long term **resilience strategies** that meet resilience standards²⁵³.
- Adaptation 19. Put in place longer term support to continue the work of **Flood Re**²⁵⁴, a joint initiative between the Government and insurers, making flood cover part of household insurance policies more affordable.
- Adaptation 20. Expand mandatory TCFD²⁵⁵ reporting to the public sector²⁵⁶.
- Adaptation 21. Make **TNFD reporting**²⁵⁷ **mandatory** for both the public and private sector once published.

To do differently, where there are opportunities to innovate:

- Adaptation 22. HM Treasury to commission a review on the **economics of climate resilience** to better understand the costs and benefits, and drive smarter public-private investment into adaptation²⁵⁸.
- Adaptation 23. HM Treasury to develop an **Environmental Investment Tax Relief** to incentivise investment into environmental outcomes including adaptation and resilience.
- Adaptation 24. Advocate for national action to support the **Commission for Climate Resilient Infrastructure's** call for physical climate risks to be systemically integrated into infrastructure project appraisal and spending by 2025²⁵⁹

²⁵³ https://publications.parliament.uk/pa/cm201415/cmselect/cmenvaud/453/45309.htm

https://www.floodre.co.uk/

²⁵⁵ Task Force on Climate-Related Financial Disclosures | TCFD) (fsb-tcfd.org)

https://www.icaew.com/insights/viewpoints-on-the-news/2022/jan-2022/summary-of-public-sector-sustainability-reporting-landscape

²⁵⁷ TNFD – Taskforce on Nature-related Financial Disclosures

²⁵⁸ https://www.gov.uk/government/speeches/finance-resilience-net-zero-and-nature

²⁵⁹ https://resilientinvestment.org/

HEALTH AND WELLBEING

Headline Objective:

To improve the health and wellbeing of everyone in Manchester through actions that also contribute to our objectives for CO2 reduction and adaptation and resilience, with particular focus on those most in need.

Introduction

The Climate Change Framework states that the actions we need to take to reduce our CO2 emissions and adapt the city to climate change also have the potential to improve the health and wellbeing of Manchester's residents. Equally, actions that improve our health and wellbeing can also help to tackle the climate crisis.

The Framework calls for new strategic initiatives to accelerate action and remove barriers that are limiting further action, and notes they need to be focused on the people and communities where climate action has most potential to improve health and wellbeing.

The UK's Climate Change Committee (CCC) echoes this in its 2020 report Sustainable Health Equity: Achieving Net Zero UK²⁶⁰ which gives evidence to show that climate change will lead to more unpredictable systemic shocks that will impact population health.

The effects of climate change on health and wellbeing will be cumulative, becoming more severe and unpredictable over time if left unaddressed, and they will commonly impact our most vulnerable communities first and worst. Impacts will be both direct and indirect.

Direct impacts are created by our changing climate increasing exposure to heat and cold, UV radiation, air pollution, pollen, emerging infections, and extreme weather events such as flooding and its associated water-borne diseases.

- Poor air quality kills 28,000 to 36,0000 people in the UK each year²⁶¹.
- Heatwaves cause an average 8% increase in emergency hospital admissions on the top 5% of hottest days in the UK. For every 1°C increase in temperature over 20°C, ambulance callouts for the NHS increase by 1%²⁶².
- Whilst flood water poses a relatively small risk of drowning, people who are unable to relocate after a flood are at risk of ill health from living in damp homes and the experience of flooding can also generate severe mental health impacts that may outlast the immediate impacts of the flood itself.

Indirect impacts of climate change on population health and health inequalities are much more complex and systemic but are increasingly being recognised in global reports²⁶³ and include: under-nutrition related to food insecurity, increases in the price of food, water and domestic energy and increase poverty, unemployment and anxiety; respiratory illnesses from cold damp homes and rising levels of obesity due to lack of physical activity and provision of good quality green space or active transport infrastructure.

Update on research and initiatives

Since publication of the Framework, Manchester Climate Change Agency (MCCA) has collaborated on the following research and initiatives:

Page 64 of 83

²⁶⁰ https://www.instituteofhealthequity.org/resources-reports/sustainable-health-equity-achieving-a-net-zero-uk/main-report.pdf

²⁶¹ https://airqualitynews.com/2018/08/22/comeap-updates-estimates-on-uk-air-pollution-deaths/

²⁶²https://www.ons.gov.uk/peoplepopulationandcommunity/birthsdeathsandmarriages/deaths/articles/climaterelatedmortalityandhospitaladmissionsenglandandwales/2001to2020/previous/v1

²⁶³ https://doi.org/10.1016/s0140-6736(17)32464-9

Manchester's Marmot Health Inequalities Task Group:

The Greater Manchester Health and Social Care Partnership commissioned the Institute of Health Equity to deliver: 'Build Back Fairer in Greater Manchester: Health Equity and Dignified Lives' which was published in June 2021.

It recognises an urgent need to do things differently, to build a society based on the principles of social justice; to reduce inequalities of income and wealth; to build a wellbeing economy that puts achievement of health and wellbeing at the heart of government strategy; and, notably, to build a society that responds to the climate crisis at the same time as achieving greater health equity.

It highlights that both direct and indirect impacts of climate change are a threat to health and health inequalities, and that immediate action to reduce greenhouse gas emissions can also improve health and reduce existing health inequalities.

Following this, in 2022, the Manchester Marmot Health Inequalities Task Group was established to review the report's recommendations and create a tailored action plan for the city²⁶⁵ which Manchester Climate Change Agency (MCCA) has supported..

Health and Wellbeing Advisory Group:

MCCA has worked with the Manchester Health and Wellbeing Board to establish an independent Health and Wellbeing Advisory Group²⁶⁶ to support the work of Manchester's Climate Change Partnership (MCCP).

It includes representatives from: Manchester Public Health Team, Manchester University NHS Foundation Trust, Manchester Local Care Organisation, Greater Manchester Mental Health NHS Foundation Trust, Manchester Population Health Team, NHS GM Integrated Care Organisation, Manchester City Council Infrastructure and Environment Team and City Policy Team and Salford University.

The Group has fed into this Update, and the Manchester Marmot Health Inequalities Task Group, and agreed to focus its efforts on developing a set of indicators to track the impact of climate change on health inequalities in Manchester, bringing together existing metrics to add new insights wherever possible.

Co-benefits of action

The systemic transitions required within cities are complex and interlinking. This creates challenges but also means that action to improve health and wellbeing can deliver additional benefits in reducing our carbon emissions, increasing the adaptive capacity of our cities and the inclusivity and sustainability of our economies.

Staying within our carbon budget

- Energy efficient, low emission housing helps to reduce fuel poverty and creates warm, dry homes that improve health and wellbeing.
- Cycling and walking / wheeling (active travel) improves air quality and health outcomes, reducing pressure on the NHS.
- Sustainable and resilient food systems help to deliver more affordable, nutritious diets and reduce food poverty.

²⁶⁴ https://www.instituteofhealthequity.org/about-our-work/latest-updates-from-the-institute/greater-manchester-a-marmot-city-region

²⁶⁵ 104318 Marmot Report Building Back Fairer in Manchester V8.pdf

²⁶⁶ Manchester Health and Wellbeing Advisory Group | Manchester Climate Change

Adaptation and resilience

- Addressing the health impacts associated with heatwaves, cold spells, storms, and flooding is part of adapting to extreme weather events and building resilience to climate change.
- Creating neighbourhoods with access to good quality green space, improves health and wellbeing and increases our resilience to climate change through nature-based solutions.

Inclusive, zero carbon and climate resilient economy

- Incorporating health and wellbeing into our measures of economic success can support more inclusive local economic growth.
- Building environmentally sustainable health care systems and facilities creates a
 health care system resilient to climate change that can best support the economic
 growth and development of the city.

Recommended Actions

To achieve our climate goals, action needs to be taken urgently and by everyone – by government at local and national level, by institutions and organisations in the public, private and voluntary sector, and by residents and communities across the city.

These recommended actions have been co-designed with stakeholders across the city to provide clear guidance to all sectors on how they can play their full part in tackling the climate crisis. They should all be read in the context of the need for urgent action at scale.

To be delivered locally, where direct control lies in Manchester:

- Health 1. The city's health sector to work collaboratively to carry out a **vulnerability assessment** that maps at hyperlocal level where climate change will exacerbate health inequality so that action can be prioritised and targeted.
- Health 2. Manchester Climate Change Agency to work with the Health and Wellbeing Advisory Group to **develop city-scale indicators** to track and report the impacts of climate change on health inequalities.
- Health 3. Manchester City Council to incorporate health equity and climate action into its **policies and strategies** in a consistent and transparent manner and implement methods to measure their impact.
- Health 4. Manchester's Marmot Health Inequalities Taskforce to **lead implementation** of the city's action plan.
- Health 5. Manchester Climate Change Partnership (MCCP) to support partners across Manchester to **share knowledge and action** on decarbonisation and adaptation of the health sector.
- Health 6. Health sector partners to **maximise uptake of Carbon Literacy** courses and toolkits co-produced with the NHS to support climate mitigation and adaptation activities, in line with Greener NHS²⁶⁷ and Delivering a Net Zero Health Service²⁶⁸.
- Health 7. MCCP's Health and Wellbeing Advisory Group to **expand this list** of recommended actions to encompass collaborative action across Greater Manchester and a clear set of asks of national government.

_

²⁶⁷ Greener NHS (england.nhs.uk)

²⁶⁸ B1728-delivering-a-net-zero-nhs-july-2022.pdf (england.nhs.uk)

INCLUSIVE, ZERO CARBON & CLIMATE RESILIENT ECONOMY

Headline objective:

To ensure that Manchester establishes an inclusive, zero carbon and climate resilient economy where everyone can benefit from playing an active role in decarbonising and adapting the city to the changing climate

Update on research and initiatives

The Framework identifies several strategic actions relating to carbon literacy, green skills, and the green economy which are updated below.

Carbon Literacy

The Carbon Literacy Project²⁶⁹ was established in Manchester and is globally unique, having been recognised by the UN at COP21 in Paris as one of 100 worldwide Transformative Action Programmes.

Carbon Literacy is defined as "An awareness of the carbon dioxide costs and impacts of everyday activities, and the ability and motivation to reduce emissions, on an individual, community and organisational basis."

The training is a structured way to help citizens understand how climate change will affect them and to provide the knowledge and skills needed to lower their carbon footprint and is delivered through communities, workplaces, and educational institutions; with sector-specific courses and toolkits tailoring the learning to, for example, local authorities, social housing providers, universities and colleges, and the healthcare and automotive sectors.

As every job becomes a green job²⁷⁰, Carbon Literacy can help to unlock new opportunities for local people by providing the knowledge and skills that will be needed in every workplace. As part of Manchester's collective commitment to low-carbon culture, over 5,400 citizens have been trained and certified as Carbon Literate since 2012.

Green skills

Manchester's new Work and Skills Strategy²⁷¹ recognises the skills gaps in the low carbon sector and the challenges this presents to achieving our climate change goals. It also notes the opportunities presented for the local workforce, including through upskilling/reskilling. Work has begun on a green skills plan to support businesses and residents with a focus on the skills needed for: retrofitting buildings and low carbon transport.

Greater Manchester's Green Economy report²⁷² explores this further and identifies the biggest opportunities lie where green technologies are approaching mass-adoption stage, such as electric vehicles, low carbon heating, and renewable energy; noting this will bring changes to the volume, make-up, and skill levels of hundreds of different occupations, especially in construction, manufacturing, and logistics.

Across the North West, businesses and universities are collaborating develop the UK's first regional skills plan²⁷³ to support both younger generations and those already in work into new, green jobs as they emerge, ensuring business and industry have access to the talent they need to successfully transition to a net zero economy.

²⁶⁹ Home - The Carbon Literacy Project

Expert report: every UK job has the potential to be green - GOV.UK (www.gov.uk)

New Work and Skills draft strategy | Manchester City Council

²⁷² gm-skills-intelligence-pack-green-economy-feb-2022.pdf (greatermanchester-ca.gov.uk)

²⁷³ UK's first regional Net Zero skills plan to unlock green jobs bonanza in the North West – Net Zero North West (netzeronw.co.uk)

Green economy

In Greater Manchester²⁷⁴ the low carbon and environmental goods and services sector includes over 3,100 companies with over 58,000 employees and sales of over £8.6bn. It grew by over 27% (by sales) in the five years between 2015/16 and 2019/20 and represents over 14% of Greater Manchester's business base (by GVA) and over 3% of total employment; this is larger than the Advanced Manufacturing, Digital, Creative, and Science, Research and Development sectors combined and outperforms a host of global cities including Milan, Portland, Copenhagen, Seattle, Stockholm, and Berlin.

The Local Government Association has estimated that by 2030 the UK will need over 690,000 jobs directly in the low carbon and renewable energy economy, with this figure rising to over 1.1m by 2050. Their interactive report: Local green jobs – accelerating a sustainable economic recovery²⁷⁵ enables analysis of these figures at local authority level with sectoral breakdown.

Bee Net Zero

Business support organisations across the city region have taken a collaborative approach to make Greater Manchester the easiest place in the UK for every business to become a green business.

Bee Net Zero²⁷⁶ provides support and guidance to help organisations make the transition to zero carbon, including setting out ten key steps to achieving net zero, simple actions that can be taken immediately to reduce carbon footprints, and help to find more targeted business support and funding.

The partnership includes the Greater Manchester Local Enterprise Partnership, Combined Authority, and Chamber of Commerce, The Growth Company, Business in the Community, Pro Manchester, Transport for Greater Manchester, Electricity North West, the national SME Climate Hub, and Manchester Climate Change Agency.

City Business Climate Alliance

Manchester Climate Change Agency (MCCA) and Manchester Climate Change Partnership (MCCP) are working with CDP²⁷⁷, C40 Cities²⁷⁸, and the World Business Council on Sustainable Development²⁷⁹ on the City-Business Climate Alliance²⁸⁰ (CBCA) initiative.

Manchester is one of eight cohort cities alongside Dallas, Durban, Lisbon, New York, Stockholm, Tel Aviv and Vancouver; and MCCA is helping to draw expertise and insight from across this partnership to support production of this Update and MCCP's activities around net zero new buildings, commercial retrofit, and setting/reporting on science based targets.

Other policy drivers and enablers

Whilst this Update is setting ambitious targets for action, there are a range of related policies at local, regional, and national level that are driving and enabling change of a similar magnitude and pace, including:

²⁷⁴ Green Economy booklet (greenintelligence.org.uk)

²⁷⁵ Local green jobs - accelerating a sustainable economic recovery in Manchester | LG Inform

Bee Net Zero | The journey to becoming Net Zero

Home - CDP

²⁷⁸ The Alliance Partners — City-Business Climate Alliance

World Business Council For Sustainable Development (WBCSD)

²⁸⁰ Meet the Members — City-Business Climate Alliance

- The Our Manchester Industrial Strategy²⁸¹ and Greater Manchester Industrial Strategy²⁸² both address the need to capitalise on the employment and growth opportunities that responding to climate change will present.
- Greater Manchester's Local Skills Report and Labour Market Plan²⁸³ recognises 'clean growth' as a frontier sector and is supported by the Green Economy Skills Intelligence report²⁸⁴.
- The UK's Ten Point Plan²⁸⁵ for a green industrial revolution identifies growth sectors and targets adding up to 250,000 jobs in our low-carbon industries by 2030.

Challenges

There are significant economic, technical, institutional, societal, and regulatory challenges in creating an inclusive, zero carbon and climate resilient economy, including:

- Skills and training providers are naturally cautious about investing in skills development for "future jobs" where the market demand is uncertain.
- Employers generally want to be able to recruit skilled staff at exactly the point they need them; however, the skills system needs time to respond to market changes.
- Development of new green technology areas like electric vehicles, low carbon heating, or nature-based solutions often outpaces the skills system.
- The growth of financial, technology, and digital companies has increased competition for STEM skills which are needed in many low carbon roles.
- The perception of jobs in the green economy is often limited to ones which link directly to the environment and so the full range of options is not well understood.

Co-benefits of action

The systemic transitions required within cities are complex and interlinking. This creates challenges but also means that action to improve the inclusivity and sustainability of our economy can deliver additional benefits to our climate mitigation and adaptation and our health and wellbeing.

Staying within our carbon budget

Organisations with strong climate targets can secure a competitive advantage with investors and consumers who are increasingly seeking greater accountability and transparency on climate action.

The growing market for products and services that reduce emissions or have a lower carbon footprint enables business diversification and growth and creates opportunities for new local jobs and skills in the green economy.

Adaptation and resilience

Organisations that address their exposure to climate risk, both 'at home' and through their global value chains, are more resilient to climate shocks and more aligned to the evolving demands of investors.

²⁸¹ Our Manchester Industrial Strategy | Manchester City Council

gm-local-industrial-strategy-web.pdf (greatermanchester-ca.gov.uk)

²⁸³ gm-esap-local-skills-report-update-march-2022-final.pdf (greatermanchester-ca.gov.uk)

gm-skills-intelligence-pack-green-economy-feb-2022.pdf (greatermanchester-ca.gov.uk)

²⁸⁵ The Ten Point Plan for a Green Industrial Revolution (publishing.service.gov.uk)

The growing market for products and services that help us adapt to a changing climate enables business diversification and growth and creates opportunities for new local jobs and skills in the green economy.

Health and wellbeing

Organisations that can demonstrate strong environmental, social and governance criteria have a competitive advantage in talent recruitment and retention ²⁸⁶.

The growing marketing for products and services that improve our health and tackle climate change enables business diversification and growth and creates opportunities for new local jobs and skills in the green economy.

Examples of good practice

Although the challenges are great in transitioning to a zero carbon, climate resilient city, there are many examples of good practice from within Manchester, the wider city region as well international, including:

One Manchester²⁸⁷ is creating 125 part time and flexible jobs for unemployed people to develop skills in the green economy.

The Low Carbon Academy has supported over 2,200 individuals across more than 1,000 businesses in Greater Manchester to become upskilled in the retrofit market.

Recommended Actions

To be delivered locally, where direct control lies in Manchester

Organisations in all sectors to set high level ambitions for decarbonising and building climate resilience into their operations and value chains, accelerating change and stimulating demand for low carbon skills.

Manchester Climate Change Partnership (MCCP) to use its collective spending power and influence, for example through including social value in procurement, to help create local opportunities for green skills growth.

Organisations to **empower employees** to support the transition to a zero carbon, climate resilient city, through initiatives like the Carbon Literacy Project.

Skills providers to support new entrants to the green economy as well as providing opportunities to upskill/reskill for those already in work, targeting assistance where it is most needed to support a just transition, education sector and skills providers to align provision of new training with growing market need

Education sector to support young people to gain a better understanding of the range of opportunities and career pathways in the green economy.

MCCP to accelerate the climate action of its members through a peer to peer **learning** programme and to leverage specialist expertise from organisations across the city into city-scale challenges, following the blueprint of the Roadmap for Net Zero Carbon New Building²⁸⁸.

²⁸⁶ https://www.dentons.com/en/services-and-solutions/environmental-social-and-governance/employment-andesq
287 Green Employment and Skills | One Manchester

Manchester Climate Change Partnership adopts and endorses a Roadmap to Net Zero Carbon New Buildings in Manchester | Manchester Climate Change

ENSURING A JUST TRANSITION

A core principle of the Climate Change Framework is to ensure that all of Manchester's residents are protected from the impact of climate change and that actions to help the transition to a zero carbon and climate resilient city do not have a negative impact on the most vulnerable people, ensuring the costs do not fall unevenly on those that are least able to afford them.

Rising cost of living

This Update to the Climate Change Framework comes at a time of economic uncertainty and significant increases to the cost of living.

For Manchester residents, we recognise that:

High inflation is likely to reduce disposable incomes and spending power.

More residents may be pushed into poverty, and residents already in poverty may find it significantly harder to recover.

Residents on the fringes of eligibility for support may be amongst the worst affected. Nearly 20% of households are now fuel poor.

Over 12% of United Utilities customers are accessing financial support.

Over 11% of households are struggling with food insecurity and the number of food providers has almost doubled since 2017.

For Manchester business, we recognise that:

- Inflation has caused upwards pressure on wages, the cost of raw materials and energy, and is increasing business costs. Supply chain disruption is also contributing to price inflation.
- Decreased consumer confidence and squeezed household budgets are leading to fewer sales, particularly impacting the retail, hospitality, culture, and leisure sectors.
- A potential Real Living Wage increase is a positive ambition for the city but may put pressure on some business sectors to make that commitment and meet other inflationary pressures.

For the public and voluntary/charitable sectors in Manchester we recognise that:

- Price inflation is affecting budgets (especially relating to fixed costs like energy) and project viability, as well as lowering the relative value of funding awards provided.
- Uncertain funding reduces the ability of organisations to plan ahead and deliver services to support residents, communities and business.

Recommendations in this Update

The recommended actions outlined in this Update reflect the latest understanding of how we can tackle both climate change and wider socioeconomic challenges, including the rising cost of living, together; ensuring we deliver multiple benefits. For example:

- Insulating properties creates warmer, healthier homes that are cheaper to heat and that create fewer greenhouse gas emissions.
- Improving the efficiency of product design and manufacturing processes reduces the cost of material and energy inputs to industry.
- Transitioning to a zero carbon, climate resilient city creates opportunities for innovation, diversification and growth for business, and opportunities for new jobs and skills for local people.

FINANCING THE TRANSITION

The cost of the transition to a zero carbon and climate-resilient city, is significant. Manchester's Local Area Energy Plan²⁸⁹ estimates the cost to decarbonise Manchester's local energy system is over £13bn (£4 billion by 2030).

Unlocking the scale of finance needed to make our cities zero carbon and climate resilient, in a way that works for everyone, will be key to accelerating progress and achieving the ambitious climate change targets that Manchester has set.

The challenge

The City Investment Analysis Report²⁹⁰ from the UK Cities Climate Investment Commission (now 3Ci) describes the challenge in this way:

The transition of our existing carbon intensive systems to net zero will require significant up front capital and presents unique challenges for UK cities.

- **Scale**: it is estimated that around £200 billion will be needed to achieve the zero carbon pledges made by the UK's Core Cities and London Councils.
- **Urgency**: implementation must accelerate as soon as possible to meet the targeted zero carbon deadlines.
- Complexity: the systemic transitions required within cities are complex and interlinked and are unlikely to be achieved successfully through individual decisionmaking.

The quantity of capital that must be deployed is beyond the reach of public finances and if the funding gap is met only by citizens and businesses there will be damaging impacts on the poorest sections of society which is a counter to the intended just transition.

Private sector finance and reporting

Private sector finance is critical in addressing climate change and the scale of private finance available is sufficient to support substantial progress towards our zero carbon ambitions. However, there are significant hurdles to overcome and new approaches must be developed to unlock this resource.

This may include bundling climate measures together, coordinating delivery with multiple stakeholders and blending finance from different sources, for example grant-based funding and returns-based funding.

'Financing Green²⁹¹' creates huge opportunities for UK financial institutions²⁹², however, the mechanisms to drive investment into green outcomes are new and need to be developed at scale to produce a rate of return that is attractive.

Financial benefits must be aggregated to support repayable finance and improvements in fuel poverty, health outcomes and carbon emissions must be evaluated and harnessed together in a precise financial framework.

Standardisation of reporting, governance, billing, and legal structures will be required to encourage private investor confidence and allow aggregation for scaled investment²⁹³.

Despite these challenges, the city scale presents an attractive and substantial proposition for investors to bring together projects at sufficient scale, volume, and predictability.

²⁸⁹ https://gmgreencity.com/resource library/manchester-local-area-energy-plan/

²⁹⁰ https://www.corecities.com/sites/default/files/field/attachment/UKCCIC Final Report-1.pdf

²⁹¹ https://www.gov.uk/government/publications/green-finance-strategy

https://www.theccc.org.uk/publication/uk-energy-prices-and-bills-2017-report-supporting-research/

https://www.corecities.com/sites/default/files/field/attachment/UKCCIC Final Report-1.pdf

The Green Finance Institute, The UK Infrastructure Bank and 3Ci are working to support local areas, including Manchester, to develop investable pipelines of climate activity and the new financial mechanisms that will be needed to deploy them.²⁹⁴

Gold standard for zero carbon investment

In its second phase of work, the 3Ci and the Connected Places Catapult²⁹⁵ are working in partnership with local authorities, industry, and the investment community to develop a gold standard for zero carbon investment, exploring the skills, capacities, and infrastructure that local areas need to develop projects and attract private finance.

Manchester Climate Change Agency (MCCA) secured Manchester's ongoing engagement with this work, with Manchester being one of three focus cities in this second phase. The outcomes will help the city to develop robust business cases and investment models that give the confidence, scale and longevity needed by the investor community²⁹⁶ to unlock private finance at scale into local climate action. But more work is needed.

Greening finance

Alongside this, the government's Green Finance Strategy²⁹⁷ and 'Greening Finance: a Roadmap to Sustainable Investing'²⁹⁸ also recognise the role of the financial sector in delivering climate and environmental objectives, by setting out a series of steps for businesses and investors to factor climate risk into mainstream financial decision making:

- To green portfolios through aligning activity to the UK Green Taxonomy²⁹⁹
- To disclose data on the risks and vulnerability climate change poses to business through the Taskforce on Financial-related Climate Disclosures (TCFD)³⁰⁰.
- To plan for the transition to a zero carbon future through publishing Transition Plans³⁰¹.

Page 73 of 83

²⁹⁴ https://www.greenfinanceinstitute.co.uk/ https://www.ukib.org.uk/ and https://www.3ci.org.uk/

²⁹⁵ Connected Places Catapult - The UK's innovation accelerator for cities, transport & place leadership.

²⁹⁶https://cp.catapult.org.uk/news/uk-cities-climate-investment-commission-report/

²⁹⁷ https://www.gov.uk/government/publications/green-finance-strategy

²⁹⁸https://assets.publishing.service.gov.uk/government/uploads/system/uploads/attachment_data/file/1031805/C CS0821102722-006 Green Finance Paper 2021 v6 Web Accessible.pdf

²⁹⁹ https://www.greenfinanceinstitute.co.uk/programmes/uk-green-taxonomy-gtag/

³⁰⁰ https://www.fsb-tcfd.org/

³⁰¹ https://transitiontaskforce.net/

THE ROLE OF LOCAL ACTION

The UK's Climate Change Committee addressed the role of local action in its 2020 report 'Local authorities and the sixth carbon budget'³⁰². It explains that action to reduce the country's emissions has, to date, largely been achieved through national policy to phase out fossil fuels in electricity production.

This decarbonisation of the grid has required a small number of actors supported by local supply chains in specific places, however, many of the urgent changes and decisions which are needed now to reduce our emissions and adapt to climate change, have a strong local dimension. Decarbonising buildings, transport, and industry, and building our resilience to climate risk all need delivery at a local scale.

To support this, local authorities have a key role to play. Typically, they are **responsible for between 2% and 5%** of their area's emissions, through delivery of their services and operations, management of their own estate, and procurement. However, they **have influence over about a third** of local area emissions through their planning and transport policies; housing, regeneration, and economic development activities; education and skills services; community involvement; partnership working and leadership role.

In addition to these local powers, Greater Manchester Combined Authority holds devolved responsibilities including for health and social care commissioning, and aspects of justice and employment policy³⁰³.

Collectively, these are powerful levers, but they are not sufficient to deliver on Manchester's climate ambitions due to the existence of policy and funding barriers, and gaps in key powers that prevent systems-scale or holistic approaches that will transform whole places, not simply seek emissions reductions in separate sectors.

National government needs to remove these barriers and work at pace to support local delivery of climate action, including by increasing local capacity; making funding more certain and longer-term; streamlining policy across departments; and ensuring that Greater Manchester's 'trailblazer' devolution deal provides the required powers and funding for strategic planning and operational delivery of both mitigation and adaptation measures at scale, and at the pace needed to meet the 2038 zero carbon target (ahead of the national commitment of 2050), in a way that meets local priorities.

The need for local-national co-ordination, and greater local action, is expanded upon in the following recent reports:

- The UK government's Net Zero Strategy: Build Back Greener³⁰⁴
- The National Audit Office's Achieving Net Zero³⁰⁵
- UK100's Power Shift: Research into Local Authority Powers Relating to Climate Action³⁰⁶; Local Net Zero Delivery Report: Local Powers³⁰⁷; and research into a National-Local Net Zero Delivery Framework³⁰⁸

In addition to local and city-region authorities, the individuals, businesses, and organisations in a local area have a key role to play in tackling the climate crisis as over half of the emissions cuts needed in the UK are dependent on concerted action by all of us.

 $^{{\}color{red}^{302}} \ \underline{\text{https://www.theccc.org.uk/wp-content/uploads/2020/12/Local-Authorities-and-the-Sixth-Carbon-Budget.pdf}$

³⁰³ https://www.instituteforgovernment.org.uk/explainers/devolution-greater-manchester

³⁰⁴ https://www.gov.uk/government/publications/net-zero-

strategy#:~:text=This%20strategy%20sets%20out%20policies,net%20zero%20target%20by%202050

https://www.nao.org.uk/report/achieving-net-zero/

³⁰⁶ https://www.uk100.org/sites/default/files/publications/Power Shift.pdf

https://www.uk100.org/sites/default/files/2022-07/Local%20Powers 0.pdf

Framework_final.pdf (uk100.org)

ACTIONS FOR RESIDENTS AND BUSINESS

To realise our potential to become a leading city for action on climate change we need every resident and organisation to take urgent and sustained action.

To support this, the Climate Change Framework published in 2020 proposed 15 actions³⁰⁹ to help people get started, take action, inspire, and influence others, and ask for help.

The 2022 Update has involved multiple conversations with residents and business to understand more about the actions that are being taken, the barriers that are being encountered, and the support that is needed to do more.

These conversations have informed the Recommended Actions contained within this Update and will continue after its publication.

Residents

A recent poll by the UN Development Programme³¹⁰ found that two-thirds of people across the world say climate change is a global emergency, with that figure increasing to over 80% in the UK.

The UK government's public attitudes tracker in Spring 2022 found that 84% of people are concerned about climate change³¹¹ and the Office for National Statistics survey in May 2022 found that 62% of adults in Great Britain expect rising UK temperatures will directly affect them by 2030³¹².

A small survey was carried out in Manchester in Autumn 2021 to support this Update and echoes these results:

- 84% of people said they were worried about the effect of climate change on their home, work, or family.
- 57% of people said they were worried about the future impact of climate change in their local area.

The results also align with those from the consultation for the Our Manchester Strategy refresh, carried out in summer 2020, which received 3,800 responses and reset the city's goals to include creating a zero carbon city as one of its five top priorities.

Our 2021 survey went beyond attitudes to climate change and asked about actions that are being taken against the priority areas in the Framework and found that more than half of respondents had switched to renewable energy, were driving less and cycling or walking more, buying fewer clothes, trying not to waste food, recycling, and talking to others about climate change. Less than 10% of respondents had installed solar panels or had an electric or hybrid car. Full details of the survey results can be found in the Anthesis evidence base³¹³.

The 2021 survey also explored the barriers to action for residents based on the following commonly cited issues:

- **Technical awareness:** despite the increased general awareness of climate change, there is a lack of knowledge of the specific changes that need to be made.
- **Lifestyle:** finding the time to fit climate action in with existing obligations and family routines, and how easy it is to accommodate within everyday life.

https://www.undp.org/publications/peoples-climate-vote

^{309 15} actions (manchesterclimate.com)

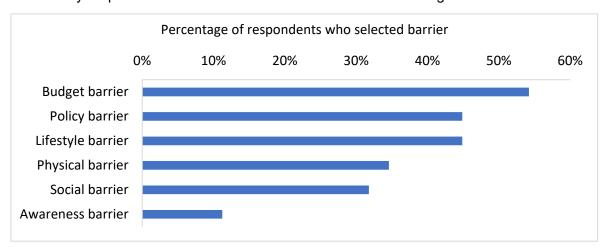
BEIS PAT Spring 2022 Net Zero and Climate Change (publishing.service.gov.uk)

³¹² Climate Change Insights, UK - Office for National Statistics (ons.gov.uk)

³¹³ 2022 Update to Manchester's Climate Change Framework | Manchester Climate Change

- Budget: the actual cost of change can limit action, as can the perceived cost of change.
- **Policy:** local, regional, and national policies can act as a barrier if they do not support individuals to act.
- **Physical:** lack of infrastructure and facilities, or access to a technology, can prevent individual action.
- **Social:** includes lack of buy-in from the community, a perceived lack of influence and the belief that individual action will not make an impact.

The survey responses show how each these of barriers is affecting action in Manchester:



These barriers were fed into the evidence base³¹⁴ for this Update, and Anthesis produced an expanded list of actions for residents which will be explored in practice with local communities by Manchester Climate Change Agency and the Council's Neighbourhoods Team.

Business

A survey by the British Chamber of Commerce and Drax³¹⁵ in 2022 reported that 68% of respondents found COVID-19 and lockdown restrictions have made them more environmentally conscious. A Business Leader's survey of small and medium sized enterprise (SME) owners, also in 2022, showed even stronger support for climate action with 91% saying they believe it's important to be sustainable³¹⁶.

Business has a key role to play in helping to tackle the climate crisis, including:

Scale of emissions reduction potential: Companies can enact emissions reduction activities which will not only reduce their own emissions, but also support Manchester as a city to reduce its emissions.

Innovation: Businesses can trial new technologies and business models. By investing in innovative solutions, we can test new models and work to scale them across the city.

Influence customers, clients, and employees: Companies can influence behaviour change among the people and networks they engage to encourage others to act.

Influence supply chain: Using their purchasing power, companies can influence their local and global supply chains to take meaningful climate action by reducing emissions and increasing resilience.

 ²⁰²² Update to Manchester's Climate Change Framework | Manchester Climate Change
 https://www.britishchambers.org.uk/news/2020/10/bcc-and-drax-breaking-down-climate-barriers-for-

Earth Day 2022: 56% of UK SMEs feel it's too late to reverse climate change - Business Leader News

Develop local solutions: Companies can provide new solutions to local issues by investing and creating new products and services that respond to local need.

Create local jobs: Companies can grow through embedding resource efficiency and circular economy practices, and by diversifying into the green technologies and services sector, creating new local jobs that will be more resilience to future climate changes.

However, like residents, businesses face barriers to making these changes, including:

- Lack of finance: The British Chamber of Commerce found that lack of finance was one of the top barriers to climate action³¹⁷; although this is sometimes a perceived rather than an actual barrier.
- **Technical Understanding:** Without a detailed understanding of their emissions, and the risks and opportunities that climate action offers, companies struggle to understand where to prioritise their reduction strategies and investments³¹⁸.
- **Policy uncertainty:** Companies need clear regulation and a stable policy environment to help drive innovation and the growth of new markets³¹⁹.
- **Delivery and skills:** Companies need the right skills and talent to deliver emissions reductions and build resilience, and there is a shortage of supply across sectors³²⁰.

These opportunities and barriers, along with feedback from a small survey and a workshop with large companies in 2021, were fed into the evidence base³²¹ for this Update, and Anthesis produced an expanded list of actions for business which will be explored in practice with local companies by Manchester Climate Change Agency and our Bee Net Zero³²² partners.

[.]

³¹⁷ https://www.britishchambers.org.uk/media/get/Net%20Zero%20Survey%20August%2021%20v3.pdf

https://www.bcg.com/publications/2022/companies-climate-change-strategies

https://www.aldersgategroup.org.uk/asset/1845

gm-skills-intelligence-pack-green-economy-feb-2022.pdf (greatermanchester-ca.gov.uk)

³²¹ 2022 Update to Manchester's Climate Change Framework | Manchester Climate Change

Bee Net Zero | The journey to becoming Net Zero

ENGAGEMENT WITH STAKEHOLDERS

Manchester Climate Change Agency (MCCA) has engaged with numerous stakeholders through a variety of channels over the last twelve months to ensure a diverse range of input has been incorporated into the recommended actions in this 2022 Update of the Framework.

Engagement with residents and businesses

Manchester's first Climate Assembly was held in Autumn 2021 to feed into this Update and was supported by the Zero Carbon Cities project³²³.

The Assembly workshops resulted in creation of a "Mandate on Climate Action" which was taken to the COP26 Conference in Glasgow in November 2021.

A survey of residents and businesses was also carried out in Autumn 2021 to understand:

- The types of positive climate action that are already being taken in the priority areas in the Framework buildings, energy, transport, the things we buy and things we throw away, food, and green infrastructure and nature-based solutions.
- The types of barriers being encountered when trying to adopt more sustainable behaviours and the kind of support that may be required to overcome these challenges, including practical and financial assistance, shifts in local and national policy, and a change in public perception.

In addition, detailed conversations with residents have been carried out via MCCA's In Our Nature community engagement programme which have involved understanding the climate priorities of several diverse communities across the city.

MCCA is also part of a coalition of business support organisations operating across Greater Manchester, including the Chamber of Commerce, Business Growth Hub, Business in the Community and Pro Manchester, who engage with hundreds of companies, particularly small and medium-sized enterprises, on a regular basis and have a detailed understanding of the challenges and opportunities that climate change provides. To expand this understanding, MCCA held a workshop with large businesses in Manchester in Summer 2021.

The results of all these conversations have showed that the residents and businesses of Manchester want to take action to tackle climate change, are already doing much to reduce their carbon footprints and need help to do more.

They recognise that their ability to do more will be enhanced by more ambitious local and national policy and by increased and targeted investment in sustainable infrastructure such as active travel networks. They also see the benefits of climate action in terms of reduced energy bills, healthier lifestyles, new business opportunities and access to more green space.

All these insights have fed into the recommended actions within the Update.

Manchester Climate Change Partnership

Manchester Climate Change Partnership (MCCP) is a cross-sectoral partnership of organisations that are engaged in helping the city become zero carbon and climate resilient. It includes representation from across the city's communities and its private, public, health, faith, culture, sport, property, social housing, and academic sectors.

324 2022 Update to Manchester's Climate Change Framework | Manchester Climate Change

³²³ Zero Carbon Cities - Energy Cities (energy-cities.eu)

As such, the Partnership has brought a diverse and inclusive range of voices to the Update and have fed into its design and delivery on a regular basis including in July, September, and November 2021; and January, March, May, and July 2022.

In addition, MCCP has several Advisory Groups³²⁵ that have provided expert input and academic challenge to the Update including the:

- Zero Carbon Advisory Group includes the University of Manchester's Tyndall Centre and Sustainable Consumption Institute, Manchester Metropolitan University, Friends of the Earth and Anthesis.
- Adaptation and Resilience Advisory Group includes the University of Manchester, Manchester Metropolitan University, the Greater Manchester Resilience Unit, the Environment Agency, and Groundwork Manchester.
- Health and Wellbeing Advisory Group includes the Manchester Public Health Team, Manchester University NHS Foundation Trust, Manchester Local Care Organisation, Greater Manchester Mental Health NHS Foundation Trust, Manchester Population Health Team, NHS GM Integrated Care Organisation, Manchester City Council Infrastructure and Environment Team and City Policy Team and Salford University.

Wider stakeholder engagement

MCCA has engaged with a wide variety of stakeholders throughout development of this Update, to ensure technical expertise and input from many sectors.

This includes engagement with:

- Manchester Climate Change Youth Board³²⁶
- Manchester Housing Providers Partnership
- Manchester Strategic Housing Board
- Manchester Health and Wellbeing Board
- Manchester's Marmot Health Inequalities Taskforce
- Manchester Food Board
- Manchester Zero Carbon Skills Group
- Manchester Zero Carbon Communities Group (In Our Nature delivery partners)
- Manchester City Council:
 - Council Leader, Executive Member for Environment and Climate Change and Senior Management Team
 - Environment and Climate Change Scrutiny Committee
 - Zero Carbon Coordination Group
 - Officers leading on Work and Skills, Estates, Local Area Energy Planning, Planning, City Centre Regeneration, Growth and Development, Neighbourhoods, City Policy, Housing, Highways, Transport, Procurement, and Green and Blue Infrastructure
- Transport for Greater Manchester (TfGM)
- Greater Manchester Combined Authority (GMCA)
- Electricity North West Ltd
- UK Core Cities Low Carbon Group
- City Business Climate Alliance partners including C40, CDP and the World Business Council for Sustainable Development

-

³²⁵ https://www.manchesterclimate.com/advisory-groups

^{326 2022} Update to Manchester's Climate Change Framework | Manchester Climate Change

Conversation on the 2022 Update

Manchester Climate Change Agency launched a short 'Climate Change Conversation' in August 2022 to raise awareness that the Update to the Framework was coming, share some of its headline messages and capture some new insights on attitudes to climate change, building on those detailed above.

This included a simple animation³²⁷ to explain key messages in the Update and a short survey of nine questions³²⁸ to assess respondents' perception of Manchester's climate ambition, their understanding of the co-benefits of climate action, their commitment to take no/low cost climate action themselves, and whether they knew where to get more support.

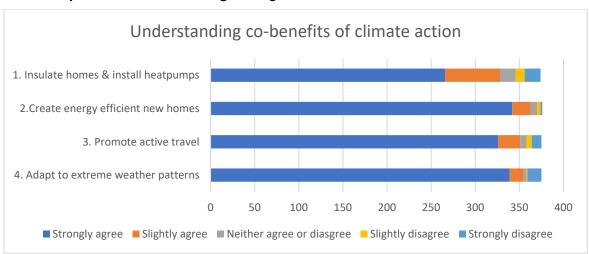
Initial findings from over 375 responses show:

Ambition:

• 61% 'strongly' (29%) or 'slightly' (32%) agree that Manchester's climate change targets are ambitious enough.

Co-benefits:

- 1. 71% 'strongly agreed' that '**insulating homes** and **installing electric heat pumps** makes houses warmer in winter, cheaper to heat and saves carbon'.
- 2. 91% 'strongly agreed' that 'ensuring new homes are as energy efficient as possible makes them cheaper to heat and cool, and it saves carbon'.
- 3. 87% 'strongly agreed' that 'encouraging people to walk, cycle and use public transport (also known as active travel) more, especially for short journeys, is good for health and wellbeing, and saves carbon'.
- 4. 91% 'strongly agreed' that 'climate change is impacting us now, with **extreme temperatures and flooding**, so urgent action is needed'.

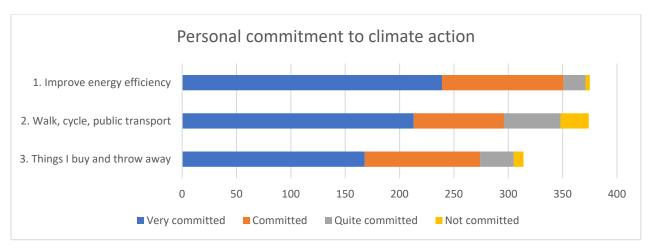


Personal commitment:

- 1. 94% were 'very committed or 'committed' to **improving energy efficiency** by switching off appliances or equipment when not in use
- 2. 79% were 'very committed' or 'committed' to **walk**, **cycle and use public transport** instead of driving wherever possible.
- 3. 83% were 'very committed' or 'committed' to think about the **things they buy and** the food they eat to help reduce waste.

328 https://www.manchesterclimate.com/content/mcca-framework-conversation

³²⁷ https://www.youtube.com/watch?v=YOwFBEWPEAw



Getting support:

• 54% of respondents said they 'strongly' or 'slightly' **knew where to get support** to help them take positive climate action.

Additional comments:

Respondents were given the opportunity to provide additional comments after the survey and 150 were received:

- 37 on integrated transport
- 25 on local action from business and the Council
- 23 on support for home insulation and retrofit
- 21 on support to communities
- 15 on new green spaces and protection of existing ones
- 8 on recycling
- 8 on systemic change
- 7 on the Clean Air Plan
- 6 on plant -based diets and shopping local

An initial review of the specific calls made in these comments identifies that the Recommended Actions in this Update are well aligned to the feedback and provide broad coverage of the individual asks.

Further assessment will be carried out as more responses are received and the survey will remain open as the Update is published and more widely promoted. All findings will be published by Manchester Climate Change Agency on www.manchesterclimate.com

NEXT STEPS

Manchester Climate Change Partnership (MCCP) and Manchester Climate Change Agency (MCCA) will work together to:

- Promote the 2022 Update of the Framework to raise awareness of the scale and urgency of action needed if Manchester is to meet its climate change goals.
- Champion action that supports delivery of the targets and recommendations contained in this Update.
- Include a wider diversity of voices and perspectives in Manchester's climate conversation and positive action.
- Expand engagement in climate action through convening and supporting new programmes and initiatives.
- Work with partners outside the city to ensure Manchester has access to the latest best practice in climate finance, policy, technology, and practical delivery.
- Position Manchester as a leader on climate action in the UK and internationally.

In addition, MCCP has asked MCCA to:

- Assess the relative impact of the recommendations in the Update, with specific focus
 on those over which Manchester has direct control. Whilst the targets relating to
 direct emissions give a clear indication of priority action, it has been identified that
 additional insights into the level of impact, cost, ease of implementation and
 timeframe needed would help to catalyse action and prioritise often limited resources.
- Explore options for tracking progress against the targets and recommendations made in the Update. Whilst acknowledging that data is not available for all measures, and that when it is available it is often time-lagged, incomplete and incompatible with other data, a more granular monitoring of progress would help to trigger corrective action as well as amplify success.
- Enhance the city's reporting of climate action, building on the existing Annual Reports³²⁹ and the targets and recommendations in this Update, to more regularly and in more granular detail highlight the progress being made towards the city's goals for climate change mitigation and adaptation.

Members of the Partnership and its independent Advisory Groups will support these actions.

³²⁹ How are we doing? | Manchester Climate Change

ACKNOWLEDGEMENTS

The 2022 Update to Manchester's Climate Change Framework has been supported by many organisations and individuals. Manchester Climate Change Partnership would like to thank everyone for their input, with special recognition for:

- The Zero Carbon Cities project, funded by the EU's URBACT initiative and administered by Manchester City Council.
- Anthesis.
- Members of Manchester's Climate Change Partnership (MCCP) listed in the Foreword of this report.
- MCCP's Zero Carbon Advisory Group members: the Tyndall Centre for Climate Research and the Sustainable Consumption Institute at the University of Manchester, Manchester Metropolitan University, Anthesis and Friends of the Earth Manchester.
- MCCP's Adaptation and Resilience Advisory Group members: Manchester Metropolitan University, the University of Manchester, Greater Manchester Resilience Unit, Greater Manchester Combined Authority Environment Team, the Environment Agency, and Groundwork Manchester.
- MCCP's Health and Wellbeing Advisory Group members: Manchester Care and Commissioning Service, Manchester Public Health, Manchester University NHS Foundation Trust, NHS Greater Manchester Integrated Care, Manchester City Council, and Salford University.
- Manchester City Council's Leader, Cllr Bev Craig, and Exec Member for Environment and Climate Change, Cllr Tracey Rawlins.
- Manchester City Council's Zero Carbon Coordination Group, Zero Carbon Team, and Zero Carbon Skills Group.
- Greater Manchester Combined Authority and Transport for Greater Manchester.
- Manchester's Strategic Housing Board and Housing Providers Partnership.
- Manchester's Food Board.
- City Business Climate Alliance partners CDP, C40 and the WBCSD.
- Creative Concern.



Executive Summary

Purpose

This report provides an overview of progress made in delivering Manchester City Council's Climate Change Action Plan (CCAP) 2020-25 during its second year; April 2021 – March 2022.

Background

The Council declared a Climate Emergency in July 2019 and developed the 5-year Climate Change Action Plan (CCAP) 2020-25, setting out its plan to respond to the Climate Emergency, tackle climate change and take action to become a zero-carbon organisation by 2038.

The Climate Change Action Plan 2020-25 sets a target for the Council to reduce its direct CO₂ emissions by 50% between 2020 and 2025 based on a 13% year on year reduction trajectory to reach zero-carbon by 2038.

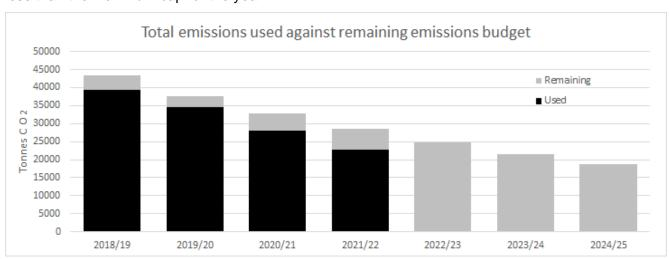
The CCAP includes 43 individual actions. These are organised into five thematic workstreams, each split into two sections – Council direct actions and City-wide leadership actions. The five workstreams are:

- Buildings and Energy
- Travel and Transport
- Reducing Consumption Based Emissions & Influencing Suppliers
- Adaptation & Carbon Sequestration
- Influencing behaviour & Being a Catalyst for Change

Key Messages

The Council has made good progress to date and is on track to reduce its direct CO₂ emissions by 50% by 2025. Since 2020, the Council has exceeded its annual reduction targets, achieving 29.4% reductions so far.

In 2021-22, the Council emitted 22,807 tonnes of CO₂ which is 84% of the available budget. This is less than the maximum cap for the year.



In 2021, the CCAP 2020-25 was rated one of the strongest in the country, being 1st place amongst single tier authorities and 3rd overall out of 409 UK Local authorities. This was assessed by Climate Emergency UK who support Local Authorities to deliver climate ambitions.

FINAL Annual Report 2020-21

The Council already put in place investment of approximately £192m to deliver the 5-year Plan. However, it has committed a further £800,000 of revenue investment as part of the 2022-23 budget for the Council, which will provide vital additional capacity to support delivery of the CCAP across the Council. The new posts include:

- Zero Carbon Project Manager within Strategic Housing to help develop and deliver the Zero Carbon Housing Strategy
- Zero Carbon Workforce Development Manager to further embed Carbon Literacy across the Council delivering bespoke programmes tailored to specific needs
- Sustainability Project Manager working specifically to eliminate avoidable Single Use Plastics within the Council and events

Successes

A selection of accomplishments made during 2021-22 is set out below:

The West Gorton Community Park won two awards: a 'Golden Pineapple' Award from the Festival of Place, the Excellence in Flood and Water Management award at the Landscape Institute Awards. The Park was highly commended in the Environment Agency's Flood and Coastal Resilience Awards





The Council secured an additional £4.9m of funding from the Public Sector Decarbonisation Scheme, to continue the Estates Retrofit programme

69 new low carbon Council properties are being developed by the Council in Newton Heath. These properties will include a range of innovative features including solar PV, Electric Vehicle charging, ground source and air source heating, plus living green roofs and walls





26 eCargo bikes and 6 eCargo trailers are now being used across Council teams, city partners and a public hire schemes as part of a project launched in January 2022 in collaboration with the Energy Saving Trust



A "Zero Carbon Culture Guide" was launched in collaboration with sustainability specialists, Julie's Bicycle. The guide supports cultural organisations to reduce their carbon emissions. Staff in Culture and Events teams received **Enhanced Carbon Literacy training** to support implementation of its principles, along with those in the existing 'Sustainable Event Guides'



Working with Manchester City Council, the National Football Museum has taken significant action to put environmental practices in focus. The Museum drafted its first Carbon Reduction Plan, trained staff in carbon literacy, secured a new waste collection contract which guarantees no waste to landfill, and updated travel advice to encourage visitors to use low carbon modes of transport. The Museum building is also part of the Council Estates Retrofit Programme



FINAL Annual Report 2020-21

Challenges

In 2021-22, a number of project risks and issues were identified and managed as part of the formal programme management process. The two issues highlighted below are ongoing risks, which impact several actions within the Climate Change Action Plan:

- There are ongoing supply chain issues following COVID-19, which are impacting progress.
 For example, over half of the electric Refuse Collection Vehicles arrived approximately 9months later than originally planned. This means the associated carbon savings need to be
 reviewed to assess the impact on annual emission reduction targets and the overall carbon
 budget.
- Increases in gas and electricity prices impacting programmes of work and reinforcing the
 need to take action, such as retrofitting buildings, particularly housing. This has also resulted
 in more organisations looking to purchase solar farms, leading to the market becoming more
 challenging. The Civic Heat Network and connected buildings are needing to be monitored
 daily to ensure the most efficient operating practice is in place.

CO₂ Emissions

The current CCAP has a target to reduce the Council's direct emissions by 50% over the five-year period of 2020-25. This is a science-based target based on research conducted by the Tyndall Centre in 2018.

- Since the start of this CCAP (2020-21), emissions have reduced by 29.4%.
- To stay within its carbon budget, and achieve the overall 50% reduction target, the Council
 must reduce its emissions by 13% every year, for five years.

The budget for the period of this report (2021-22) was 27,056 tonnes of direct CO₂ emissions. The Council emitted 22,807 tonnes of CO₂ – using 84% of the available budget.



27,056 tonnes CO₂ – Emissions **budget** 2021-22

22,807 tonnes CO₂ – Emissions **released** 2021-22

These emissions are associated with Council buildings, streetlights, waste collection, operational fleet, and staff travel. As well as the carbon savings created by a range of proactive measures (detailed throughout this report), additional savings were delivered as a result of the decarbonisation of the national grid.

FINAL Annual Report 2020-21

Figure 1 shows the Council's total emissions in the last three years.

In 2020-21 emissions are 10.6% lower than the previous year.

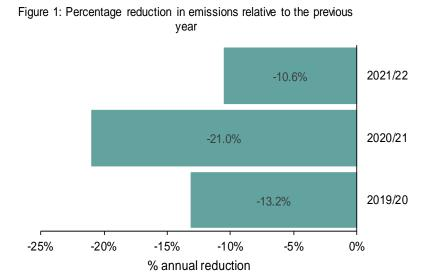


Figure 2 shows the carbon budget since 2018-19 and, the actual emissions from the Council generated.

Between April 2018 and March 2022, the Council's direct emissions totalled 117,765 tonnes of CO₂, which is 17,221 tonnes - 15%, under-budget.

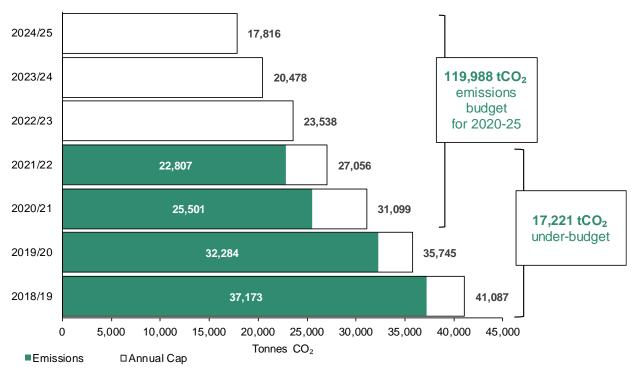


Figure 2: Total Council emissions vs annual budgets

FINAL Annual Report 2020-21

The Pathway to Zero Carbon 2038

In addition to the targets for 2020-25, the Council has a target to reach zero-carbon by 2038 (at the latest). The trajectory to this point is shown in Figure 3.

The Council's carbon budget extends beyond 2038 (covering the period 2018-19 to 2099-2100). But as would be expected, most of the carbon budget is allocated to the start of the pathway to zero carbon, as this is the period when the greatest savings need to be made.

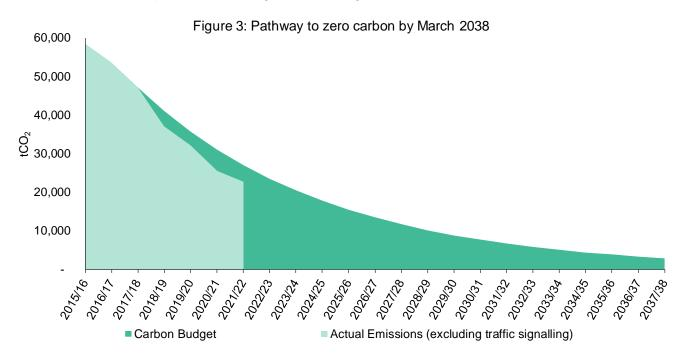


Figure 4: Council emissions 2021/22

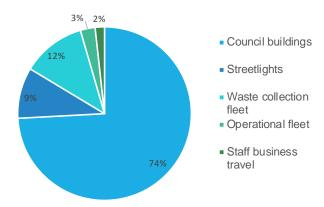


Figure 4 shows a breakdown of the council emissions for this period 2021-22.

Buildings are the most significant contributor to the Council's direct emissions (74%), followed by the waste collection fleet (12%) and streetlights (9%).

All these emissions have been targeted for proactive change which is detailed later in this report.

The following charts (figures 5 - 10) show emissions for each of these five categories over the last thirteen years, starting in 2009-10.

Figure 5 shows emissions from energy use in Council buildings have steadily declined over the 13 years since 2009-10 and that the total energy used in 2021-22 (kilowatt hours of gas, electricity, and oil) is 10% lower than the year before.

The reductions in energy use have been driven by the proactive installation of energy efficiency measures and renewable energy generation capacity across the Council's estate, as well as the decarbonisation of the national grid.

FINAL Annual Report 2020-21

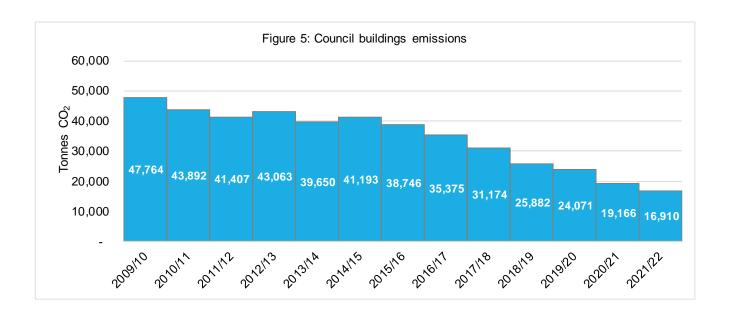


Figure 6 shows that emissions from streetlights have significantly reduced over the past three years due to the large-scale retrofitting of LED lightbulbs. The streetlights replacement programme was completed in December 2021. Total energy used by streetlights in 2021-22 was 3% lower than the previous year and emissions were 86% lower than in 2009-10. The full impact of this work will be seen in 2022-23.

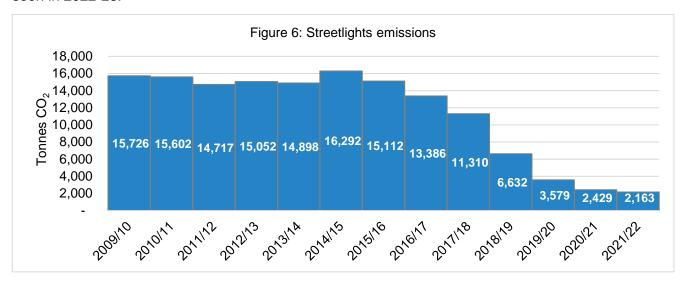


Figure 7 shows that emissions from the waste fleet have remained relatively consistent since Biffa began delivering the Councils household refuse collection and street cleansing services in 2015 (marked with an *asterix in Figures 7 and 8).

As part of this change, 28 road sweepers and 40 refuse collection vehicles were transferred from the Council to Biffa and the emissions from this equipment transferred from operational fleet to waste collection. The changeover can be seen in both Figures 7 and 8.

Emissions from the waste collection fleet in 2021-22 are 9% lower (-281 tonnes CO₂) than in the previous year (2020-21).

FINAL Annual Report 2020-21

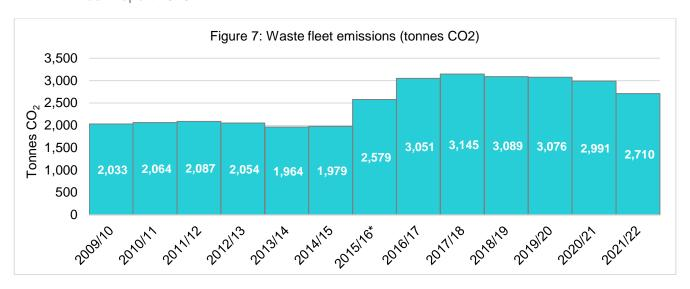


Figure 8 shows emissions from the Council's operational fleet have reduced by 78% over the last 13 years and in 2021-22, emissions were 1% lower (-8 tonnes CO₂) than the previous year (2020-21). Switching fleet vehicles to electric has contributed to this reduction in 2021-22.

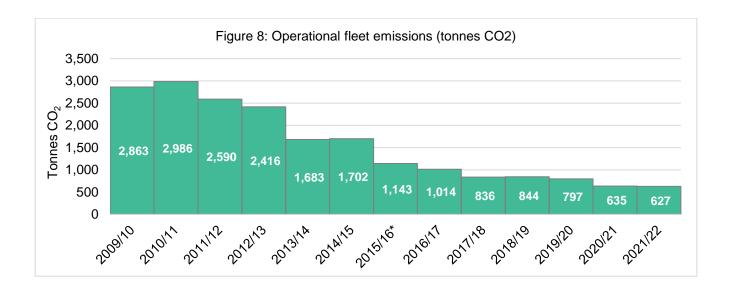


Figure 9 shows a 41% increase in emissions from business travel in 2021-22 (+116 tonnes CO₂) compared to 2020-2021. The easing of COVID-19 restrictions may have contributed to the figure increasing on the previous years, although levels remain significantly lower than pre-pandemic emissions.

The miles travelled by car (e.g., staff mileage in their own vehicles, taxis, or car club) increased by 87% compared to the previous year, and miles travelled by rail and air were up by 227% and 260% respectively compared to 2020-21. Again, this is a result of activities resuming after Covid-19.

FINAL Annual Report 2020-21

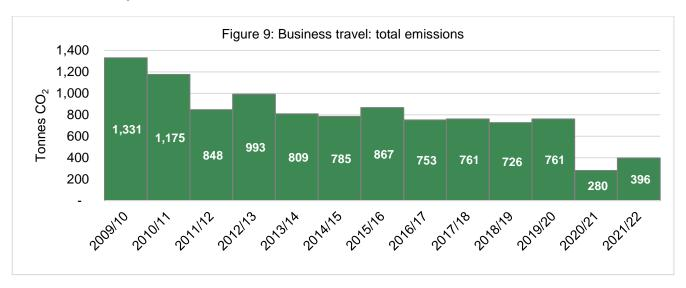
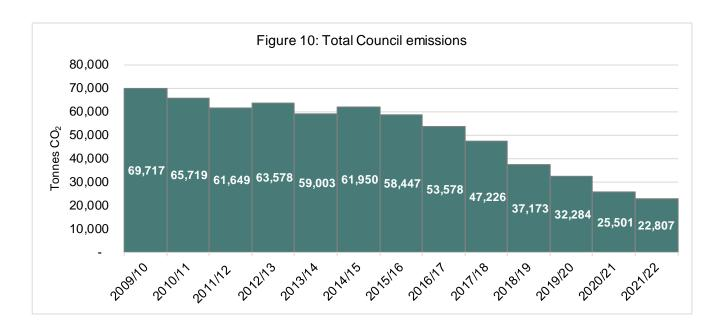


Figure 10 shows the Councils total emissions over the last 13 years and reflects the overall downward trends seen in Figures 5-8.

CO₂ emissions in 2021-22 were 10.6% lower (-2,694 tonnes CO₂) than in the previous year (2020-21) and 67% lower than in 2009-10.



Key Achievements



Manchester City Council's Climate Change Action Plan (CCAP) 2020-25 has been rated one of the strongest in the country, being 1st place amongst single tier authorities and 3rd overall out of 409 UK Local authorities. This was rated by Climate Emergency UK who support Local Authorities to deliver climate ambitions



The Executive Member for Environment attended COP26 and formally signed the Food and Climate Declaration on behalf of the Council



69 new low carbon Council properties are being developed by the Council in Newton Heath. These properties will have innovative features including solar PV, Electric Vehicle charging, ground source and air source heating, plus living green roofs and walls.



£600,000 funding has been secured as part of the Greater Manchester Warm Homes Fund to install central heating systems in fuel poor homes for up to 50 homes



The West Gorton Community Park has won two awards: a 'Golden Pineapple' Award from the Festival of Place, the Excellence in Flood and Water Management award at the Landscape Institute Awards and has been Highly Commended in the Environment Agency's Flood and Coastal Resilience Awards



The Council secured an additional £4.9m of funding from the Public Sector Decarbonisation Scheme, to continue the Estates Retrofit programme



The Council's own housing development company known as "This City" was launched in February 2022. The focus is to deliver high-quality, low-carbon, affordable homes in Manchester



All 32 Ward Plans contain localised positive climate action, which have been developed through engagement with the Neighbourhood Climate Change Officers, Ward Members, residents, and local businesses

FINAL Annual Report 2020-21



26 eCargo bikes and 6 eCargo trailers are now being used by Council teams, city partners and a public hire scheme as part of a project launched in January 2022 in collaboration with The Energy Savings Trust.



The Council has launched a "Reusable Cups Guide". This adds to the suite of sustainable events guides, which are being rolled out across Manchester events



A range of walking and cycling improvement across the City as part of the Mayor's Challenge Fund



A "Zero Carbon Culture Guide" was launched to support Manchester's culture sector to become zero carbon in collaboration with sustainability specialists, Julie's Bicycle



Working with Manchester City Council, the National Football Museum has taken significant action to put environmental practices in focus. The Museum drafted its first Carbon Reduction Plan, trained staff in carbon literacy, secured a new waste collection contract which guarantees no waste to landfill, and updated travel advise to encourage visitors to use low carbon modes of transport.

The Museum building is also part of the Council Estates Retrofit Programme and will receive £1.9million from the Public Sector Decarbonisation Fund to upgrade its air handling, heating, and cooling systems in 2022-23.



The Council has committed a further £800,000 of revenue investment as part of the 2022-23 budget setting for the Council, which will provide vital additional capacity to support delivery of the CCAP across the Council. New posts include:

- Zero Carbon Project Manager within Strategic Housing to develop and deliver the Zero Carbon Housing Strategy.
- Zero Carbon Workforce Development Manager to further embed Carbon Literacy across the Council, delivering bespoke programmes tailored to specific needs
- Sustainability Project Manager working specifically to eliminate avoidable Single Use Plastics within the Council and events

FINAL Annual Report 2020-21

Risks and Issues

In 2021-22, a number of project risks and issues were identified and managed as part of the formal programme management process. The two issues highlighted below are ongoing risks, which impact several actions within the Climate Change Action Plan:

- There are ongoing supply chain issues following COVID-19, which are impacting progress.
 For example, over half of the electric Refuse Collection Vehicles arrived approximately 9 months later than originally planned. This means the associated carbon savings will need to be reviewed to assess the impact on annual emission reduction targets and the overall carbon budget.
- Increases in gas and electricity prices are having an impact across programmes, and this is
 reinforcing the need to take action. For example, there is greater urgency for buildings to be
 retrofitted, particularly housing; and there are more organisations looking to purchase solar
 farms, leading to the market becoming challenging. Furthermore, to ensure the Civic Quarter
 Heat Network and its connected buildings remain as efficient as possible, the Council is
 monitoring the supply and demand on a daily basis.

Progress Report by Workstream

Buildings and Energy (Workstream 1):

Action 1.1 Carbon Reduction in Council Estate

In 2021-22, work continued to decarbonise the Council's operational buildings, using Council budget and grant funding, which included:

- £19.1m secured from the Government's Public Sector Decarbonisation Scheme Phase 1 (PSDS 1)
- £1.2m from European Regional Development Fund 'Unlocking Clean Energy in Greater Manchester' project (UGCEM)
- Over £6m of Council's own capital investment as well as our own planned schemes of work

| PDSD Phase 1 Buildings | Forecast tCO2 |
|--------------------------------|---------------|
| | Saving PA |
| Arcadia Leisure Centre | 58 |
| East Manchester Leisure Centre | 119 |
| Hough End Leisure Centre | 80 |
| Moss Side Leisure Centre | 55 |
| North City Leisure Centre | 182 |
| Space Studio | 33 |
| Sharp Project | 53 |
| Town Hall Extension | - |
| Wythenshawe Forum | 188 |
| Manchester Aquatic Centre | 505 |
| National Cycling Centre | 354 |
| Zion Arts Centre | 79 |

Targeting the most carbon intensive buildings first, PSDS1 work covered 12 Council buildings which have undergone retrofit work, due to be completed by summer 2022.

The improvements include fitting a range of low carbon technologies such as air and ground source heat pumps and LED lighting, as well as measures to improve the efficient running of the buildings, such as new Building Energy Management systems. Energy generation and storage in the form of solar panels and batteries have also been installed on suitable buildings.



FINAL Annual Report 2020-21

Examples of the work completed to date includes:

- The National Cycling Centre parts of the building fabric as well as the heating, lighting and power were addressed to enable the building to run more efficiently. Specially designed car ports with solar panels will also be installed in the car park
- Hammerstone Road Depot a refurbishment programme has been complemented by a new insulated roof, window replacement, wall and cladding insulation, new mechanical and electrical installations including LED lighting, building controls, energy monitoring and an expansion of the electric vehicle charging infrastructure. Again a solar photovoltaics (PV) array on the roof will follow



• Gorton Library - an innovative new hydrogen boiler has been installed.

The target CO₂ savings for the Carbon Reduction Programme is 3,754 tonnes per annum.

The Council has secured an additional £4.9m of funding from the Public Sector Decarbonisation Scheme Phase 3, to retrofit eight more buildings, including the National Football Museum, One Central Park, Harpurhey District Office and several resource centres throughout 2022-23.

Action 1.2 Manchester Low Carbon Build Standard

A Manchester Low Carbon Build Standard has been developed and is now being implemented in Capital Programmes. The standard contains design guidance for Manchester City Council's new build and refurbishment projects with the aim to reduce the carbon impact of new build developments delivered by the Council.

The areas covered include fabric improvements, decarbonising heat, energy efficient lighting, controls and metering, ventilation, renewable energy generation, reducing water consumption, use of low energy equipment, performance monitoring and recycling. All new projects put forward for inclusion in the Capital Programme must now demonstrate how they comply with the new standard as part of the business case process.

Action 1.3 Building and Energy Strategy

Manchester City Council's Building and Energy Strategy sets out the approach for reducing carbon emissions across the operational estate, including the procurement of green energy, the generation of renewable energy, and infrastructure to support the wider take-up of electric vehicles. It informs the ongoing retrofit of the Council's estate to reduce carbon emissions.

Action 1.4 Large Scale Renewable Energy Generation

In April 2021, a feasibility study and options appraisal were completed following identification by Manchester City Council that more radical measures were needed to achieve a 50% reduction in the Council carbon emissions by 2025.

The study recommended two options for the Council:

- to purchase a Solar PV facility,
- to negotiate a suitable Power Purchase Agreement (PPA).

Work is now ongoing to progress these options.

FINAL Annual Report 2020-21

Action 1.5 LED Streetlights

A programme to retrofit Manchester's streetlights with LEDs, completed in December 2021. 55,000 LED streetlights have been installed across the city. Emissions from streetlights are down 86% from 2009-10.

Action 1.6 Civic Quarter Heat Network

The Civic Quarter Heat Network (CQHN) provides a heat and power solution for some of Manchester's most iconic buildings. There is 2km of insulated pipework and cables distributing electricity, heat and hot water to the Six buildings connected to the Energy Centre (the Town Hall Extension, Central Library, Manchester Central Convention Centre, the Bridgewater Hall, Manchester Art Gallery and Heron House). The Town Hall will be connected following the completion of its current refurbishment in 2024.



Heat and power are generated by a 3.3MW

Combined Heat and Power Unit (CHP), based at the new Energy Centre, with the iconic 'Tower of Light'. The CHP Unit is currently running on gas, however, it has the potential to further decarbonise, for example by adding hydrogen.

Action 1.7 Energy efficient housing across the City

A stock condition survey was undertaken across the Private Rented Sector. The Council have continued to work with the Zero Carbon Working Group of the Manchester Housing Providers Partnership to ensure all social housing properties are on a path to zero-carbon.

In February 2022, the Council launched its own housing development company known as "This City", with the focus being to deliver high-quality, low-carbon, affordable homes in Manchester.

Action 1.8 Energy Efficient Housing



In January 2021, the Council began work on a mix of **69 low carbon social houses and flats**, that will feature solar PV panels, electric vehicle charging points, ground source heat pumps, a green roof and green walls. Once complete, the Newton Heath site will be managed by Northwards Housing. Discussions are ongoing with the Council's Private Finance Initiative (PFI) contractors to identify savings from other work to cover low carbon improvements.

Works have been carried out on the Social Housing Decarbonisation Fund (SHDF) Demonstrator scheme in partnership with One Manchester Housing Association. Around **90 properties along Grey Mare Lane in Beswick will undergo deep retrofit works**, with 70% taking up a heat pump. As part of the Greater Manchester Warm Homes Fund, around **50 Manchester homes** will benefit

from first time central heating systems, utilising £600,000 funding delivered by AgilityEco.

FINAL Annual Report 2020-21

Action 1.9 Energy Efficiency in Commercial and Non-Domestic Buildings

The Council has ongoing engagement with partner organisations, such as the Growth Company which provides advice and support to businesses across Manchester to take energy efficient measures on their own buildings. This programme of support is ongoing.

Action 1.10 A Local Energy Plan for Manchester

Manchester City Council has a Local Area Energy Plan for Manchester, which was developed as part of the Greater Manchester Local Energy Market project. The plan will assist the Council and partners to make sure the city's energy infrastructure meets the needs of the city, whilst identifying locations to increase renewable energy and determine suitable sites for innovative energy projects. The Council is now using the plan to consider the next steps.



Action 1.11 Leasing or Disposing of Council Land and Buildings

The Council's Development Team is creating a way to assess the carbon impact of land and asset disposal. It is looking at the impact of asset disposal on a wide range of related issues, e.g. capital receipts, achieving best value, links to the delivery of other policies, and the impact on procurement and state aid. It will look at thresholds for transactions, the skills and resource needed and ways to measure impact.

Action 1.12 A New Manchester Local Plan

The Manchester Local Plan is progressing with consultations due to take place during summer 2022. Adoption of the Local Plan is scheduled for autumn 2023.

In August 2021, Manchester Climate Change Partnership published its "Roadmap to Net Zero Carbon New Buildings in Manchester". This sets out a proposal for all new buildings in the city to be zero carbon from 2023, without offsetting or a carbon tax. This will be incorporated into the Local Plan process.

Action 1.13 Partnership Work with Experts on Buildings

Work has been continuing to support the University of Cambridge with the development of supporting KPIs and scoring metrics for their 'Achieving Net Zero' Carbon Code, which has been developed in conjunction with the Construction Leadership Council, HS2, Environment Agency, Highways England and the wider construction industry.

The proposals which have been drafted in such a way to support both the largest contractors and SMEs to deliver on their existing Achieving Net Zero Plans and to develop such plans where required. The Code was launched at COP26 in October 2021.

Travel and Transport (Workstream 2):

Action 2.1 Decarbonise Waste Collection

The Council has invested £9.8m into decarbonising its waste fleet and improving air quality by purchasing 27 electric refuse collection vehicles - 50% of its existing diesel fleet.

25 vehicles were operational throughout 2021-22. The remaining 2 vehicles will be operational in Spring 2022. Some delays were experienced due to the impact of COVID-19 on the supply chain, resulting in the receipt of the new vehicles being later than originally planned.

Following delivery of the new electric waste fleet, each vehicle was fitted with the additional camera and software installations, along with being wrapped in the Council's zero carbon branding.



Once fully operational, these trucks will save around 900 tonnes of CO₂ per year.

Action 2.2 Decarbonise Operational Fleet

At the beginning of the year, the corporate vehicle leasing contract was re-procured as part of the ongoing programme to replace petrol and diesel vehicles with more sustainable alternatives.

During 2021-22, the Council's electric fleet increased from 17 to 37 vehicles (17% of the total fleet) and one of the hybrid vehicles was returned to the provider as it was no longer needed, leaving two hybrid vehicles remaining in the fleet.

New electric vehicles have been deployed across Facilities Management, Grounds Maintenance, Highways, Pest Control, Bereavement Services, Galleries, Mail Room, Arboriculture and Manchester Contracts.

There are currently **69** vehicles that require towing capabilities and specialist heavy goods vehicles in the fleet, which cannot be replaced as there is no non-internal combustion engine alternative on the market yet. The supply of new electric vehicles is challenging due to the increased global demand and the shortage of components, such as batteries. The Fleet Services Manager is maintaining an ongoing dialogue with suppliers.

In January 2022, the Council launched the eCargo bike project. £173,000 was awarded to the



Council and partners to purchase a fleet of 26 electrically assisted cargo bikes and trailers. The project, funded by the Energy Savings Trust, aims to speed up the local delivery of goods and services as well as reduce carbon emissions. Twelve bikes and three trailers form part of the Council's operational fleet, the remaining bikes are being used by the University of Manchester, Manchester Metropolitan University, three social enterprise organisations and providing a 'bike library' for short-term leases to local residents.

FINAL Annual Report 2020-21

Action 2.3 Sustainable Travel Policy

In April 2021, a **Senior Project Manager** was appointed to support the development and delivery of our **Sustainable Staff Travel Policy** and travel incentives (action 2.8), which complement the policy.

Personnel Committee approved the <u>Sustainable Staff Travel</u> <u>Policy</u> on the 15 December 2021. As a result of work on the policy, a car club vehicle is now available at Etrop Court, the Council's Wythenshawe district office. Further implementation will continue throughout 2022/23.



Action 2.4 Walking and Cycling

Manchester City Council has secured £325,000 from the Department for Transport's (DfT) Active Travel Capability Fund to support the development of the Active Travel Strategy for the city and develop a pipeline of potential schemes. Calls to tender for the appointment of a consultant to develop the strategy and investment plan opened in January 2022. An appointment is expected to be made during the first guarter of 2022-23.

The Council was awarded £3.95m during 2021-22 via Transport for Greater Manchester (TfGM) from DfT's Active Travel Fund, to make improvements to Alan Turing Way and High Street and Fountain Street traffic free streets. The funding will be used to develop high quality walking and cycling routes, improve safety of the existing ones and connect segregated cycleways. Further work to develop both schemes will be progressed throughout 2022.

Funding from the Active Travel Fund and the Mayor's Challenge Fund is supporting work on the following Bee Network schemes:

- Northern Quarter scheme is well underway, with the first phase complete. The new signalised crossing at the junction of London Road and Ducie Street (close to Piccadilly Station) provides improved crossing for pedestrians and cyclists at the busy intersection
- Plans for the next phase of Stevenson Square are out for consultation
- Work started on the Northern Eastern Gateway scheme in January 2022
- Chorlton Cycleway is almost complete, with the exception of one area where work is due to finish in Autumn 2022
- Rochdale Canal towpath proposals have been agreed
- Withington proposals for improvements and road safety measures are being developed
- Consultation has taken place for the development of the City Centre Triangle, which will be followed by the development of more detailed plans.

FINAL Annual Report 2020-21



In October 2021, TfGM eHubs project launched in Chorlton, Chorlton Park, Whalley Range, Ancoats and Beswick with eCargo "Cargoroo" bikes available to the

public on an hourly hire charge.

In November 2021, the first phase of the Bee Network Cycle Hire scheme was operational with bikes

available along Oxford Road, and Piccadilly Station to Fallowfield. Docking stations in this phase were deployed in January 2022.



Action 2.5 Strategic Transport Infrastructure

In November 2021, the Greater Manchester Streets for All Strategy was approved by Manchester City Council's Executive Committee. The purpose of the strategy is to set out Greater Manchester's progressive approach to managing our streets and making them easier to access and get around by all.

In February 2022, a draft annual progress report for the Greater Manchester Transport Strategy 2040 was published. The report reflects key developments during 2021, setting out delivery priorities for the year ahead as well as update on progress in delivering the Greater Manchester Transport Strategy and Five-Year Transport Delivery Plan 2021-26.

GM Cycle Hire Scheme

The scheme is being rolled out across the GM region and Beryl – nationwide UK shared mobility provider - was chosen as the preferred supplier. Between November 2021 and January 2022 work was undertaken with TfGM and Beryl to approve the locations for **35 docking stations** along the Oxford Road Corridor.

Electric Vehicle Charging Infrastructure

The Council continues to work with TfGM on rolling out Electric Vehicle charging infrastructure as funding becomes available, including through the Government's On-Street Residential ChargePoint Scheme.

Greater Manchester Clean Air Plan



The Government instructed many local authorities across the UK to take quick action to reduce harmful Nitrogen Dioxide (NO₂) levels following the Secretary of State issuing a direction under the Environment Act 1995.

The 10 Greater Manchester local authorities, the Greater Manchester Combined Authority (GMCA) and

Transport for Greater Manchester (TfGM) are working together to develop a Clean Air Plan to tackle NO₂ exceedances at the roadside, known as the Greater Manchester Clean Air Plan. The Plan is a package of measures to deliver NO₂ reductions to within legal limits within the shortest possible time and by 2026 at the latest. Development of the Plan is underway in consultation with Government.

FINAL Annual Report 2020-21

Action 2.6 City Centre Transport Strategy

The Council secured funding to support key sustainable transport schemes across Manchester, including Metrolink, bus priority corridors, walking and cycling infrastructure. This funding forms part of the wider bid in collaboration with other Greater Manchester Local Authorities to secure

£1.07bn in capital funding for transport infrastructure in Greater Manchester (GM) as part of the GM City Region Sustainable Transport Settlement.

Transport for Greater Manchester (TfGM) is working to measure carbon reduction benefits expected through the delivery of active travel targets set out in the City Centre Transport Strategy.

Action 2.7 Aviation Emissions

Manchester Airport Group (MAG) was listed as one of **300 companies** that achieved the greatest reduction in its greenhouse gas emissions between 2014 – 2019 by the <u>Financial Times Europe</u> <u>Climate Leaders</u>. This takes account of Scope 1 and Scope 2 emissions (those directly produced by the organisation and those produced in generating the energy used by the organisation).



In December 2021, MAG shared a report with Environment and Climate Change Scrutiny Committee to give an overview of the relationship between aviation and the city's carbon emissions. It sets out how aviation-related emissions need to form part of a nationally agreed carbon budget for aviation, which should be compatible with the Paris Agreement, rather than being accounted for directly in the city's own carbon budget.

The Airport has been working hard to reduce the ground-based carbon impact of their activities, as well as the work that the wider Group is doing to ensure that the UK aviation sector achieves net zero emissions by 2050.

Action 2.8 Sustainable Travel Incentives

Promotion of staff travel incentives are a regular feature in staff communications, including discounted and flexible public transport tickets and the Council's Cycle to Work scheme. Cycle September was promoted and prizes from TfGM were on offer for staff.

124 applications totalling almost £160,000 were paid out during 2021-22 via the Cycle to Work scheme. This figure shows a continuous uptake and interest in active travel amongst staff. The average payment was £1,285.

FINAL Annual Report 2020-21

Reducing Consumption-based Emissions (Workstream 3):

Action 3.1 Sustainable Procurement

The Council introduced a 10% environmental weighting taking the total social value weighting to 30%. During 2021-22, following a successful trial, this became a standard requirement for all new tenders except in exceptional circumstances.

This additional 10% weighting asks suppliers to **highlight how they are supporting the city's zero carbon ambition** and what steps they are taking to incorporate environmentally friendly practices.

The Integrated Commissioning and Procurement (IC&P) team has worked with commissioners and contract leads across the council to support the implementation of the new weighting and has provided additional guidance and training to enable staff to assess tenders.

Action 3.2 Tyndall Centre Report on Manchester's consumption emissions

A key recommendation from the Tyndall Centre for Climate Change Research into the City's consumption emissions relates to estimating emissions associated with particular goods and services and taking steps to reduce them. The IC&P team has been working with key stakeholders, including Core Cities to establish how best to approach this challenge and identify solutions for capturing this data.

Work is being carried out with specific teams within the Council, such as Highways and ICT to identify areas where carbon emissions can be monitored, and further efficiencies made.

Additionally, the Council has been working to develop a range of supplier toolkits to encourage and support zero carbon practices across our supplier chain.

Action 3.3 Single Use Plastics (MCC Operational Estates & Markets)

The Council has pledged to take action to reduce avoidable Single Use Plastics

(SUPs) by 2024 in line with the Plastic Free Greater Manchester Pledge. To achieve this, a new **Sustainability Project Manager** was appointed to develop and deliver an action plan to reduce avoidable SUPs on Council land and to implement a strategy for influencing external partners.

New UK Government legislation introduced in October 2020, banned the use of specific SUPs (straws, cotton buds, drinks stirrers) across all Retail and Wholesale Markets, which has been incorporated into our trader licensing agreements. Whilst it is the Traders responsibility to comply with the legislation, the Markets team has been reminding all traders of the requirements set out in the legislation, which was particularly important this year on the return to 'business as usual' post COVID-19 restrictions.

In February 2022, a new Waste pilot project began to review how the supply and demand of wheelie bins can be improved to reduce plastic waste. This involved a trial with the supplier **to recycle the plastic from old bins as content for the new bins.** Findings of the trial will be provided in 2022-23.

Action 3.4 Citywide Supplier Toolkit

A Supplier Toolkit 'Social Value and Environment Guidance for Suppliers and Bidders for Council Contract Opportunities' has been published on MCC's website, with an opportunity for the wider public to provide feedback.

The Toolkit, developed by the Council's IC&P team with support from the Business Growth Company aims to support suppliers, particularly SMEs to respond to the **10% environmental weighting**. The Toolkit has been shared with Procurement and Commissioning Leads across Greater Manchester to share knowledge and best practice.

FINAL Annual Report 2020-21

Action 3.5 Single Use Plastics (licensing and events)

In 2021/22, large scale events were able to recommence following COVID-19 restriction easing.

During the COVID-19 lockdown period, research was undertaken to identify how Council events could be made more sustainable. Two key focus areas were identified:

- 1) Single Use Plastic reduction across cold drinks cups, and
- 2) Using alternative power supply for events to avoid diesel generators.

In October 2021, a Reusable Cups Guide was launched for event organisers as a result.



In January 2022, an initial scoping project began to identify need and outline specification for improving access to grid power for live events. The study looks at 3 parks sites and approximately 10 city centre sites. As a pilot project in 2021, the Council worked with the Manchester International Festival (MIF) to install access to grid power from the National Football Museum to remove the need for diesel generators to power stages and cabins for its Festival Square. This new power source will feed into the power improvement project.

Action 3.6 A Sustainable Food System

In January 2022, The Manchester Food Board (MFB) produced an action plan to better align with the Our Manchester principles and include a key objective to "Reduce environmental impacts throughout the food system with a focus on food waste and a shift to more ecological practices". The MFB is chaired by Councillor Rawlins, Executive Member for Environment & Transport.

The Council's Food Response Team is working with the MFB to assist with the delivery of the action plan. There is also ongoing engagement with Greater Manchester Food Operations Group to ensure best practice and regional resources are being shared.

Ongoing engagement between the MFB secretariat, FoodSync, the Manchester Climate Change Agency and the Council's Zero Carbon team is underway to better understand the priorities of the Manchester Food Board and how the Council can support these priorities.

Climate Change Adaptation and Carbon Sequestration (Workstream 4)

Action 4.1 Manchester Tree Action Plan

In total, 7021 trees were planted across the City on known schemes, including 2620 hedge

trees and 8 Community orchards.

Watering programmes continued throughout to protect the trees planted to date. Five new Tree Preservation Orders (TPOs) were also declared in 2021, taking the overall number to 404.

Over the course of the year, the Council's tree officers have continuously liaised with Neighbourhood teams' Climate Change officers, Ward Councillors and community representatives to understand local needs and priorities.

In 2021, significant work was undertaken to develop a new fundamental appraisal of the City's tree resource. This work will shape the development of the new Tree and Woodland Action Plan in 2022 and will draw on information from the Managing Manchester's Trees and Tree Opportunity mapping work.



Action 4.2 Embedding Nature Based Solutions

Work to embed nature-based solutions (NBS) for flood resilience in open spaces, highways and new developments across the city continued in 2020/21.

Mayfield – In 2021, work began on site at the Mayfield mixed use development. As part of the landscape led approach, the SiX-acre public park on the outskirts of the city centre was one of the first elements to begin. It includes the historic "daylighting" of a 400 metre stretch of the River Medlock, making this part of the river visible again for the first time in nearly 100 years. The Park is scheduled to open to the public in September 2022.

West Gorton Community Park – Since its opening in July 2020, West Gorton Community Park (the 'sponge park') has **WON**

SEVERAL AWARDS, including a Landscape Institute Award for Excellence in Flood and Water Management. Multiple activities have been organised on site by regeneration charity Groundwork Greater Manchester to help the development of a Friends group.



Our Rivers, Our City vision – In September 2021, MCC commissioned the River Valley Strategy (funded by the EU Horizon 2020 GrowGreen project). This comprehensive study sets out the importance of the Rivers Irk, Mersey and Medlock to the City, especially in terms of maximising their flood mitigation potential.



Resilient River Valleys Programme – Led by Groundwork Greater Manchester, this ambitious two-year, £1m programme will focus on delivering nature-based solutions to enhance the climate resilience of our river valleys. It will help improve access to, along and across our river valleys for people and nature. This will be achieved using sustainable management and new employment and training opportunities.

FINAL Annual Report 2020-21

Implementation Plan for the Green & Blue Infrastructure Strategy – The updated plan was shared with Environment & Climate Change Scrutiny Committee in March 2022. The plan includes over £150m worth of expected environmental improvements that will support the Our Manchester Vision over the coming five years. This work will shape climate resilience and environment policy within the Local Plan that is currently in development.

Action 4.3 Tree Opportunity Mapping

Using detailed data sets, the Council City Policy Team was able to deliver **ward level insight into tree capacity**, identifying where and how tree canopy can be increased effectively, sustainably, and appropriately.

Capacity mapping will help steer new local campaigns for tree planting and will help address environmental inequalities, allowing better prioritisation.

Further work will be undertaken in 2022-23, investigating efficiency and effectiveness of management systems and processes across the City's treescape.

Action 4.4 Maximising Council Contribution to the Northern Forest

£148,000 of funding was secured by the Council working with City of Trees for additional tree planting via the Department for Environment Food and Rural Affairs (DEFRA) Urban Tree Challenge Fund.

Tree Action – the 2021/22 planting season marked the second year of the Council's £1m tree planting programme. All wards have been surveyed for the new street tree planting.

Four new community orchards were planted with community support and training delivered by The Orchard Project in Delamere Park (Openshaw), Platt Fields Park (Fallowfield), Mersey Bank Fields (Chorlton) and Kenworthy Wood (Northenden).

Manchester saw three events take place as part of the **Queen's Green Canopy** - a unique tree planting initiative created to mark Her Majesty's Platinum Jubilee in 2022 which invites people from across the United Kingdom to "Plant a Tree for the Jubilee". Further details of these events are included below.



Oak Trees being planted to form a brand-new feature avenue at the Heaton park in December 2021. The event was attended by Councillor Tracey Rawlins and the Deputy Lieutenants of Greater Manchester. This also formed part of the Tree Action MCR programme.

Planting of a Covid Beacon Oak Tree took place in Fog Lane Park, Didsbury, as a living legacy for all those lost and affected by the Covid 19 pandemic. This event, held in December 2021, was attended by Friends of Fog Lane Park, green champions from St Cuthbert's Primary School and Council staff. Further Covid Beacon trees have been planted in Manchester parks and cemeteries as a legacy of the pandemic.



FINAL Annual Report 2020-21



An Oak Tree has been planted in Wythenshawe Park in March 2022. This event was attended by the Lord Mayor and Lady Mayoress, Councillor Tracey Rawlins and Councillor Rabnawaz Akbar.

FINAL Annual Report 2020-21

Catalysing Change (Workstream 5):

Action 5.1 Carbon Literacy

During 2021-22, the rollout of Carbon Literacy training for staff and elected members continued through virtual learning sessions.

In the first quarter of 2021, a data cleanse was performed to ensure that the Council still meets the requirements for Silver accreditation, following the uptake of a Voluntary Redundancy and Voluntary Early Retirement offer in 2020-21. While the overall number of certified staff reduced by 163, we were still above the Silver accreditation threshold of 15% of the workforce certified.

In January 2022, Carbon Literacy training was made **mandatory** for all staff resulting in increased levels of engagement. Between March 2021 and April 2022;

- 1,279 Council staff (including Northwards Housing staff) and
- 54 **elected members** were certified carbon literate.

In addition, the Council's Carbon Literacy trainer trained **57 members of staff from Greenwich Leisure Limited and Manchester Active**, which supports the Council's ambition to achieve Gold accreditation.

The Culture and Events team were the first team within the Council to undertake a **bespoke Carbon Literacy training programme**, delivered by Julie's Bicycle, a not-for-profit sustainability organisation who work with the culture sector to act on the climate change. Officers who attended the training gained additional skills to support external partners from the sector.

As part of the 2022-23 Council budget setting, additional resource will be available to oversee delivery of the Carbon Literacy training across the Council. This will include proactively engaging with services to deliver training and commissioning external providers to develop training programmes tailored to needs of individual services.

Action 5.2 Environmental Weighting in Procurement

See update for action 3.1.

Action 5.3 Embedding Carbon in Decision-Making

This action has been built into **the core workstream of Future Shape of the Council as a key area,** embedding zero-carbon ambition into a full range of decision-making structures. Scope of this work was developed further in Q2 with aim to be delivered over the next 2 years, and will focus on the following areas:

- Adding zero carbon as a priority to the internal Service Plan 2022-23 template, which will help to understand what action is already taking place within individual services.
- Carrying out a skills audit across directorates to assess the need for more bespoke climate change training.
- Further work on monitoring the benefit of climate actions in decision-making, for example
 measuring and assessing the carbon impact across our capital programmes and monitoring
 supplier commitments through the revised procurement process.
- Further research into carbon pricing tools to help calculate the value of carbon reduction and environmental measures.

As part of the Council's 2022-23 budget setting, £800,000 WAS SECURED to provide additional resources to support delivery of the Climate Change Action Plan. The added capacity will focus on 6 key areas:

Housing Investment & Retrofit

FINAL Annual Report 2020-21

- Energy and Infrastructure Support
- Procurement
- City Policy Zero Carbon team
- Sustainable Staff Travel
- Carbon Literacy

In February 2022, Manchester City Council commissioned Julie's Bicycle to develop a **Zero Carbon Culture Guide.**

Staff from the Culture and Events teams took part in a **bespoke Carbon Literacy training programme** delivered by Julie's Bicycle and designed to equip staff with further knowledge to further support the arts and culture sector in reaching Manchester's Zero Carbon 2038 target

The Guide was produced in line with the principles from the Manchester Climate Change Framework. It outlines the Council's expectations for grant funded recipients, and the new funding agreement requirements, in preparation for the upcoming funding programmes in 2023.





Working with Manchester City Council, the National Football Museum has taken significant action to put environmental practices in focus. The Museum drafted its first Carbon Reduction Plan, trained staff in carbon literacy, secured a new waste collection contract which guarantees no waste to landfill, and updated travel advise to encourage visitors to use low carbon modes of transport. The Museum building is also part of the Council Estates Retrofit Programme.

Action 5.4 Community Engagement

Three Neighbourhood Climate Change Officers were appointed in early 2021 to engage with communities to raise awareness of climate change and encourage local action.

All of Manchester's **32 wards now have a climate change action plan**. These were developed through a series of engagement events including:



- Ward Climate Summits,
- Climate Emergency events held in Burnage, Whalley Range, and Wythenshawe
- A Creative Climate Resilience Community Pageant in Newton Heath

A Climate Youth Network was also established to further engage with residents in Old Moat and Withington. Promotional materials and a communications plan have been developed to provide as a resource to share good practice and stories across the wards.

FINAL Annual Report 2020-21

In May 2021, a zero-carbon community engagement programme 'In Our Nature' launched. The programme engaged residents across 6 pilot neighbourhoods – Hulme, Levenshulme, Moss Side, Newton Heath and Miles Platting, the

Levenshulme, Moss Side, Newton Heath and Miles Platting, the Northern Quarter, and Rusholme – to drive local climate change activity. The programme was facilitated in partnership with Manchester Climate Change Agency, Manchester City Council, Hubbub, Amity, the Tyndall Centre for Climate Change Research and Commonplace.





In Summer 2021, Manchester's first ever Community Assembly on climate change was held as part of the In Our Nature programme. Over 100 Manchester residents came together over 7 weeks to learn about climate action on a city level from a panel of experts to enable them to debate and vote on actions for a "Citizens Mandate on Climate Action" for Manchester. This was presented to Manchester City Council before being taken to COP26 in November 2021.

Action 5.5 Citywide Communications Campaign

Climate related content across the Council's social media channels, local media and internal communications has increased. Activities across all five workstreams have been highlighted, with particular focus on COP26, the Civic Quarter Heat Network, Carbon Literacy training, and community engagement.

The communications team regularly engage with the Deputy Chief Executive, the Executive Member for Environment and Transport, and the Zero Carbon team to discuss external and internal communication opportunities and shine the light on the positive news stories.

Work was complete to develop a new, coherent structure for content on the Zero Carbon pages of the Council's website. The promotion of neighbourhood community engagement events and activities across the city as well as information on how residents can get involved in local climate action has been added. The pages also contain information such as quarterly progress reports, information on Green Skills and contact details for the Climate Change Neighbourhood Officers.

FINAL Annual Report 2020-21



As part of preparations for COP26, a film was created to highlight

Manchester's journey to Net Zero.

The film summarises the actions delivered across the five workstreams.

In January 2022, **two Elected Member Learning Sessions** were delivered in on the Council's Climate Change Action Plan. The aim of these sessions was to provide members with the opportunity to familiarise themselves with climate actions across the Council and gain

the confidence to discuss climate related issues in their wards. These were held in consultation with the Executive Member for Environment and Transport.

Action 5.6 Funding Manchester Climate Change Agency

The Council continues to support the Manchester Climate Change Agency (MCCA) through funding for staff and day to day operational budget.

During the year the Agency's staff increased to **eight** which included the appointment of **four new roles**:

- Director
- Two x Deputy Directors
- Policy & Strategy Lead

The Council's funding has helped to mobilise activity within the Agency and unlock further contributions from across the Manchester Climate Change Partnership (MCCP).

A key priority for the Agency is to undertake a refresh of the Manchester Climate Change Framework, which is due to be published in Autumn 2022. **Council funding to continue to support the Agency** has been approved for 2022-23.

Action 5.7 Influencing Manchester Stakeholders

Manchester Climate Change Partnership (MCCP)

In May 2021, a progress and priorities update on the Manchester Climate Change Framework was presented to the <u>Environment & Climate Change Scrutiny Committee</u>. The update outlines the ambition for wider engagement with Manchester organisations and proposals to expand the Partnership. The Council continues to be represented at the Partnership Board by the Deputy Chief Executive and Executive Member for Environment and Transport.

In July 2021, **MCCP** formally endorsed and adopted a Net Zero Carbon New Build Policy, which proposes a zero-carbon standard for all new buildings in the city from 2023. The Partnership continue to engage with those involved in commissioning new buildings in the Manchester to further refine this proposal, with the next steps to be included in the refreshed Manchester Climate Change Framework 2022-25.

In February 2022, an update on the refresh of the Manchester Climate Change Framework 2022-25 went to the Environment & Climate Change Scrutiny Committee.

In 2021, **Manchester Airport Group became a member of MCCP**. Manchester Airport Group continue to work on reducing aviation emissions through their engagement with UK Government and other cities with airports.

FINAL Annual Report 2020-21

Action 5.8 Supporting Schools with Climate Change

Between March 2021 and April 2022, series of meetings took place between the Council's Education Team and key stakeholders across Manchester schools to discuss their circumstances and challenges around reducing operational emissions.

Information gathered from these meetings informed planning for the Bee Green Education Summit which takes place in June 2022. The Summit provides the opportunity for headteachers, facilities management and governors to gain advice and support to decarbonise their estates.



Action 5.9 Influencing Greater Manchester Stakeholders

The Council continues to push the Greater Manchester Pension Fund (GMPF) to divest from fossil fuels. Further lobbying on fossil fuel divestment has taken place via the Executive Member for Environment and Transport and at officer level.

To take steps towards carbon neutrality, GMPF made a joint commitment with other UK and Nordic pension funds to spend £95.4bn on clean energy and climate investments by 2030.

Council officers and the Executive Member for Environment and Transport regularly engage with the Greater Manchester Combined Authority (GMCA) and Transport for Greater Manchester (TfGM) through attendance at meetings throughout the year. **The Council actively engage with a wide range of other Greater Manchester stakeholders** at notable meetings such as:



- Green City Region Partnership
- Greater Manchester Green City Board
- Greater Manchester Climate Emergency and 5 Year Environmental Plan Liaison
- Decarbonising of the Public Estate
- Directors of Place

Officers use these engagements as an opportunity to share best practice, identify synergies and maximise opportunities for the city.

Action 5.10 COP26 in Glasgow 2021

In the lead up to COP26, Manchester City Council was involved in various projects.

One of the most significant being a **collaboration with Core Cities**UK, the London Councils, Connected Places Catapult, and UK

Cities Climate Investment Commission (UKCCIC). The initiative provided a platform to discuss and understand the scale of investment needed to deliver a zero-carbon ambition across the UK's largest cities, as well as associated barriers and challenges. Outcomes of this work have shown that an estimated £206 billion of investment is needed to deliver low carbon ambitions across the pilot cities. These findings, along with green investment proposals, were presented at COP26 in a detailed UKCCIC report.

Manchester City Council was represented at COP26 by the Executive Member for Environment and Transport, who also attended supporting events such as the **Glasgow Declaration on Food and Climate** and **the Edinburgh Declaration on Biodiversity.**

Both declarations have been signed and officers are exploring how the principles of these declarations can be embedded into the Climate Change Action Plan 2020-25, as well as wider city activity, for example through the partnership with the Manchester Food Board.

FINAL Annual Report 2020-21

A Manchester "Citizens Mandate on Climate Action" developed as part of the Community Assemblies (see action 5.4) was presented in person by a representative from Envirolution with a video summarising the events held and the purpose of the manifesto.

Action 5.10 is now complete and the learnings from COP26 will be reviewed to inform the development of next steps.

Action 5.11 International Networks

Learning from other cities and positioning Manchester as a key player on climate change continues through the Council's involvement in recognised networks and leading European partnership projects.

Manchester is one of 10,434 city signatories to the Covenant of Mayors. The initiative brings together local governments who are voluntarily committed to implementing European Union climate and energy objectives. It draws on worldwide multi-stakeholder networks with technical and methodological support.

The Council is also a long-standing member of **Eurocities**, the leading network of major European cities.

The Council continued to participate in two **European Commission funded URBACT projects**:

- **Zero Carbon Cities** a £688,000 3-year project, leading **six European cities** to adopt science-based targets to support their transition to zero carbon.
 - £330,000 of the budget is allocated to Manchester. This has enabled the commissioning of Anthesis – a consulting group who supported the Council and Manchester Climate Change Agency in carrying out a refresh of the Manchester Climate Change Framework. Funding has also supported the development of Manchester's Implementation Plan, which resulted in a series of community workshops delivered in collaboration with Envirolution.
- **C-Change** a £650,000 project working with five European cities to drive positive climate action through the culture sector.
 - £263,000 of the budget is allocated to Manchester. This has funded consultancy from Julie's Bicycle to support the development of the Zero Carbon Culture Guide, which offers advice to cultural organisations on how to reduce their carbon emissions. (See action 5.3).
 - In Manchester, the project built on capacity for Manchester Arts Sustainability Team (MAST), delivered tailored carbon literacy training to sector and produced a series of climate engaged arts via a series of pilot action programmes
 - The C-Change project completed in April 2021, with a final networking event that was held virtually and saw 120 participants from across all partner cities, sharing their project achievements and learnings.

FINAL Annual Report 2020-21

Action 5.12 Green Skills

Throughout the year, the Work and Skills team has continued **to deliver awareness raising campaigns** within schools to promote green skills, jobs and opportunities to pupils and careers advisers.

A refresh of the Work and Skills Strategy is underway. This will see green skills outlined as a key priority with several key actions outlined in a Green Skills Action Plan. Skills relating to building retrofit has been identified as a primary area of focus in engagement with the Local Green Skills Partnership Group and the Greater Manchester Combined Authority. As part of the strategy refresh, work will be focused on developing a tangible work programme with clear milestones alongside key performance indicators.

Press Coverage 2021-22

| Т | opic | Date | Link | |
|-------------------------------------|---------------------------------|--------|---|--|
| | Fallowfield Loop | Jul-21 | Place North West: Final consultation on future of Fallowfield Loop | Place Response |
| Active Travel | City Centre and Oxford Road | Nov-21 | MEN: New 24/7 hire scheme offering electric bikes launches on Oxford Road Manchester Evening News: Is this the 'proper square' the Northern Quarter has been missing? New plans for pedestrianisation released | See but the clear offering destrict time beautiful as the first time to the control of the contr |
| | E-Cargo Bikes | Jan-22 | Manchester World: New electric cargo bikes launch in Manchester to 'offer alternative to cars' MEN: All the details over Manchester's new e-bike hire scheme | al foreign that the law has been been a solone |
| | Wythenshawe | Feb-22 | MEN: How £1.5m will change Wythenshawe Park's cycle hub development | exist in a fill daily dighterplan had species that yet was a fill daily dighterplan had species that yet was a fill daily and the species that yet a fill daily a |
| Civic Quarter Heat Network | Tower of Lights | Oct-21 | The Manc: Manchester's new Tower of Light has officially been lit up - and this is why Manchester World: What is Manchester's new Tower of Light | The second secon |
| Green and Blue Infrastructure | Our Rives, Our City Strategy | Jul-21 | About Manchester: A new strategy to revitalise Manchester's river valleys launched | ABOUT |
| | Mayfield Park | Sep-21 | MEN: New images show one of Manchester's founding rivers will be brought back to life at Mayfield Park. | NEW MAYFELD PARK MAGES REVIALED |

| | | | ı | T | |
|-----------------------------|--|--|---|--|---|
| | | | Jan-22 | About Manchester, a new green lung for Manchester city centre Manchester World: First look at Manchester's new city centre playpark at Mayfield – with a 60ft see-through slide over the river | |
| Low Carbon Homes | Zer | nchester Net o Carbon v Build icy | Aug-21 | Manchester's Finest: Manchester to adopt Net Zero Carbon for ALL new Manchester buildings? Place North West: Manchester considers net zero new build rule by 2023 | Place Training and the second |
| | New social housing Newton Heath and Blakely | | Jun-21 | MEN: A new estate of affordable homes is being planned for Newton Heath | the control of Amelian America Salan America Standards in the America Salan Salan America Salan |
| | | | Sep-21 | Place North West Manchester tables Newton Heath proposals | |
| Large Scale R Generation | Large Scale Renewable Energy Generation | | Oct-21 | Business Live: Manchester eyes £30m solar farm buy to help fight climate change Insider: Council considers renewable energy options | A 10-91 When the street and the str |
| Sustainable | | Sustainable Events | Oct-21 | Festival Insight: Vision: 2025 Call for Sustainable Return for Events at The Showman's Show | INSIGHTS Property of the house of the following in the following is the following in the following in the following is the following in the following in the following is the following in the following in the following is the following in the following in the following is the following in the following in the following in the following is the following in the fo |
| Culture and Events | | Zero Carbon Culture Guide | Feb-22 | Energy Live News: Mancunians eye a greener encore | Machinisms sys a greener Machinisms sys a greener Control of the control Control of the control of the control Control of the control of the control Control of the control |
| Budget and Investment | | Feb-22 | Environmental Journal: Manchester City Council confirms £200m funding package to help tackle climate change MEN: Council spends £200m on tackling climate change | Grand State Control of the Control o | |

RAG Rating at a Glance:

The tables below show the overall progress of each action within the CCAP 2020-25, along with a deadline and emissions saving target, if applicable. The progress against the target and/or deadline is shown using the RAG rating with Green

Workstream 1: Buildings & Energy

| Action number | RAG rating | Action Summary | Deadline | Annual tCO ₂ Saving Target |
|------------------|---------------|--|------------------------|--|
| Council | | | | |
| 1.1 | | MCC Estates carbon reduction programme | March 2025 | 4,800 |
| 1.2 | | Manchester Build Standard | December 2020 | |
| 1.3 | | Buildings and Energy Strategy | April 2020 | |
| 1.4 | | Large scale renewable energy generation | December 2020 | 7,000 |
| 1.5 | | LED street lighting | December 2020 | 220 |
| 1.6 | | Civic Quarter Heat Network – in operation | 2021 | 1,600 |
| | | Town Hall to connect | 2023/24 | |
| City | | | | |
| 1.7 | | Housing stock condition survey | 2021 | |
| 1.8 | | Northwards Housing | Ongoing | |
| 1.9 | | Commercial and non-domestic buildings | Ongoing | |
| 1.10 | | Local Area Energy Plan for Manchester | April 2020 | |
| 1.11 | | Leasing and disposing of Council buildings | April 2020 and ongoing | |
| 1.12 | | Manchester Local Plan | 2023 | |
| 1.13 | | Partnerships e.g., UKGBC | Ongoing | |

Workstream 2: Travel & Transport

| Action number | RAG rating | Action Summary | Deadline | Annual tCO ₂ Saving Target |
|------------------|---------------|-------------------------------------|------------|--|
| Council | | | | |
| 2.1 | | Electric refuse collection vehicles | March 2021 | 900 |

FINAL Annual Report 2020-21

| 2.2 | Replace operational fleet with EVs | Ongoing | 400 |
|------|--|------------------|-----|
| 2.3 | Travel policy for staff and members | April 2020 | 100 |
| City | | | |
| 2.4 | Cycling and walking networks | Ongoing | |
| 2.5 | Greater Manchester Transport Strategy 2040 | Ongoing | |
| 2.6 | City Centre Transport Strategy | 2020 and ongoing | |
| 2.7 | Aviation emissions and Manchester airport | Ongoing | |
| 2.8 | Sustainable travel incentives | Ongoing | |

Workstream 3: Sustainable Consumption

| Action number | RAG rating | Action Summary | Deadline | Annual tCO ₂ Saving Target |
|------------------|---------------|--|------------------|--|
| Council | | | | |
| 3.1 | | 10% environmental weighting in procurement | April 2020 | |
| 3.2 | | Tyndall Centre findings on consumption emissions | December 2020 | |
| 3.3. | | Eliminate single use plastics in estates and markets | 2024 | |
| City | | | | |
| 3.4 | | Supplier toolkit | December 2020 | |
| 3.5 | | Single use plastics in licensed activities | Ongoing | |
| 3.6 | | Manchester Food Board priorities | Ongoing | |

Workstream 4: Adaptation & Sequestration

| Action number | RAG rating | Action Summary | Deadline | Annual tCO₂ Saving Target |
|------------------|---------------|---|------------------|------------------------------------|
| Council | | | | |
| 4.1 | | Plant 1,000 trees 1,000 hedge trees 4 orchards pa | Ongoing | |
| 4.2 | | West Gorton 'sponge park' | Ongoing | |
| City | | | | · |
| 4.3 | | Tree opportunity mapping assessment | December 2020 | |

FINAL Annual Report 2020-21

| 4.4 | | Funding for beacon trees | March 2021 | |
|-----|--|--------------------------|------------|--|
|-----|--|--------------------------|------------|--|

Workstream 5: Catalysing Change

| Action number | RAG rating | Action Summary | Deadline | Annual CO₂ Saving Target |
|------------------|---------------|---|------------------------------|-----------------------------------|
| Council | | | | |
| 5.1 | | Carbon literacy | 2025 | |
| 5.2 | | 10% environmental weighting in procurement | April 2020 | |
| 5.3 | | Carbon accounting in decision making | Ongoing | |
| City | | | | |
| 5.4 | | Ward Plans | April 2020 | |
| | | Community engagement | Ongoing | |
| 5.5 | | Citywide communications strategy | April 2020 | |
| 5.6 | | Fund Manchester Climate Change Agency | April 2020 | |
| 5.7 | | Support Manchester Climate Change Partnership | December 2020 and ongoing | |
| 5.8 | | Large scale event with schools | June 2020* | |
| 5.9 | | Influence GM stakeholders to decarbonise | Ongoing | |
| 5.10 | | Play a part in COP26 | November 2020 | |
| 5.11 | | International networks and projects | Ongoing | |
| 5.12 | | Green Skills Plan | September 2020** | |
| | | | | 15,020 |

^{*} School event delayed due to Covid19 and taking place in July 2022

Key:

Working to target
Work in progress
Not started / Missed critical milestones
Complete

^{**} Green Skills Plan delayed due to Covid19 and due to be completed in September 2022